# Fall 2014 WAVE TRAINING (A)









## **Fall Certification Reports**



### **Under Construction**



**Reviewing Basics** 



**Good To Know** 



Fall Certification Reports







### **Fall Certification Reports**



**Under Construction** 



Reviewing Basics



**Good To Know** 



Fall Certification Reports



### October 1 Consolidated Report



- Populating your Accreditation Report Grade Grid
- Populating your Gifted Talented Grade Grid
- Eliminating LEP/Immigrant Survey entirely





Race Ethnicity Columns are in a different order from previous applications.

Non Hispanics should be counted in one race tabulation category	N	on His	panics	should	be coun	ited in or	ne race t	abulation	category
---	---	--------	--------	--------	---------	------------	-----------	-----------	----------

			-		13911.1.112	pariles a	mould b	e counte	SI III OILE	lace lac	vuidauti.	category			100
GRADE	Нівр	anic	India	risan an or n Native	Als	lan		African disan	Hawa	llive ilan or Pacific nder	YV	inte	Race	or More es (Non sanis)	
	IA	F			101		М	F	W)	F	2.0	F	M	F	TOTAL
Pre K 3 (1/2 day)	0	0	0	0	0	0	0	0	0	0	0	0	0	0	0
Pre K 3 (full day)	0	0	0	0	0	0	0	0	0	0	0	0	0	0	0
Pre-Kindergarten (1/2 day)	0	0	0	0	0	0	0	0	0	0	0	0	0	0	0
Pre-Kindergarten (full day)	15	17	0	0	6	0	0	10	0	0	0	0	0	0	60
Kindergarten (1/2 day)	0	0	0	0	0	0	6	0	0	0	0	6	0	0	0
Kindergarten (full day)	18	22	1	3	1	0	27	14	0	0	4	8	0	1	0
1	21	22	2	1	0	0	0	21	0	1	1	2	2	0	105
2	15	17	0	2	1	0	0	15	0	0	8	8	0	0	87
3	15	17	0	0	1	0	24	0	0	1	3	5	2	0	85
4	17	17	0	1	0	1	22	0	0	0	2	8	0	0	85
5	12	14	0	1	1	0	0	13	0	0	7	9	0	1	73
6	16	10	0	0	0	0	0	18	1	0	3	1	2	0	85
Out-of-Home Students+	0	0	0	0	0	0	0	0	0	0	0	0	0	0	0
GRANID TOTAL	117	87	8	8	5	105	171	24	1	2	28	47	6	4	236
Bilingual Total by Ethnicity++	110	117	0	0	5	1	0	0	1	0	1	1	0	0	105



Race Calculation

Hispanic Latino = Yes or No

Race = One or more of five races

If Hispanic Latino = Yes, then Hispanic Latino

If Hispanic Latino = No, and only one race, then that race

If Hispanic Latino = No, and two or more races, then two or more



#### United States Education Department Mandated Ethnicity and Race (E&R) Tabulation Categories

Race Ethnicity Columns are in a different order from previous applications.

		R	ace Ethi	nicity Co	lumns a	re in a d	ifferent (	order fro	m previ	ous app	lications	5.			
					Non His	panics s	should b	e counte	d in one	race tab	ulation	category			
GRADE	Ніві	panic	Indi	erican ian or in Native		alam		African Pisan	Hawa	ilive alan or Pacific inder	YV		Rage	or More is (Non paints)	
	IM	F	JMI	F	M	F	W	F	W)	F	W	F	M	F	TOTAL
Pre K 3 (1/2 day)	0	0	0	0	0	0	0	0	0	0	0	0	0	0	0
Pre K.3 (full day)				0	0	0	0	0	0	0	0	0	0	0	0
Pre-Kindergarten (1/2 day)		U.	0	0	0	0	0	0	0	0	0	0	0	0	0
Pre-Kindergarten (full day)	15	17	0	0	6	0	0	10	0	0	0	0	0	0	60
Kindergarten (1/2 day)	0	0	0	0	0	0	6	0	0	0	0	6	0	0	0
Kindergarten (full day)	18	22	1	3	1	0	27	14	0	0	4	8	0	1	0
1	21	22	2	1	0	0	0	21	0	1	1	2	2	0	105
2	15	17	0	2	1	0	0	15	0	0	8	8	0	0	87
3	15	17	0	0	1	0	24	0	0	1	3	5	2	0	85
4	17	17.	0	1	0	1	22	0	0	0	2	8	0	0	85
5	12	14	0	1	1	0	0	13	0	0	7	9	0	1	73
6	16	10	0	0	0	0	0	18	1	0	3	1	2	0	85
Out-of-Home Students+	0	0	0	0	0	0	0	0	0	0	0	0	0	0	0
GRANID TOTAL	117	87	8	8	5	105	171	24	1	2	28	47	6	4	236
Bilingual Total by Ethnicity++	110	117	0	0	5	1	0	0	1	0	1	1	0	0.	105



PK3 ½ Day PK3 Full Day PK ½ Day PK Full Day KG ½ Day KG Full Day

Grade = PK, KG FTPT Status = Full Time (Full Day) or Part Time (Half Day) Birth Date = 3 year old (PK3) or 4/5 year old (PK)



#### United States Education Department Mandated Ethnicity and Race (E&R) Tabulation Categories

Race Ethnicity Columns are in a different order from previous applications.

		K	ace Emi	nicity Co	iumns a	re in a d	merent	order iro	om previ	ous app	ncations	5.			
					Non His	spanics s	should b	e counte	ad in one	race tat	pulation	category			
GRADE	His	spanic	Indi	erican ian or an Native		alam		African erican	Hawa	ative alam or Pacific inder	y)	mie	Rage	or More es (Non psinis)	
	M	F	IM	F	101	F	W	F	101	F	1/1	F	M	F	TOTAL
Pre K 3 (1/2 day)	0	0	0	0	0	0	0	0	0	0	0	0	0	0	0
Pre K 3 (full day)	0	0	0	0	0	0	0	0	0	0	0	0	0	0	0
Pre-Kindergarten (1/2 day)	0	0	0	0	0	0	0	0	0	0	0	0	0	0	0
Pre-Kindergarten (full day)	15	17	0	0	6	0	0	10	0	0	0	0	0	0	60
Kindergarten (1/2 day)	0	0	0	0	0	0	6	0	0	0	0	6	0	0	0
Kindergarten (full day)	18	22	1	3	1	0	27	14	0	0	4	8	0	1	0
1	21	22	2	1	0	0	0	21	0	1	1	2	2	0	105
2	15	17	0	2	1	0	0	15	0	0	8	8	0	0	87
3	15	17	0	0	1	0	24	0	0	1	3	5	2	0	85
4	17	17	0	1	0	1	22	0	0	0	2	8	0	0	85
5	12	14	0	1	1	0	0	13	0	0	7	9	0	1	73
6	16	10		0	0	0	0	18	1	0	3	1	2	0	85
Out-of-Home Students+				0	0	0	0	0	0	0	0	0	0	0	0
GRANID TOTAL	117	87	8	8	5	105	171	24	1	2	28	47	6	4	236
Bilingual Total by Ethnicity++	110	117	0	0	5	1	0	0	1	0	1	1	0	0	105



Basis of Admission (EntryType\_OtherCode)

"OHP"



#### United States Education Department Mandated Ethnicity and Race (E&R) Tabulation Categories

Race Ethnicity Columns are in a different order from previous applications.

					Non His	panics s	hould b	e counte	d in one	race tab	ulation	category			
GRADE	His	panic	India	erican an or n Native	Als	Aem		African risan	Hawa	tive dan or Pacific nder	VII	nte	Race	or More 6 (Non Jamis)	
	M	F	M	F	IM	F		F		F			М	F	TOTAL
Pre K 3 (1/2 day)	0	0	0	0	0	0	0	0	0	0	0	0	0	0	0
Pre K 3 (full day)	0	0	0	0	0	0	0	0	0	0	0	0	0	0	0
Pre-Kindergarten (1/2 day)	0	0	0	0	0	0	0	0	0	0	0	0	0	0	0
Pre-Kindergarten (full day)	15	17	0	0	6	0	0	10	0	0	0	0	0	0	60
Kindergarten (1/2 day)	0	0	0	0	0	0	6	0	0	0	0	6	0	0	0
Kindergarten (full day)	18	22	1	3	1	0	27	14	0	0	4	8	0	1	0
1	21	22	2	1	0	0	0	21	0	1	1	2	2	0	105
2	15	17	0	2	1	0	0	15	0	0	8	8	0	0	87
3	15	17	0	0	1	0	24	0	0	1	3	5	2	0	85
4	17	17	0	1	0	1	22	0	0	0	2	8	0	0	85
5	12	14	0	1	1	0	0	13	0	0	7	9	0	1	73
6	16	10	0	0	0	0	0	18	1	0	3	1	2	0	85
Out-of-Home Students+	0	0	0	0	0	0	0	0	0	0	0	0	0	0	0
GRANID TOTAL	117	17	8	8	5	105	171	24	1	2	28	47	6	4	236
Bilingual Total by Ethnicity++	17			0	5	1	0	0	1	0	1	1	0	0	105

### **Determining Bilingual**



EnglishProficiency\_Code EnglishProficiency\_OtherCode

If EnglishProficiency\_Code = 1634 (Fluent English Speaker)

OR

If EnglishProficiency\_Code = 2349 (Limited English Proficient/English Language Learner)

OR

IF EnglishProficiency\_Code = 1636 (Redesignated as fluent English proficient) AND EnglishProficiency\_OtherCode = 1, 2 or 5

- 1 = 1<sup>st</sup> year proficient and Bilingual
- 2 = 2<sup>nd</sup> year proficient and Bilingual
- 5 = 3 or more years proficient and Bilingual





Virtual/Internet Students Full Time on Campus#	٠/١	0	0	0	0	0	0	0	0	0	0	0	0	0	0
Virtual/Internet Students Full Time off Campus#	0	0	0	0	0	0	0	0	0	0	0	0	0	0	0
2011-12 Graduates Total by ethnic group	0	0	0	0	0	0	0	0	0	0	0	0	0	0	0
Number graduated in standard four years	0	0	0	0	0	0	:0	0	0	0	0	0	0	0	0
Number of graduates on IEP*	0	0	0	0	0	0	0	0	0	0	0	0	0	0	0
Number of graduates identified as ELL**	0	0	0	0	0	0	0	0	0	0	0	0	0	0	0
Number of graduates that were eligible for free and reduced-price lunch		0	0	0	0	0	0	0	0	0	0	0	0	0	0





Virtual/Internet Students Full Time Cam	0	0	0	0	0	0	0	0	0	0	0	0	0	0	0
Virtua Star Tim Camp	0	0	0	0	0	0	0	0	0	0	0	0	0	0	0
2011-12 Graduates Total by ethnic group	0	0	0	0	0	0	0	0	0	0	0	0	0	0	0
Number graduated in standard four years	0	0	0	0	0	0	:0	0	0	0	0	0	0	0	0
Number of graduates on IEP*	0	0	0	0	0	0	0	0	0	0	0	0	0	0	0
Number of graduates identified as ELL***	0	0	0	0	0	0	0	0	0	0	0	0	0	0	0
Number of graduates that were eligible for free and reduced- price lunch	0	0	0	0	0	0	0	0	0	0	0	0	0	0	0





2011-12															
Graduates Total by ethnic	0	0	0	0	0	0	0	0	0	0	0	0	0	0	0
group															

Graduates Total by ethnic group

Comprehensive Exit Report

- Where Report Category = Graduated (01)
- Race/ethnicity pulled from Comprehensive Exit





	Number															
	graduated in standard four	0	0	0	0	0	0	:0	0	0	0	0	0	0	0	0
Ш	years															

Number graduated in standard four years

### Comprehensive Exit Report

- Where Report Category = Graduated (01)
- AND CohortClassOf = 2014 or greater (2015, 2016, etc.)
- Race/ethnicity





Number of graduates on IEP**	0	0	0	0	0	0	0	0	0	0	0	0	0	0	0
Number of graduates identified as ELL**	0	0	0	0	0	0	0	0	0	0	0	0	0	0	0
Number of graduates that were eligible for free and reduced-price lunch	0	0	0	0	0	0	0	0	0	0	0	0	0	0	0

Graduates on IEP, ELL, FreeReduced Eligible

### Comprehensive Exit Report

- Where Report Category = Graduated (01)
- Race/ethnicity
- FY2014 October 1 Consolidated and FY2014 SMART Report
  - IEP = Yes
  - ELL = Yes
  - Free Reduced = (Free, Reduced, Provision1, Provision2, Provision3)



# Gifted Talented Pre-Population





Application Status: INCOMPLETE Current Page Status: INCOMPLETE

[Main] [Contact] [StudentCount] [Exceptions] [Identification] [Programs] [Budget] [Personnel] [Plan]

Page 2

#### STUDENT COUNT

#### Previous Next

In years past, the data below was supplied in aggregated numbers by the school district keying the information in directly onto this screen. This year, the data will be pre-populated directly from your local student information system. The numbers will not appear until after your District Superintendent has certified the Wave October 1 Consolidated Report. The Wave October 1 Consolidated Report opens October 1st and is due by October 15th. You may or may not have access to the Wave October 1 Consolidated Report. Access to that report is granted by your District Superintendent or District Single Sign On Log On Administrator. You will not be able to certify your Gifted Talented Report until the Wave October 1 Consolidated Report has been marked as Certified by your District Superintendent. If you have any questions about the Wave October 1 Consolidated Report, please contact the SDE Service Desk at (405) 521-3301.

	1. Number		ents serv	ed scorin	g in the	top 3% (	(total/co	mposite/	or full sca	ale score)	on a nat	tionally st	andardize	ed test o	f intellect	tual
	2. Numb	er of stud	ents serv	ed and ic	dentified	by multic	riteria: 0									
	3. TOTA	L NUMBER	R OF STUI	DENTS S	ERVED:	0										
				Us	S ED Ma	ndated	Ethnicit	v and R	ace (E&F	R) Tabul	ation Ca	rtegorie:	s			
	US ED Mandated Ethnicity and Race (E&R) Tabulation Categories  Ethnicity and Race columns are in a different order from previous applications.  Only non-Hispanics should be counted in race tabulation categories below.															
		I	A	E	3	(	C		D	[			F	(	G	Н
4		Ethr	licity	Re	ace tabu	lations	of non-l	Hispanic	studen	ts repor	ting onl	iy one ra	ice			
	Ethnicity Race tabulations of non-Hispanic students reporting only one race  American Indian or Alaskan Native Asian African American American American Islander  Ethnicity Race tabulations of non-Hispanic students reporting only one race  Native Hawaiian or Other Pacific Islander															
		M	F	M	F	M	F	M	F	M	F	M		М	F	TOTAL
	Grade PreK	0	0	0	0	0	0	0	0	0	0	0	0	0	0	0

### Gifted Talented Pre-population

- Gifted Talented = Yes or No
- Gifted Talented Identified = MULTI, THREE, or DNMCR
- Hispanic Latino = Yes or No
- Race one or more received
- Gender = M or F
- Grade (e.g. PK, KG, 01, 02, 03, etc.)



### Gifted Talented Pre-population



- Gifted Talented = Yes or No
- Gifted Talented Identified = MULTI, THREE, or DNMCR
- Hispanic Latino = Yes or No
- Race one or more received
- Gender = M or F
- Grade (e.g. PK, KG, 01, 02, 03, etc.)

If Gifted Talented = Yes **AND** Gifted Talented identified is supplied properly

Race Determination



Application Status: INCOMPLETE Current Page Status: INCOMPLETE

[Main] [Contact] [StudentCount] [Exceptions] [Identification] [Programs] [Budget] [Personnel] [Plan]

Page 2

#### STUDENT COUNT

#### Previous Next

In years past, the data below was supplied in aggregated numbers by the school district keying the information in directly onto this screen. This year, the data will be pre-populated directly from your local student information system. The numbers will not appear until after your District Superintendent has certified the Wave October 1 Consolidated Report. The Wave October 1 Consolidated Report opens October 1st and is due by October 15th. You may or may not have access to the Wave October 1 Consolidated Report. Access to that report is granted by your District Superintendent or District Single Sign On Log On Administrator. You will not be able to certify your Gifted Talented Report until the Wave October 1 Consolidated Report has been marked as Certified by your District Superintendent. If you have any questions about the Wave October 1 Consolidated Report, please contact the SDE Service Desk at (405) 521-3301.

1. Number	er of stud	ents serv	ed scorin	g in the	top 3% (	(total/co	mposite/	or full sca	le score)	on a nat	tionally st	andardize	ed test o	f intellect	tual
2. Numbe	er of stud	ents serv	ed and id			eria: 0				]					
3. TOTA	L NUMBER	R OF STU	DENTS S	ERVEV:											
US ED Mandated Ethnicity and Race (E&R) Tabulation Categories															
Ethnicity and Race columns are in a different order from previous applications.															
				Only n	on-Hisp	anics sh	ould be	counte	d in race	e tabulat	tion cat	egories	below.		
	1	A	1	3	(	C	[	)	ŀ	E		F		G	Н
	Ethr	licity	R	ace tabu	dations	of non-l	Hispanic	studen	ts repor	ting onl	iy one ra	108			
GRADE	Hispanio	:/Latino	India	rican an or a Native	As	iam	Blac Afri Ame	icam	Hawai Other	tive iian or Pacific nder	Wi	iite	Races	r More (Non anic)	
	M	F	M	F	M	F	M	F	M	F	M		М	F	TOTAL
Grade PreK	0	0	0	0	0	0	0	0	0	0	0	0	0	0	0

### Gifted Talented Pre-population



Total number of students served scoring in the top 3% (total/composite/or full scale score) on a nationally standardized test of intellectual ability

Gifted Talented = Yes

#### **AND**

Gifted Talented Identified = THREE



Application Status: INCOMPLETE Current Page Status: INCOMPLETE

[Main] [Contact] [StudentCount] [Exceptions] [Identification] [Programs] [Budget] [Personnel] [Plan]

Page 2

#### STUDENT COUNT

#### Previous Next

In years past, the data below was supplied in aggregated numbers by the school district keying the information in directly onto this screen. This year, the data will be pre-populated directly from your local student information system. The numbers will not appear until after your District Superintendent has certified the Wave October 1 Consolidated Report. The Wave October 1 Consolidated Report opens October 1st and is due by October 15th. You may or may not have access to the Wave October 1 Consolidated Report. Access to that report is granted by your District Superintendent or District Single Sign On Log On Administrator. You will not be able to certify your Gifted Talented Report until the Wave October 1 Consolidated Report has been marked as Certified by your District Superintendent. If you have any questions about the Wave October 1 Consolidated Report, please contact the SDE Service Desk at (405) 521-3301.

1. Number	1. Number of students served scoring in the top 3% (total/composite/or full scale score) on a nationally standardized test of intellectual ability:														
2. Numbe	2. Number of students served and identified by multicriteria: 0														
3. TOTAL NUMBER OF STUDENTS SERVED: 0															
US ED Mandated Ethnicity and Race (E&R) Tabulation Categories															
			Ethn	icity and	Race col	umns are	e in a diffe	erent ord	der from p	previous	applicatio	ns.			
				Only n	on-Hisp	anics sh	ould be	counte	d in race	e tabula	tion cat	egories	below.		
	1	A	1	3	(	C		D	1	E		F		G	Н
	Ethr	licity	R	ace tabi	ılations	of non-	Hispanic	studen	ts repor	ting onl	iy one ra	108			
GRADE Hispanic/Latino American Alaskan llative Alaskan llative Alaskan llative American American American Islander										Races	r More s (Non anic)				
	M	F	M	F	M	F	M	F	M	F	M		М	F	TOTAL
Grade PreK	0	0	0	0	0	0	0	0	0	0	0	0	0	0	0

### Gifted Talented Pre-population



Number of students served and identified by multi-criteria.

Gifted Talented = Yes

**AND** 

Gifted Talented Identified = MULTI



Application Status: INCOMPLETE Current Page Status: INCOMPLETE

[Main] [Contact] [StudentCount] [Exceptions] [Identification] [Programs] [Budget] [Personnel] [Plan]


Page 2

#### STUDENT COUNT

#### Previous Next

In years past, the data below was supplied in aggregated numbers by the school district keying the information in directly onto this screen. This year, the data will be pre-populated directly from your local student information system. The numbers will not appear until after your District Superintendent has certified the Wave October 1 Consolidated Report. The Wave October 1 Consolidated Report opens October 1st and is due by October 15th. You may or may not have access to the Wave October 1 Consolidated Report. Access to that report is granted by your District Superintendent or District Single Sign On Log On Administrator. You will not be able to certify your Gifted Talented Report until the Wave October 1 Consolidated Report has been marked as Certified by your District Superintendent. If you have any questions about the Wave October 1 Consolidated Report, please contact the SDE Service Desk at (405) 521-3301.

	Number of students served scoring in the top 3% (total/composite/or full scale score) on a nationally standardized test of intellectual ability:											tual			
2. Number of students served and identified by multicriteria: 0															
3. TOTAL NUMBER OF STUDENTS SERVED: 0															
US ED Mandated Ethnicity and Race (E&) Categories  Ethnicity and Page columns are in a different order from proving applications															
Ethnicity and Race columns are in a different order from previous applications.  Only non-Hispanics should be counted in race tabulation categories below.															
	1	Ā	1	3		C		)		E		F	G		Н
	Ethn	licity	R	Race tabulations of non-Hispanic students reporting only one race											
GRADE Hispanic/Latino American Indian or Asian Alaskan Native						Afri	k or ican rican	Hawai Other	tive iian or Pacific nder	in or actific White		Two or More Races (Non Hispanic)			
	M	F	M	F	M	F	M	F	M	F	M		М	F	TOTAL
Grade PreK	0	0	0	0	0	0	0	0	0	0	0	0	0	0	0



Save

Previous Next

For assistance call the Office of Gifted and Talented Education @ (405) 521-4287



### Gifted Talented Pre-population



Number of identified but not served gifted/talented students. (This number not included in any other reported data)

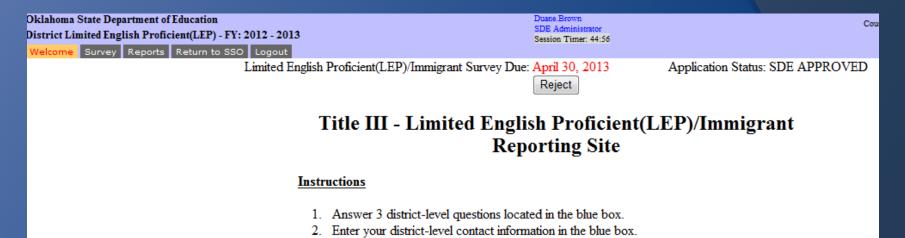
Gifted Talented = No

**AND** 

Gifted Talented Identified = MULTI or THREE







(This page must be certified by the District Superintendent)

Save all district-level information entered in the blue box on the Welcome Page.
 Click on "Survey" Tab, which is located in the top-left portion of the screen.





### Limited English Proficient(LEP)/Immigrant Home Page

#### Instructions

- Select a school site from the drop down menu in the upper right-hand corner.
- 2. Complete and save each page of the LEP Survey.
- 3. Certify LEP Survey.
- 4. Repeat process for each school site.



Does this site serve Immigrant stud	ents?
⊚ Yes ⊙ No	
Does this site serve LEP students?	
	Save





### Limited English Proficient(LEP)/Immigrant Home Page

#### Instructions

- Select a school site from the drop down menu in the upper right-hand corner.
- Complete and save each page of the LEP Survey.
- Certify LEP Survey.
- 4. Repeat process for each school site.

Does this site serve Immigrant students?							
⊚ Yes ○ No							
Does this site serve LEP students?							
⊚ Yes ○ No							
Save							

If Count of Immigrant = Yes > 0
If Count of ELL = Yes > 0





#### Instructions

 Report the number of students enrolled on October 1, 2012 that meet the federal definition of Immigrant (below). If unable to collect data for October 1, use the closest day possible.

Enter the total number of Immigrants at this site. 59

Enter the total number of Immigrants at this site that are also LEP. 49

Save

Total Count of Immigrant = Yes

Total Count of Immigrant = Yes AND ELL = Yes



US ED Mandated Ethnicity and Race (E&R) Tabulation Categories															
Ethnicity and Race columns are in a different order from previous applications.															
Only non-Hispanics should be counted in race tabulation categories below.															
A			B C D E F						G		Н				
	Ethnicity				Race tabulations of non-Hispanic students reporting only one race										
Hispanic / Latino		American Indian or Alaskan Native Asian			Black or African American		Native Hawaiian or Other Pacific Islander		White		Two or More Races (Non Hispanic)				
GRADE	M	F	M	F	M	F	M	F	M	F	M	F	M	F	TOTAL
06	0	0	0	0	0	0	0	0	0	0	.0	0	0	0	
07	0	0	0	0	.0	0	0	0	0	0	.0	0	0	0	
08	0	0	0	0	.0	0	0	0	0	0	0	0	0	0	
GRAND TOTAL	0	0	0	0	0	0	0	0	0	0	0	0	0	0	0



#### Instructions

- Use the dropdown box to select the language spoken by the LEP student(s).
- 2. In the "Total Students" box, type in the number of students at the school site who speak the language (total Students = all students in all grades who speak that language at your school site).
- 3. Click "Add."
- 4. Repeat this process for each language group at your school site.
- 5. When all languages are entered the total must match the total LEP students entered on the LEP enrollment tab.

Language	Afar	▼ Total Students:	Ad
	Language	Total Number of Students	
	CHINESE	1	<u>Edit</u>
	FRENCH	1	<u>Edit</u>
	GA	1	Edit
	LAOTIAN	1	Edit
	UNDETERMINED	1	Edit
	SPANISH	1	Edit
	THAI	1	Edit
	VIETNAMESE	1	<u>Edit</u>

Total Students Entered: 8





- Language Code has been added to October 1 Consolidated
- Make sure the ELL and Immigrant Indicators are correct
- Reporting Tools will be available showing counts of what is reported.
- LEP/Immigrant Survey link on SSO will direct you to a message that it is completed on the October 1 Consolidated Report.



# OKLAHOMA State Department of Education









Oklahoma Statewide Student Information System Janet Barresi, State Superintendent

Janet Darrest, State Superint	endent					
	Home	District	Reporting	Wave	Help Desk	
You are here: Home			Direct Certific	cation	4	
			DTool Report	ts	4	
		_	Early Warnin	ig Indicator		
Select the Reporting tab		5	FQSR/ASR		00112	on
			Initial Enrolln	ment Prior P	articipation4	
and select State			MyDATAhere		detailed : 4tr	rict mi
Reporting Certification			Precode		4	
			State Report	ting Certific	ation 🔰	
Districts: Select a District:			Student Tran	nsfer Syster	n ₄	
Districts:			Surfing Repo	orts	4	
Vendors Select a Vendor!			▼			

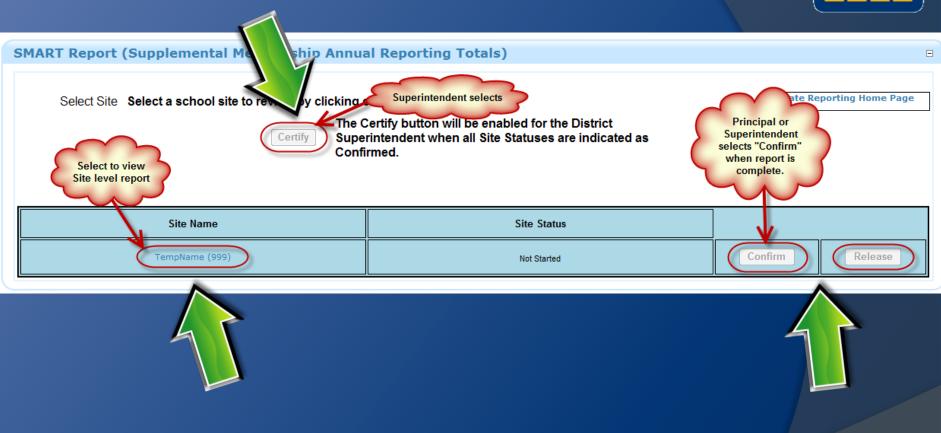




Report Link	Status	Report Opens	Due Date	Contingent Report(s)	Report Note	Program Area / Phone#
Historical Adjusted Graduation Cohort	Certified	4/20/13 0:00	7/6/13 23:59	None	New Report / Read Me	Accountability and Assessments (405) 521-3301
A-F Advanced Coursework	Certified	5/29/13 0:00	7/17/13 23:59	None	New Report / Read Me	Accountability and Assessments(405) 521-3301
SMART Report (Supplemental Membership Annual Reporting Totals)	Certified	5/29/13 0:00	7/17/13 23:59	None	New Report / Read Me	Accountability and Assessments(405) 521-3301
Assessment Post-Code: Correction Window for Grades 3 - 8	Certified	6/10/13 0:00	7/17/13 23:59	None	New Report / Read Me	Accountability and Assessments(405) 521-3301
Assessment Post-Code: Correction Window for End-of-Instruction	Certified	6/10/13 0:00	7/17/13 23:59	None	New Report / Read Me	Accountability and Assessments(405) 521-3301
October 1 Consolidated Report		7/2/13 0:00	7/15/12 23:59	None	<u>Updated / View Updates</u>	Program Area(405) 555-5555











1 Not Started

2 In Process

3 Confirmed

4 Certified

No user has logged in to look at the report.

At least one person had logged in to look at the report.

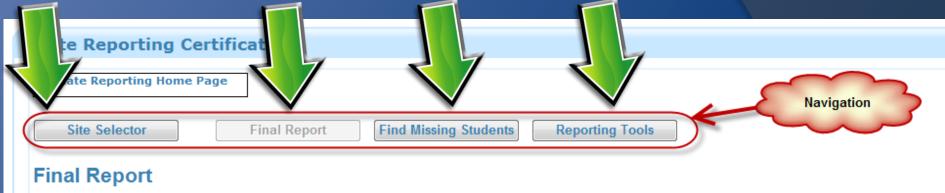
The Principal has confirmed the report.

The Superintendent has Certified the report.

\*\*All sites must be confirmed before the Superintendent can Certify.







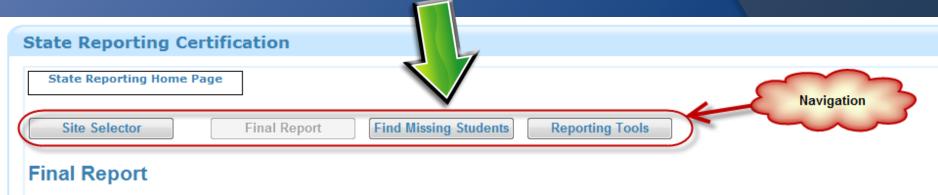




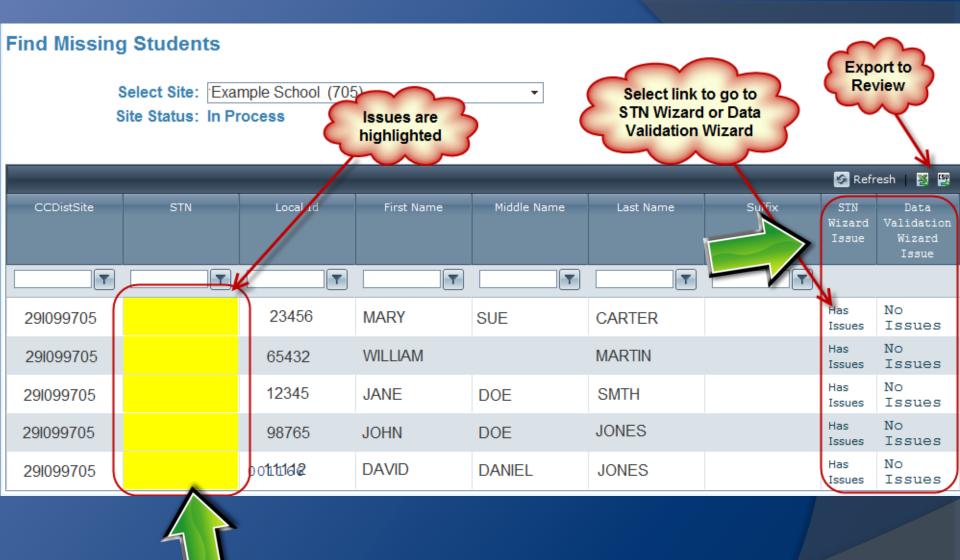
:	State Reporti	ng Certification	on							
	State Reporting	Home Page								
	Site Selector	Fina	I Report Fir	nd Missing Students	Reporting To	ools				
	Final Report									
				999 - Example Sch	ool	•	Confirm Release			
			Site Status:	Not Started						
	School ID	STN	Local ID	First Name	Middle Name	Last Name	Birth Date	Gender	Grade	His
	T	<b>T</b>	T	T	T	<b>T</b>		Y	<b>T</b>	
	291099999	1001123456	123456	Jane	Doe	Jones	10/10/2009	F	PK	No
	291099999	1001654321	654321	Mary	Smith	Carter	10/11/2007	F	01	Yes















Gender	Grade	Hispanic Latino	American Indian	Asian	Black	Pacific Islander	White	ELL	IEP	Gifted/Talented	Free/Reduced	Economic Disadvantage
<b>T</b>	<b>T</b>	<b>T</b>			<b>T</b>	<b>T</b>	<b>T</b>	Y	T			
М	KG	No	No	No	No	No	Yes	No	No	No	None	
М	PK	No	No	No	No	No	Yes	No	Yes	No	None	
M	PK	No	No	No	No	No	Yes		No	No	None	
F	01	No	No	No	No	No	Yes	No	No	No	None	
F	PK	No	No	No	No	No	Yes	No	No	No	None	
М	KG	Yes	No	No	No	No	Yes	No	No	No	None	
F	01	No	No	No	No	No	Yes		No	No	None	
	01	No	Yes	No	No	No	No	No	No	No	None	
M	KG	No	Yes	No	No	No	No	No	No	No	None	
M	KG	No	No	No	No	No	Yes	No	No	No	None	
F	PK	Yes	No	No	No	No	Yes	Yes	No	No	None	
М	01	No	No	No	No	No	Yes	No	No	No	None	
М	01	No	No	No	No	No	Yes	No	No	No	None	
М	01	No	No	No	No	No	Yes	No	No	No	None	
F	PK	No	No	No	No	No	Yes	No	No	No	None	
M	KG	Yes	No	No	No	No	Yes	No	No	No	None	
F	PK	No	No	No	No	No	Yes	No	Yes	No	None	
F	01	No	No	No	No	No	Yes		No	No	Free	Yes
F	PK	No	No	No	No	No	Yes	No	No	No	Free	Yes
F	PK	No	No	No	No	No	Yes	No	Yes	No	None	

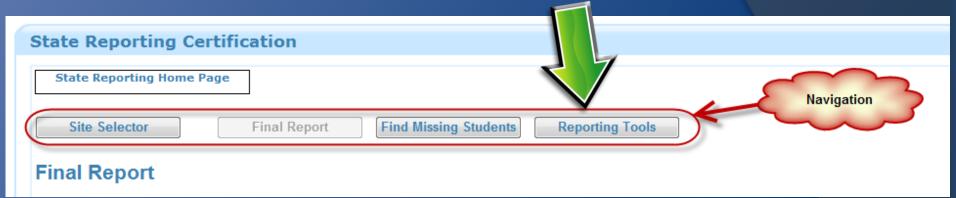




Free/Reduced	Economic Disadvantage	Immigrant	Section 504	Basis Of Admission	ELL 1st Year Proficient	ELL 2nd Year Proficient
	T			<b>T</b>		
None	No	No	No	COOP	No	No
None	No	No	No	COOP	No	No
None	No	No	No	COOP	No	No

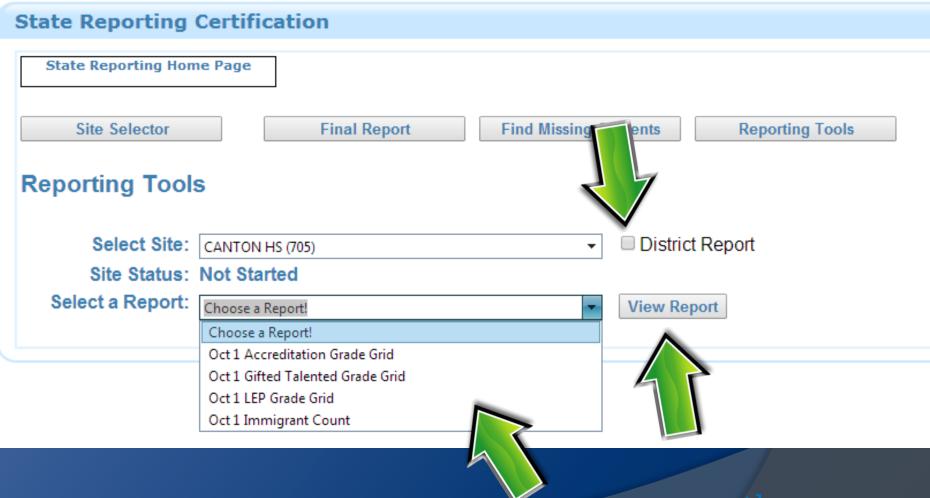












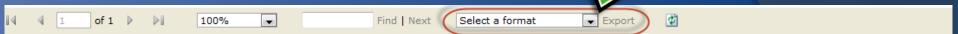


#### Reporting Tools reports:

- October 1 Accreditation Grade Grid
- October 1 Gifted Talented Grade Grid
- October 1 LEP Grade Grid
- October 1 Immigrant Count
- October 1 Consolidated Spec Ed Child Count







#### Wave StateCertification Final Report Historical Adjusted Graduation Cohort

**District Name** 

**County / District** 

**TempName** 

291099

School ID	School Name	Local Id	STN	Last Name	First Name	Middle Name	Birth Date	Hispanic Latino	American Indian	Asian	Black	Pacific Islander	White	Gender	Migrant	ı
291099999	TempName	123456	1001666999	Brown	Duane	J	Jul 9 1993	No	No	No	No	No	Yes	М	No	
291099999	TempName	123	1001666998	Fonda	Jane	Sue	Apr 4 1995	No	No	No	Yes	No	No	F	No	



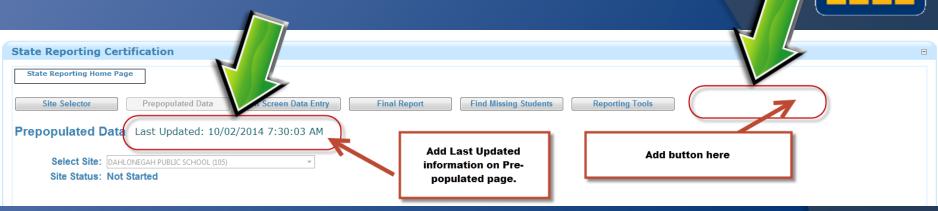


#### **New Features:**

- Update your data (every 2 hours)
- Confirm/Certify with total counts displayed





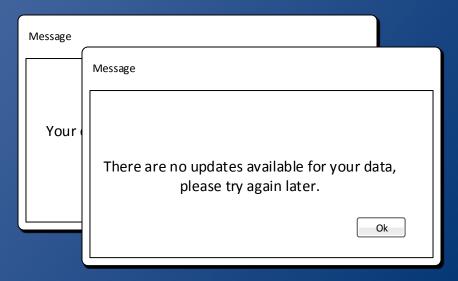


Your data has been updated in the last two hours, please try again later.





State Reporting Certification	⊟
State Reporting Home Page	
Site Selector Prepopulated Data On Screen Data Entry Final Report Find Missing Students Reporting Tools  Prepopulated Data Last Updated: 10/02/2014 7:30:03 AM	
Select Site: DAHLONEGAH PUBLIC SCHOOL (105) Site Status: Not Started  Add Last Updated information on Prepopulated page.  Add button here	







State Reporting Certification	Θ
State Reporting Home Page	
Site Selector Prepopulated Data On Screen Data Entry Final Report Find Missing Students Reporting Tools	
Prepopulated Data Last Updated: 10/02/2014 7:30:03 AM	
Select Site: DAHLONEGAH PUBLIC SCHOOL (105)  Add Last Updated information on Prescite Status: Not Started  Add button here	
Site Status: Not Started populated page.	

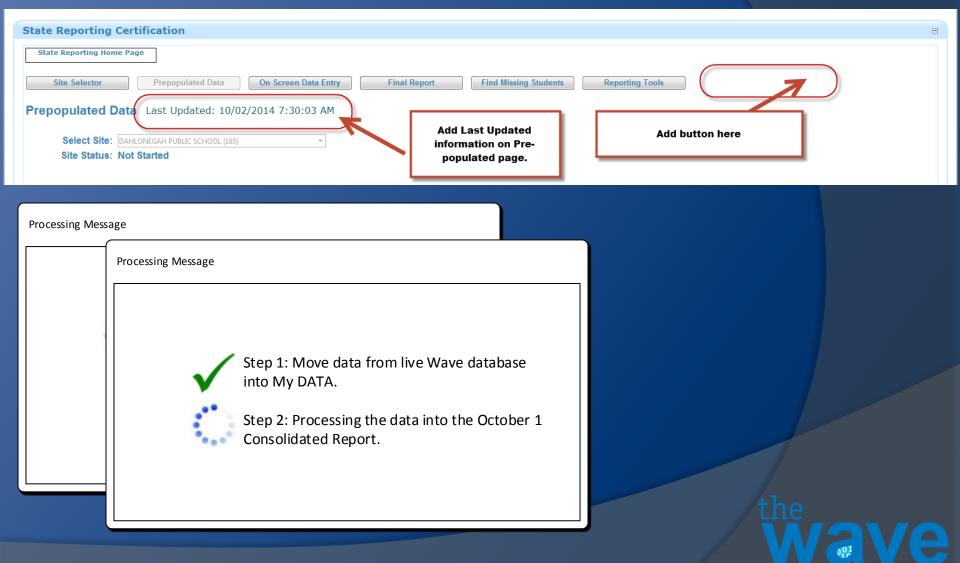






State Reporting Certification  State Reporting Home Page  Site Selector Prepopulated Data On Screen Data Entry Final Report Final Report Final Report Final Report On Screen Data Entry Final Report Final Final Report Final Report Final Report Final Report Final Report Final Report Final	n on Pre-
Step 1: Move data from live Wave database into My DATA.  Step 2: Processing the data into the October 1 Consolidated Report.	like to mber urs)?







	Prepopulated Data  On Screen Data  Last Updated: 10/02/2014 7:30:  AHLONEGAH PUBLIC SCHOOL (105)		Reporting Tools  Add button here
Processing Message	rocessing Message  Messa Ste into	Your data has been processed!	the



Confirmation Message You are about to Confirm this report. Confirming will lock this data in place for the District Superintendent to review and Certify. Here are the totals you are Confirming for site [CoDistSite] - [SiteName]. ## October 1 Total Enrollment ## Gifted/Talented Count (to be included on the GT Report) ## LEP Count (for the LEP/Immigrant Survey) ## Immigrant Count (for the LEP/Immigrant Survey) ## Bilingual Count ## Free Reduced Count ## IEP Count ## Migrant Count This information is used to fill in multiple State and Federal Reports. Please be certain these counts are accurate. Cancel Ok

Email will be generated and sent to the superintendent when certified.





# Questions



# Due Dates

Report	Open	Due Date
Fourth Quarter Dropout Report	Currently Open	October 6, 2014
Comprehensive Exit Report	TBD (Middle Sept)	October 15, 2014
October 1 Consolidated Report	TBD (Middle Sept)	October 15, 2014
Accreditation Report	TBD	October 15, 2014
Gifted Talented	TBD	October 15, 2014
First Quarter Statistical Report	Opens in October	Two weeks after first quarter ends.
Historical Adjusted Graduation Cohort	Early November (Maybe the 3 <sup>rd</sup> )	December 19, 2014
Grades 3 – 8 Precode	TBD (usually November)	Usually Jan/Feb
EOI Spring Precode	TBD (goal November)	Targeting Jan/Feb







# Fall Certification Reports



## **Under Construction**



**Reviewing Basics** 



Good To Know



Fall Certification Reports



#### **Under Construction - Improvements**



- MyDATA Complete Assessment Record
- The Forecast
- FQSR/ASR
- The LIST
- OKED Powered by EdFi
- EOI Precode



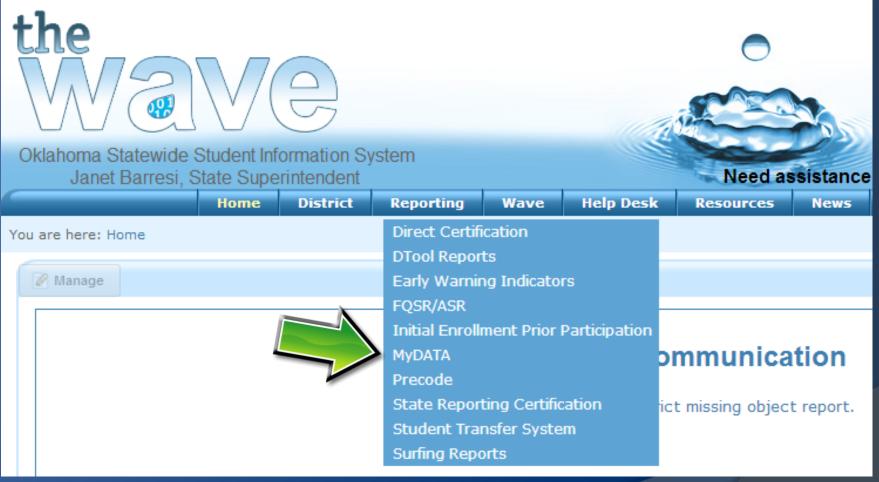
#### **Under Construction - Improvements**



- MyDATA Complete Assessment Record
- The Forecast
- FQSR/ASR
- The LIST
- OKED Powered by EdFi
- EOI Precode

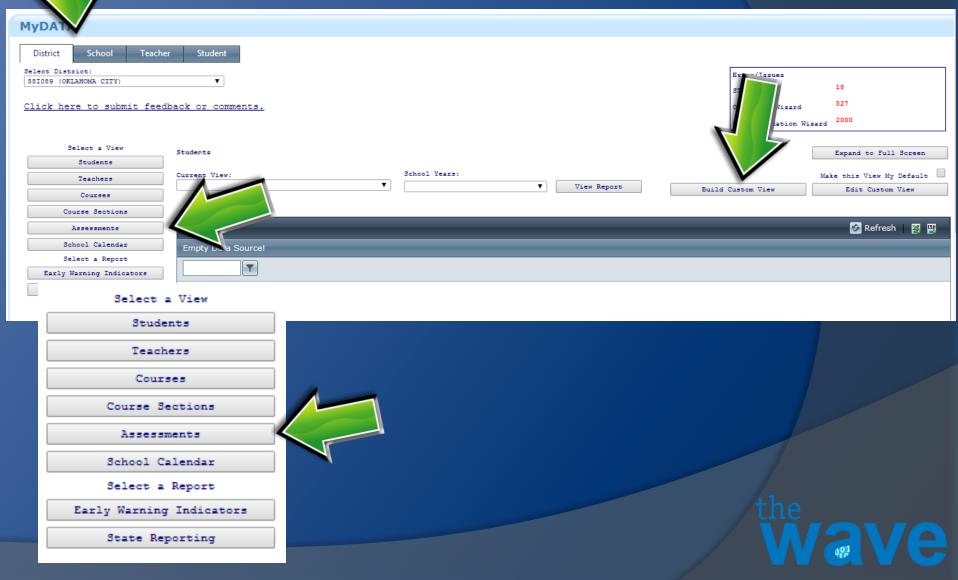










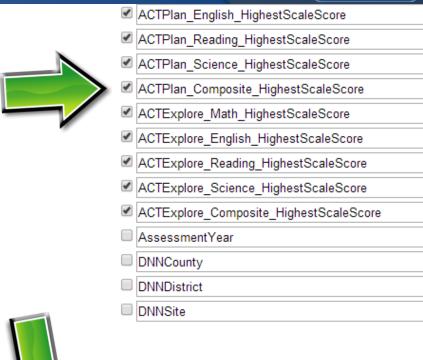


Your cus	stom view will be available each time you log in	nto the MyDATA application.	Name the custom view a	and then select the data elements to include in-clude
select, th	e larger the scroll across may be to see the dat	ta.		
Custom '	View Name: My Custom View			
Make thi	is View My Default View:			
Select 1	Assessment Type:			
○ EOI	(End Of Instruction)			
$\circ$ occ	CT (Oklahoma Core Curriculum Test)			
OAA	AP			
OM	AAP			
○ Acce	ess for ELL's			
@ C	plete Record Enrolled Students			
© Com	piete Record Enrolled Students			
Select 1	or more data elements to include. SelempleteRecordID	ect All		Science_EighthGrade_PerformanceLevel
Select 1	or more data elements to include. Sele	ect All		Science_EighthGrade_PerformanceLevel Science_EighthGrade_RawScore
Select 1	or more data elements to include. Sele	ect All		
Select 1 Con STN	or more data elements to include. SelempleteRecordID	lect All	0	Science_EighthGrade_RawScore
Select 1 Con STN CCC	or more data elements to include. SelempleteRecordID	lect All		Science_EighthGrade_RawScore  Science_EighthGrade_ScaleScore
Select 1  Con STN CCC Firs Las	or more data elements to include. SelempleteRecordID  Violatical Selements to include. SelempleteRecordID  Violatical Selements to include. SelempleteRecordID	ect All		Science_EighthGrade_RawScore  Science_EighthGrade_ScaleScore  Science_EighthGrade_AssessmentSchool
Select 1  Con STN CCC Firs Las	or more data elements to include. SelempleteRecordID  N  DistSite  stName  tName	ect All		Science_EighthGrade_RawScore Science_EighthGrade_ScaleScore Science_EighthGrade_AssessmentSchool SocialStudies_FifthGrade_PerformanceLevel
Select 1 Con STN CCI Firs Las Mid	or more data elements to include. SelempleteRecordID  N  DistSite  tName  tName  dleName	ect All		Science_EighthGrade_RawScore Science_EighthGrade_ScaleScore Science_EighthGrade_AssessmentSchool SocialStudies_FifthGrade_PerformanceLevel SocialStudies_FifthGrade_RawScore
Select 1 Con STN CCI Firs Las Mid Birtl	or more data elements to include. SelempleteRecordID  N  DistSite  stName  tName  dleName  hDate	lect All		Science_EighthGrade_RawScore Science_EighthGrade_ScaleScore Science_EighthGrade_AssessmentSchool SocialStudies_FifthGrade_PerformanceLevel SocialStudies_FifthGrade_RawScore SocialStudies_FifthGrade_ScaleScore
Select 1 Con STN CCC Firs Las Mid Birtl Loc Rea	or more data elements to include. SelempleteRecordID  N DistSite stName tName IdleName hDate allD	lect All		Science_EighthGrade_RawScore  Science_EighthGrade_ScaleScore  Science_EighthGrade_AssessmentSchool  SocialStudies_FifthGrade_PerformanceLevel  SocialStudies_FifthGrade_RawScore  SocialStudies_FifthGrade_ScaleScore  SocialStudies_FifthGrade_AssessmentSchool
Select 1  Cor STN CCC Firs Las Mid Birtl Loc Rea	or more data elements to include. SelempleteRecordID  N DistSite stName tName ddleName hDate allD ading_ThirdGrade_PerformanceLevel	lect All		Science_EighthGrade_RawScore  Science_EighthGrade_ScaleScore  Science_EighthGrade_AssessmentSchool  SocialStudies_FifthGrade_PerformanceLevel  SocialStudies_FifthGrade_RawScore  SocialStudies_FifthGrade_ScaleScore  SocialStudies_FifthGrade_AssessmentSchool  Algebral_HighestPerformanceLevel



✓ Writing_EighthGrade_ScaleScore
✓ Writing_EighthGrade_AssessmentSchool
✓ Geography_SeventhGrade_PerformanceLevel
✓ Geography_SeventhGrade_RawScore
✓ Geography_SeventhGrade_ScaleScore
✓ Geography_SeventhGrade_AssessmentSchool
✓ History_EighthGrade_PerformanceLevel
✓ History_EighthGrade_RawScore
✓ History_EighthGrade_ScaleScore
✓ History_EighthGrade_AssessmentSchool
✓ Science_FifthGrade_PerformanceLevel
✓ Science_FifthGrade_RawScore
Science_FifthGrade_ScaleScore

Science FifthGrade AssessmentSchool





Cancel





MyDATA			
District School Teacher	Student		
Select District: 551089 (OKLAHOMA CITY)	•		
Click here to submit feed	pack or comments.		
Select a View	Assessments		
Students			
Teachers	Current View:	School Years:	▼ View Report
Courses	Select View!	2015	View Report
Course Sections	EOI All Results My Custom View		
Assessments			
School Calendar	Empty Data Source!		
Select a Report	Empty Bata Scarco.		
Early Warning Indicators			
State Reporting	No records to display.		





Assessments					Expand to Full Screen
Current Vie		School Years:  V 2015	▼ View Report	Build Custom View	Make this View My Default  Edit Custom View
entSchool	Math_FifthGrade_PerformanceLevel	Math_FifthGrade_RawScore	Math_FifthGrade_ScaleScore	Math_FifthGrade_AssessmentSchool	Math_SixthGrade_PerformanceLeve
	<b>T</b>	Y	<b>T</b>	Y	<b>Y</b>
	2	32	697	721001105	3
	3	33	713	551001115	
	1	19	594	551089200	
	1	24	636	191001105	
	3	35	724	631017105	3
			<b>A</b>		





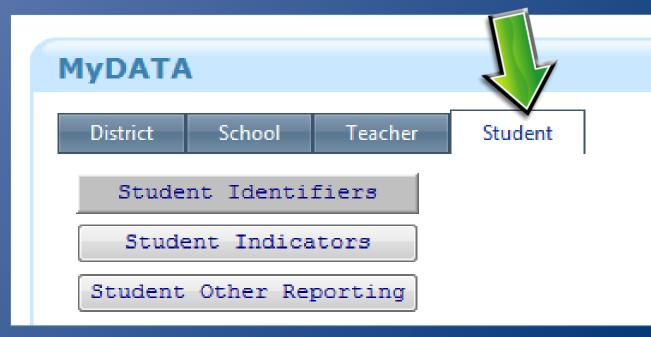
- Highest Scores Achieved are recorded in each column
  - ACT Composite vs ACT Math, Reading, etc.
- Data Loaded
  - State Assessments (FY2008 FY2014/Spring)
  - PSAT (FY2013)
  - AP
  - Access ELL (FY2013 and earlier)
- Still Needs Mapped/Loaded
  - SAT
  - ACT Plan
  - ACT Explore
  - Access ELL (FY2014)
  - State Assessments FY2014/Summer



# My DATA

#### **Select the Record**







# My DATA



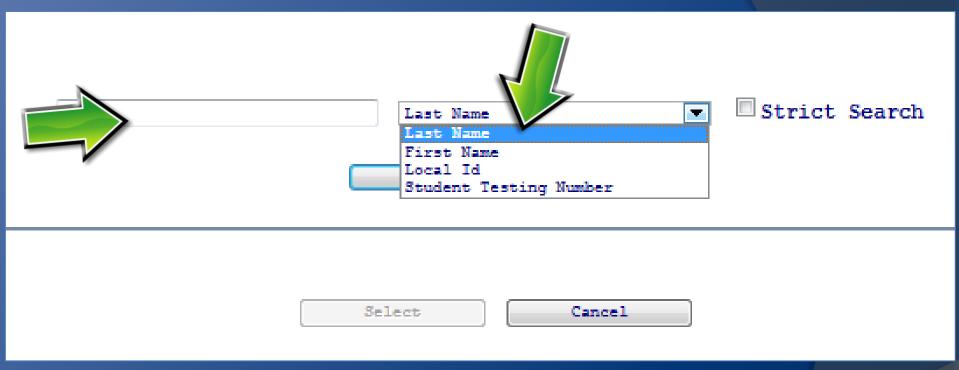


Select District: Search Students:	16I016 (ELGIN)   School: Choose School!	Ž
	Student Search  Last Name  Search	
	Select Cancel	







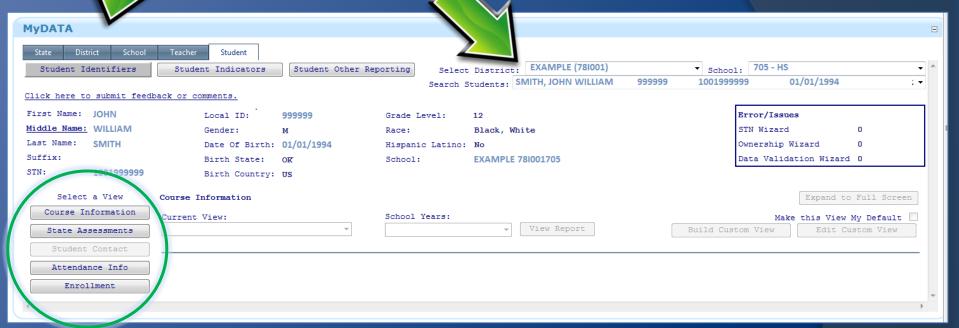








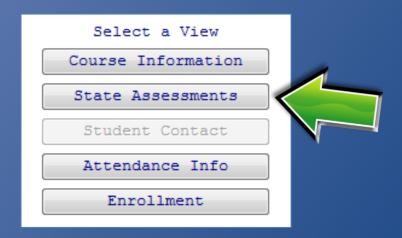


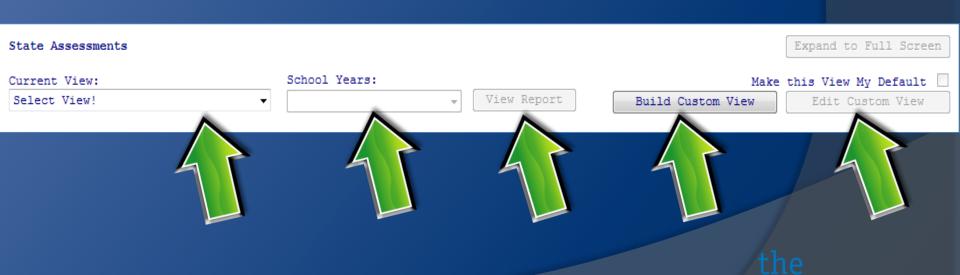




#### **Select a View**

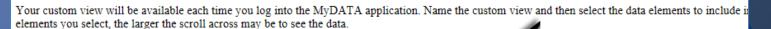


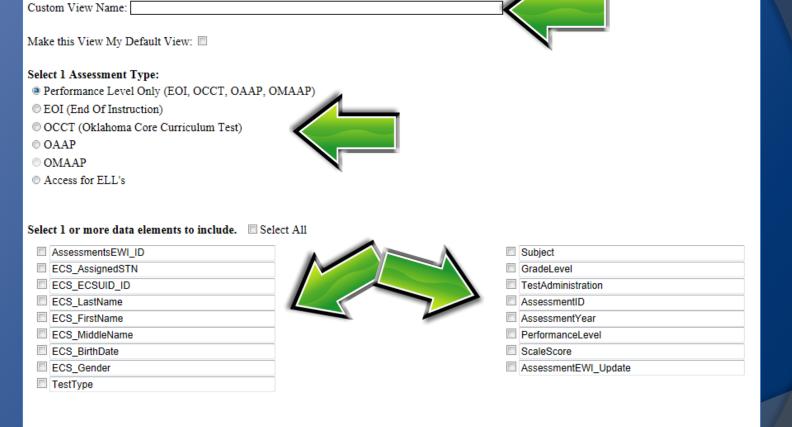




#### **Select a View**

Create a New Custom View Student - State Assessments





Save

Cancel





#### **Select a View**



Select a View	State Assessments			
Course Information		Cohool Voore		
	Current View:	School Years:		
State Assessments	Select View!	•	-	View Report
Student Contact	Select View!			
	AllAssessments			
Attendance Info	OCCT Full Student			
Abbelluance Into				
	EOI Full Student			
Enrollment	EOI Subject Matter			
	202 225,225			
Select a View	State Assessments			
Course Information				





#### Select a View







EOI Subject Matter



Edit Custom View

Expand to Full Screen State Assessments School Years: Current View: Make this View My Default View Report

									6	Refresh   🚪 🕎
Assessment Year	Test Type	Test Administration	Subject	Raw Score	Scale Score	Performance Level	Std_Obj_Name1	Std_Obj_Raw1	Std_Obj_Pct_Corr1	Std_Obj_Poss1
T		<b>T</b>		<b>T</b>			T			
2011	EOI	Spring	ELA3	41	741	3		002	033	06
2011	EOI	Spring	GEOM	31	712	3		004	067	06
2011	EOI	Spring	HIST	33	715	3		005	083	06
2011	EOI	Winter	ALG2	26	702	3		4	27	15
2011	EOI	Winter	ELA2	56	722	4		4	67	6



2011





Build Custom View





# Questions



### **Under Construction - Improvements**



- MyDATA Complete Assessment Record
- The Forecast
- FQSR/ASR
- The LIST
- OKED Powered by EdFi
- EOI Precode



#### The Forecast



# OKLAHOMA

Single Sign On 2
Welcome Duane Brown - Sign Out

State Department of Education

- Applications
- Your Account
- Manage Users
- Requests
- Admir About The
- Links And Docs
- Sign Out

Home / Applications

**Applications** 

These are your current applications



DistrictSuperintendent - District Superintendent: SDE (999999)



Accreditation/HQT/School Improvement

District Superintendent: SDE (999999)



ACE District Remediation 2013-2014

District Superintendent: SDE (999999)



#### The Forecast




State Department of Education

Single Sign On 2

These are your current applications

Welcome Duane Brown - Sign Out



- Your Account
- Manage Users
- Requests
- Admin Tools
- About This Site
- Links And Docs
- U Sign Out

Home / Application
Applications

The Forecast

DistrictSuperintendent - District Superintendent: SDE (999999)



Accountability (A-F Report Cards)

DistrictSuperintendent - District Superintendent: SDE (999999)



Accreditation/HQT/School Improvement

District Superintendent: SDE (999999)



ACE District Remediation 2013-2014

District Superintendent: SDE (999999)







# OKLAHOMA STATE DEPARTMENT OF EDUCATION

Home

Resources

Data Collection

Stats Tool

Help

Home

Search

Welcome to the Forecast Center



The OSDE Forecast Center is a collection of data systems; data tools and reports for educators, policy makers, teachers, parents, school districts, and anyone interested in official data from the Oklahoma State Department of Education (OSDE). This site is maintained by the Office of Management Enterprise Services, and most data is provided by Oklahoma public schools.

The Oklahoma State Department of Education is taking great strides to provide the necessary data to educators, policy makers, teachers, parents, school districts and the public in order to help out students succeed. The Forecast system is one example of how OSDE is accomplishing this goal. Some systems and tools are only available to Oklahoma educators and state education employees. If you're a teacher, guidance counselor, principal or superintendent be sure to log in with your Single Sign On account.





News Room - What's New?

Posted on: 9/20/2013

October 1 Consolidated Report

Posted on: 9/18/2013

### The Forecast



- January/February 2015
- Access will be mapped across





# Questions



## **Under Construction - Improvements**



- MyDATA Complete Assessment Record
- The Forecast
- FQSR/ASR
- The LIST
- OKED Powered by EdFi
- EOI Precode



### FQSR/ASR



- First Quarter Statistical Report (FQSR) Pilot
  - Continue to complete FQSR as Normal
  - Pilot available November/December Voluntary and Highly Encouraged.
  - State Reporting Certification will be the location Student Level Report
  - Users with FQSR/ASR Access will automatically be granted access
- Annual Statistical Report (ASR) The Real Thing
  - Adjustments made from lessons learned from FQSR Pilot
  - State Reporting Certification
  - Users with FQSR/ASR Access will be automatically granted access
  - Student Level
  - Merging the SMART Report into this so demographic and program indicators will be reviewed as well.





# Questions



## **Under Construction - Improvements**



- MyDATA Complete Assessment Record
- The Forecast
- FQSR/ASR
- The LIST
- OKED Powered by EdFi
- EOI Precode



### The LIST

- The Collection
  - The "name" of every collection electronic, paper, flash drive, anything.
  - Standardize the name across all applications and documentation
  - Department who collects it and why
  - Each individual piece of the collection identified
- The Output
  - How, Where, and Why is this information used
- The Element
  - Each piece of every collection and output will be mapped to a data element.
  - The element will be defined and owned by one or more program areas at SDE



### The LIST



#### The LIST

 The Forecast will have an ever expanding and improving electronic version of the "Accountability at a glance" but much more intuitive and explanatory.

#### Reporting Reduction

- With the element defined for each report a view is created of every time the SDE asks for that element.
- Element Source is created and all other collections of that element are eliminated.
- Elements may be collected twice for differing reasons (definitions) October 1 Count vs. Annual Statistical Report. The name of the student is the same, but would naturally appear on both reports.





# Questions



## **Under Construction - Improvements**



- MyDATA Complete Assessment Record
- The Forecast
- FQSR/ASR
- The LIST
- OKED Powered by EdFi
- EOI Precode





**Grand Bend High School** 







#### Tara D. Abbott S. Preston's Homeroom







#### Student Information

#### Academic Dashboard

#### Transcript

## ara D. Abbott

0 New Drive and Bend, TX 78834 (950) 487 2072 unukyvqx3@example.com

#### Guardian / Parent Information

Primary Contact

Brandie Abbott Name

Relation to Student Mother

Address 660 New Drive

Grand Bend, TX 78834

Cell Phone Work Phone

Email

**Demographics** 

Date of Birth November 18, 1996

Place of Birth

Age as of Sept 1st 15

Gender Female

Hispanic or Latino Yes

Race Native Hawaiian - Pacific

Islander

Other Home Language

Student Language

Parent in Military No

Name

Ralph Abbott

Relation to Student Father

Address 660 New Drive

Grand Bend, TX 78834

Cell Phone

Work Phone (950) 568 8762

Email



#### School Information

Grade Level 10th Grade

Late Enrollment

Homeroom S. Preston

Date of Entry August 23, 2010

Date of Withdrawal

Graduation Plan Recommended

Expected Graduation Year 2013

#### **Program Status**

- 504 Designation
- Bilingual Program
- Career and Technical Education
- English as Second Language
- Free or Reduced Priced Lunch Eligible
- **√**Gifted/Talented
- Special Education
- Title I Participation

#### Other Student Information

- At Risk
- Economically Disadvantaged
- Homeless
- **Immigrant**
- Limited English Proficiency
- **✓**Migrant
- Over Age
- Repeater









504 Designation



ESL, LEP or Bilingual



Late Enrollment



Partial Transcript



Test Accommodation



Met Goal



Below Goal



Getting Better



Getting Worse









## Tara D. Abbott S. Preston's Homeroom





Student Information

Academic Dashboard

Transcript

#### TRANSCRIPT

Jump to subcategory: Current Courses | Course History | Historical Assessment Scores

#### **Current Courses**

LOCAL		SUBJECT			CREDITS TO	GRADES	PER GRADIN	IG PERIOD
COURSE #	DESCRIPTION	AREA	INSTRUCTOR	GRADE LEVEL	BE EARNED	ONE	TWO	THREE
Fall Ser	mester							
· run our	licator							

<sup>\*</sup>Credits to be earned may reflect a two semester course.

<sup>\*</sup>Course and grade information is reflective of courses in which the student is currently enrolled.

LOCAL		SUBJECT			CREDITS TO	GRADES PER GRADING PERIOD		
COURSE #	DESCRIPTION	AREA	INSTRUCTOR	GRADE LEVEL	BE EARNED	FOUR	FIVE	SIX
Spring	Semester							
ALG-2	Algebra II	Mathematics	Kelley Christian	10th Grade	1	46	46	46



## OKED – Powered by EdFi



Course History Cumulative Credits Earned: 11.5

Jump to subcategory: ELA/Reading | Mathematics | Science | Social Studies | All Other Subjects

SUBJECT AREA				тот	AL CREDITS EARNED
● ELA / Reading	1				3
Course Number	Description	Semester	Grade Level	Final Course Grade	Credits Earned
CREAT-WR	Creative/Imaginative Writing	Fall Semester	10th Grade	С	
Mathematics	N .				1.5
Course Number	Description	Semester	Grade Level	Final Course Grade	Credits Earned
ALG-2	Algebra II	Fall Semester	10th Grade	С	1
Science					1.5
Course Number	Description	Semester	Grade Level	Final Course Grade	Credits Earned
BIO-1	Biology I	Fall Semester	10th Grade	С	1
Social Studi	es				1.5
Course Number	Description	Semester	Grade Level	Final Course Grade	Credits Earned
SOC-II	American Gov't	Fall Semester	10th Grade	C	1













#### Tara D. Abbott S. Preston's Homeroom

Back to list | ← 1 of 320 ←





#### **Student Information**

Benchmark Assessments

Benchmark assessments

#### **Academic Dashboard**

#### Transcript

Overview

Attendance and Discipline

State Assessments

Local Assessments Grades and Credits

Advanced Academics College and Career Readiness



Tara D bott

Grade Level Current Age Home Language Parent Contact Info 10th Grade 16 Other

Gifted/Talented

	PERFORMANCE SUMMARY	METRIC STATUS
Attendance and Discipline Student attendance and discipline patterns		
Attendance     Daily and class period attendance	4 of 7 metrics met goal	0011001
Discipline     Log of discipline incidents and actions year to date	2 metrics met goal	88
Log of discipline incidents and actions year to date		
State Assessments State examinations and assessments		
State Assessments	4 of 6 metrics met goal	

2 of 3 metrics met goal

District Info	ormation	Academic Dashb	oard	Opera	tional Das	shboard	Goal	Planning
Overview	Attendance and Discipline	State Assessments	Loc Assess		Grades of Credit		Advanced Academics	College and Care Readiness
Jump to subca	ESSMENTS tegory: State Standa	TS ME	TRIC VALUE	pation   Er	nglish Langu DISTRICT GOAL	age Proficien	CAMPUC	DETAILS
Oklahoma Co	ore Curriculum Tes	sts (OC	6 of students)		(% of students)	FROM GOAL	(# meeting campus go	
Reading			89.0 %	4>	80.0 %	9.0 %	3 of 3	More *
<ul><li>Writing</li></ul>			96.1 %	•	80.0 %	16.1 %	1 of 1	More *
• Mathematic	cs		72.8 %	•	80.0 %	-7.2 %	1 of 3	More *
* Science			70.1 %	_	80.0 %	-9.9 %	0 of 1	More *
Social Studie	es		90.3 %		80.0 %	10.3 %	1 of 1	More *
	Instruction (EOI) A							
• Algebra I			89.0 %	4▶	80.0 %	9.0 %	3 of 3	More *
- Algebra II			96.1 %	•	80.0 %	16.1 %	1 of 1	More 🔻
Biology I			72.8 %	4▶	80.0 %	-7.2 %	1 of 3	More 🔻
English II			70.1 %	•	80.0 %	-9.9 %	0 of 1	More *
English III			90.3 %	•	80.0 %	10.3 %	1 of 1	More *
Geometry			70.1 %	_	80.0 %	-9.9 %	0 of 1	More *
U.S. History	0		90.3 %	_	80.0 %	10.3 %	1 of 1	More *
OMAAP % of students so	oring proficient or adv	anced						

## OKED – Powered by EdFi



ENGLISH LANGUAGE PROFIC	METRIC VALUE (% of students)	TREND	DISTRICT GOAL (% of students)	DIFFERENCE FROM GOAL	CAMPUS ATTAINMENT (# meeting campus goal)	DETAILS
WIDA ACCESS for ELLs % of students scoring at or above specified score						
■ Exit Criteria (5.0 or Greater Overall Score and 4.5 or Greater Literacy Score)	89.0 %	<b>4</b> ▶	80.0 %	9.0 %	3 of 3	More ▼
Overall (5.0 or Greater Score)	96.1 %	•	80.0 %	16.1 %	1 of 1	More 🔻
Literacy (4.5 or Greater Score)	72.8 %	•	80.0 %	-7.2 %	1 of 3	More ▼
WIDA Alternate ACCESS for ELLs % of students scoring at or above specified score						
■ Exit Criteria (5.0 or Greater Overall Score and 4.5 or Greater Literacy Score)	89.0 %	•	80.0 %	9.0 %	3 of 3	More ▼
Overall (5.0 or Greater Score)	96.1 %	-	80.0 %	16.1 %	1 of 1	More ▼
-Overall (5.0 of dreater Score)		-				



## OKED – Powered by EdFi



- Currently in Pilot
- Goal is FY2015 availability
- OKED Error Reports are being worked on that will be separate of Data Validation Wizard





# Questions



## **Under Construction - Improvements**



- MyDATA Complete Assessment Record
- The Forecast
- FQSR/ASR
- The LIST
- OKED Powered by EdFi
- EOI Precode



#### **EOI** Precode



- State Reporting Certification
- Late Fall/Early Winter opening for Spring Testing
- Training Video and Manual will be available
- Training Webinars conducted when the application opens





# Questions







## Fall Certification Reports



**Under Construction** 



**Reviewing Basics** 



Good To Know



Fall Certification Reports



Just Because

The Data ARE being stored.

The Data ARE not correct.

The Data ARE many and never one so we always refer to them as many by saying "ARE."

Just Because

"Hey kids, dinner is ready."

Eating, munching sounds

"Yum, the food ARE good!

# Just Because

"Wow, you scared me. I didn't see you coming."

"I scared you?"

"Yeah, the hair ARE standing up on my neck."

# Just Because

The rain ARE falling down.

The paper ARE empty in the copier.

The grass ARE being cut.

The water ARE in my bottle.

## Reviewing the Basics



- Communicating with the Wave
- Wizards Quick Overview and Key Information
- Direct Certification



# Reviewing the Basics



- Communicating with the Wave
- Wizards Quick Overview and Key Information
- Direct Certification





- SIF Request/Response
- Deleting Data
- SIF Events





- StudentSchoolEnrollment.....Tue, Wed, Thu, Sat
- SchoolInfo......Tue, Wed, Thu, Sat
- StudentContact.....Sat/Sun
- LEAInfo.....Tue, Thu, Sat, Sun
- CalendarDate.....Sat/Sun
- CalendarSummary.....Sat/Sun
- AttendanceCodeInfo.....Sat/Sun
- TermInfo......Sat/Sun
- SectionInfo......Varies (Once a week)
- SchoolCourseInfo......Sat/Sun
- StaffPersonal.....Sat/Sun
- StaffAssignment......Sat/Sun
- StudentDailyAttendance.....Varies (Once a week)
- StudentSectionEnrollment.....Varies (Once a week)
- StudentSectionMarks.....Varies (Once a week)
- DisciplineIncident......Sat/Sun
- RoomInfo.....Sat/Sun
- StudentAttendanceSummary.....As Needed
- StudentAcademicRecord.....Periodically (Monthly)







- SIF Request/Response
- Deleting Data
- SIF Events





- SIF Request/Response
- Deleting Data
  - Orphaned Records every Sunday
- SIF Events





- SIF Request/Response
- Deleting Data
- SIF Events
  - Sent daily or sooner by your SIS Vendor
  - Bulk Changes next Request/Response time





# Questions



## Reviewing the Basics



- Communicating with the Wave
- Wizards Quick Overview and Key Information
- Direct Certification





View By Student - A combination Demographics, Student School En errors attached to a student or s tudent errors listed by student. This combines all errors/warnings from the five Student Objects (Student , Student Section Enrollment, Student Contact, Student Attendance). To view additional information, such as attached to an error, click the + sign next to the record.

					Clear filters Refres						
	First Name	Middle Name	Name	Suffix		Birth Date	Gender	Assigned STN	Error Count	SIF XML Link	
-	JOHN	DOE	SMITH	1		01/01/2000	М	1001123456	25	SIF XML	
-	JIM	DAN	JONES			02/02/2001	М	1001654321	25	SIF XML	
	Error Description Typ		Туре	Туре			SIF XML Link		Help		
	Y			7		7		7	4	7	
	Address City was not provided.  Address Line1 was not provided.  Address PostalCode was not provided.  Country of birth was not provided.		Warning		StudentPersonal_	Address	SIF XML		Error Explanation		
			Warning		StudentPersonal_Address		SIF XML		Error Explanation		
			Warning		StudentPersonal_	Address	SIF XML		Error Explanation		
			Warning		${\sf StudentPersonal}$		SIF XML		Error Explanation		
	EconomicDisadvantage indicator was not provided.		Warning		StudentPersonal		SIF XML		Error Explanation		
	ELL indicator was not provided.		Warning		${\sf StudentPersonal}$		SIF XML		Error Explanation		
	EnglishProficiency/OtherCode was not provided.		Warning		StudentPersonal		SIF XML		Error Explanation		









#### **Error Descriptions:**

- Not Provided
- Invalid
- Does not align

2.X Wave Requirements Document

24 Hours

SIF XML vs. the Error – Important timing "issue"



#### Results

Print Report

To view the details about the student enrollments click the "+" sign next to the record you would like to view.

		Y		Υ	Y		Y		Y			Y	Y	
+	JUS	TIN	ANDREW	MURRAY		М		98765		10019	99997	1	09I027705 - YUKON HS	
-	JON	ATHAN	DAVID	BROWN		М		12345		10011	24567		09I027110 - MYERS ES	
Enrollments											'			
Entry Date			Exi	Exit Date		District Name			School Name					
Y		Y		Υ			Y							
+ 5/7/2010 5			5/29/2010	/29/2010		YUKON		Му	Myers Elementary School					
	+	5/3/2010		Currently Enrolle	Currently Enrolled		PUTNAM CITY		Wil	Will Rogers Elementary School				
ENIIS DE		MILO	MILO  F		******	65432		1001549787		•••••	09I027705 - YUKON HS			
RIE			ANTIONETTE	ANTIONETTE F			45678		1002456789			09I027705 - YUKON HS		
	DWARD		M	BATES		М		15879	879		1002699632		09I027510 - INDEPENDENCE MS	
N	JULI	IA	Mid	ROBERTS		F		60542		1002	987645		09I027110 - MYERS ES	
-	SARA			GOTSKOWSK	GOTSKOWSKI F		55597		1001	1001546578		09I027105 - CENTRAL ES		
				******			Enrol	ments					• • • • • • • • • • • • • • • • • • • •	
Entry Date		E:	Exit Date		District Name			School Name						
			Y		Y			Y				7	7	
	+ 2/3/2010		5/29/2010	5/29/2010		YUKON			Central Elementary School					
	+ 1/19/2010		2/5/2010	2/5/2010		PURCELL			PURCELL ELEM. SCHOOL		SCHOOL			
+	LEO	NARD	ALLEN	WOODS	• • • • • • •	М	********	88979	• • • • • • • • •	10013	33555	*****	09I027125 - SURREY HILLS ES	
+	THO	MAS	RAY	BILLINGS	BILLINGS M		22346		1001888999			09I027705 - YUKON HS		
+	CYNTHIA		ANNE	BURLINGTON	BURLINGTON			15794		1001545478			09I027510 - INDEPENDENCE MS	

Previous

Restart Wizard



- Understand your SIS and how to "delete" an enrollment
- Weekly data purge of orphaned records
- Student cannot be reported on either report
- Sharing an STN







STN & Validation Resolution Administration Documents Search You are here: STN & Validation Resolution » STN Wizard **₹** Help **Possible Match Resolution** Cancel If the requested student matches or choices listed below, click the circle under "Select" to select the student and then click the "Resolve to STEP 3 Selected STN" button. If there is g student in the list, click the "Create New STN Number" button and a new STN will be assigned to the requested student. STN Request From THEWAVE ES Last Name First Name Middle Name Birth Date Gender **JOHNSON** CODY DAVID 05/16/2001 Male Birth City Multiple Birth Order Effective Date Ethnicity White (Not Hispanic) ARDMORE Not provided Custom Attributes Birth State OK Contact First EMILY Contact Last JOHNSON Local No Birth C US Resolve to Selected STN Create a New STN Number ches to Requested Student ew all attributes, [-] to hide custom attributes Ethnicity School Enrollment Date 1001546521 94.7% JOHNSON, CODY DAVID 05/16/2001 М Pacific Islander THEWAVE ES 08/22/2005 Contact First Contact Last Local No Birth Country ARDMORE □ ○ 1001987413 88.6% JOHNSON, CORY ALLEN 05/17/2007 White (Not Hispanic) THEWAVE ES 04/27/2006 Contact First Contact Last Local No Birth Country ARDMORE 00277

Copyright ©2007 OSDE

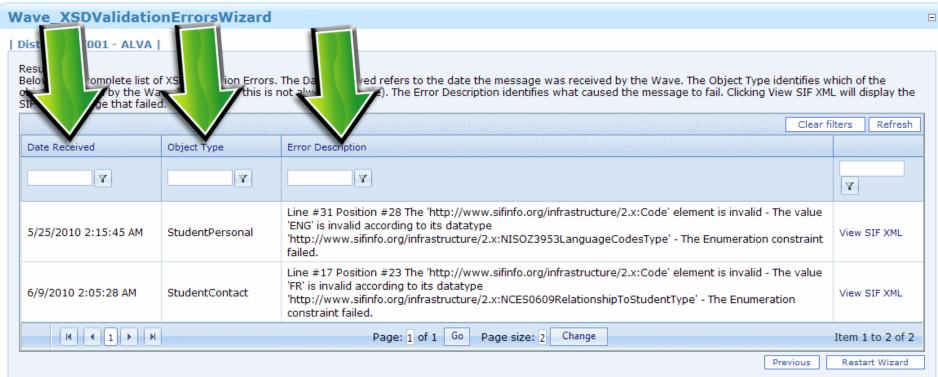
Terms Of Use | Privacy Statement



- Common questions:
  - Should I match to the student at the bottom, the race is not correct, the middle name is misspelled, they didn't come from that district, etc.
  - No match at the bottom, they came from another district in OK – call the Help Desk
  - Two matches at the bottom call the Help Desk











- Contact your SIS vendor and provide the error message
- Errors remain up to 10 days in length





# Questions



# Reviewing the Basics



- Communicating with the Wave
- Wizards Quick Overview and Key Information
- Direct Certification





#### **Direct Certification**

#### District: 63I112 - ASHER

#### Select Report Type

- Full Report
- Full Report Address & Case Number
- Eligible First 30 Days
- Eligible First 30 Days Address & CaseNumber
- Remaining Records

Please select one or more schools.

To select all, click "Select All

- --- 63I112105 ASHER ES
- -- 🔳 63I112705 ASHER HS

Select All

**Full Report** -- This report shows students who are Directly Certified for free lunch for this entire current school year t displays students Directly Certified in the match process conducted by the Wave and will display data by rs you will provide on the next page.

ress & Case Number -- This report shows students who are Directly Certified for free lunch for school year. This report is best viewed when exported to an Excel format as it contains a large from Excel you can modify the report and use only the data you need. If the data is blank or se that data was not supplied to the Wave by DHS. It will display students Directly Certified in s conducted by the Wave and will display data based on the filters you will provide on the next

**Eligible First 30 Days** -- This report will show all students, based on the filters provided by the user on the next age, who currently only qualify for Free lunch for the first 30 days of school. They qualify because they were Directly Certified last school year but are not presently Directly Certified for this school year. Note: A student can drop from this list and move to the Full Report if they qualify for the appropriate services from DHS again.

will provide on the next page, who currently qualify for Free lunch for the first 30 days of school. (See Eligible First 30 Days description). This report is best viewed when exported to an Excel format as it contains a large amount of data. From Excel you can modify the report and use only the data you need. If the data is blank or empty it is because that data was not supplied to the Wave by DHS.

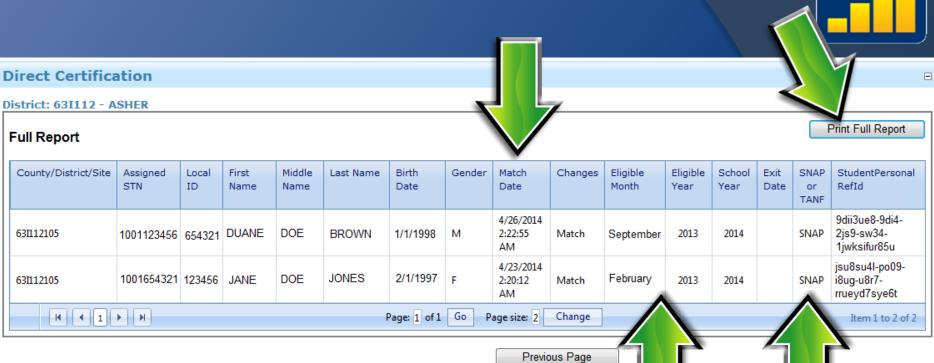
**Remaining Records** -- This contains all of the records by zip code the Wave was unable to find a direct match for. With this file, you will need to search for students to directly certify using your own match criteria and your own student level data. This file may increase or reduce in size depending on the number of records the Wave is able to match nightly.

Next



Direct Certification						
District: 63I112 - ASHER						
Report Filter Options: Full Report						
1. Select Student Filter:						
All matched students for this report						
All matched students who have attended this school year for this report						
All matched students without an enrollment for this school year for this report						
<ul> <li>Only currently attending matched students for this report</li> </ul>						
2. Match Date Filter:						
All records						
Only records matched on this date:						
Only records matched on or between the following dates:						
Start: End:						
Start.						
Next Previous Page						









- Full Report = Eligible for the Entire Year
- First 30 Days = Only eligible the first 30 days could move to the full report
- Remaining Records = Eligible for the Entire Year
- Present Matching Percentage utilizing Wave Data

TotalCount	MatchCount	MatchPercentage				
171837	160103	93.17				





# Questions







# Fall Certification Reports



**Under Construction** 



Reviewing Basics



**Good To Know** 



Fall Certification Reports



### Good To Know Oct. 1 SMART Report / Consolidated **ASR Report School Personnel** Comprehensive Accreditation **TLE Roster** Exit Report Report Verification Historical Adjusted **Dropout Report Graduation Cohort**



#### Good To Know



#### Single Source Data

- Benefits
  - Less Data Entry
  - Less Data Review
  - Cleaner Data
- Challenges
  - One opportunity to review used multiple times
  - One mistake will permeate multiple reports nothing new, just more visible now





# Questions







# **Fall Certification Reports**



**Under Construction** 



Reviewing Basics



**Good To Know** 



**Fall Certification Reports** 



# MS and HS Fall Certification Reports



- Fourth Quarter Dropout Report
- Comprehensive Exit Report
- Historical Adjusted Graduation Cohort Report



# Due Dates

Report	Open	Due Date		
Fourth Quarter Dropout Report	Currently Open	October 6, 2014		
Comprehensive Exit Report	TBD (Middle Sept)	October 15, 2014		
October 1 Consolidated Report	TBD (Middle Sept)	October 15, 2014		
Accreditation Report	TBD	October 15, 2014		
Gifted Talented	TBD	October 15, 2014		
First Quarter Statistical Report	Opens in October	Two weeks after first quarter ends.		
Historical Adjusted Graduation Cohort	Early November (Maybe the 3 <sup>rd</sup> )	December 19, 2014		
Grades 3 – 8 Precode	TBD (usually November)	Usually Jan/Feb		
EOI Spring Precode	TBD (goal November)	Targeting Jan/Feb		



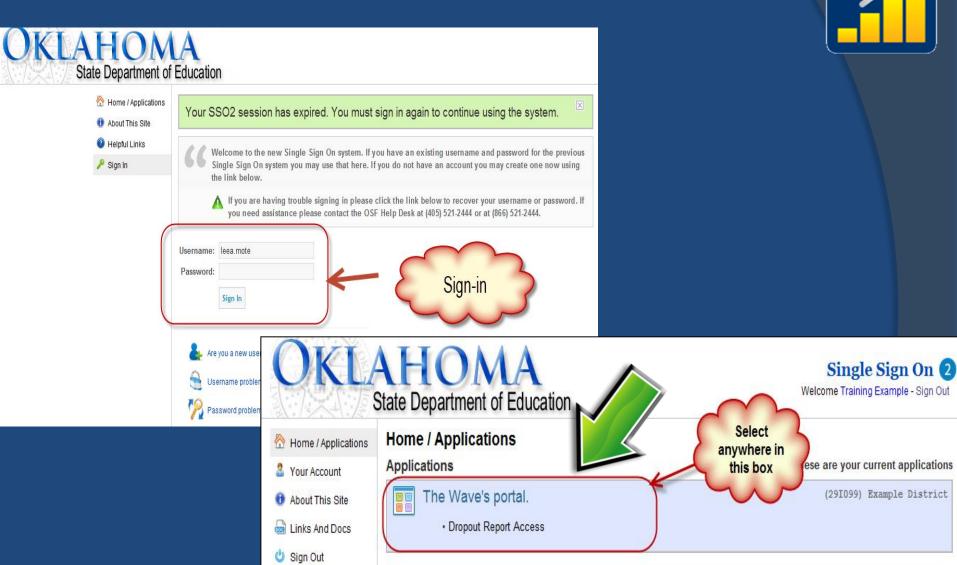
# MS and HS Fall Certification Reports



- Fourth Quarter Dropout Report
- Comprehensive Exit Report
- Historical Adjusted Graduation Cohort Report



## Fourth Quarter Dropout Report



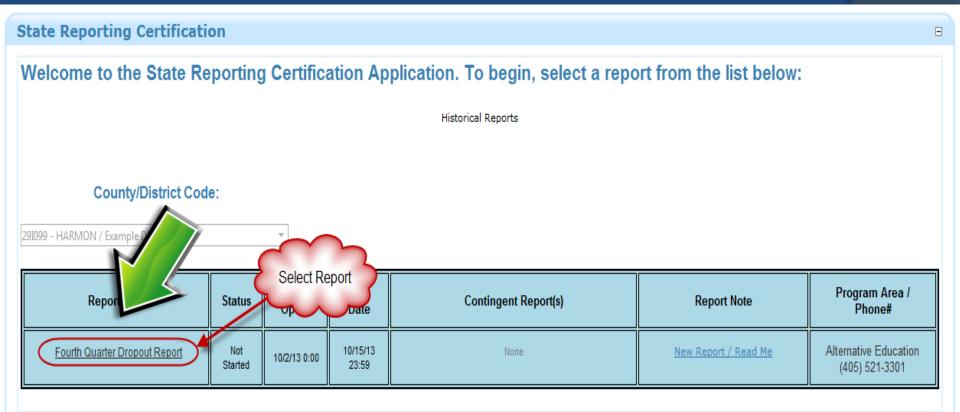






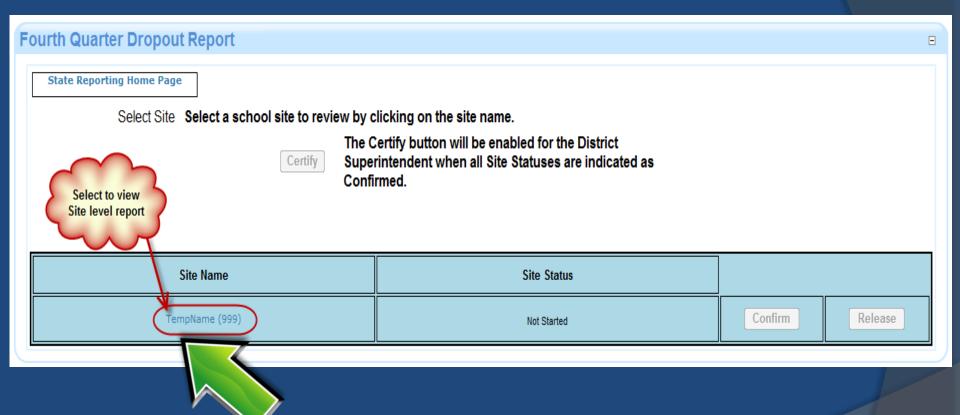






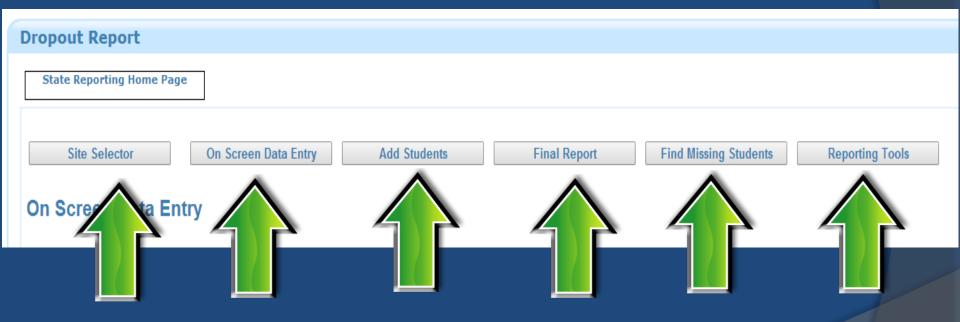






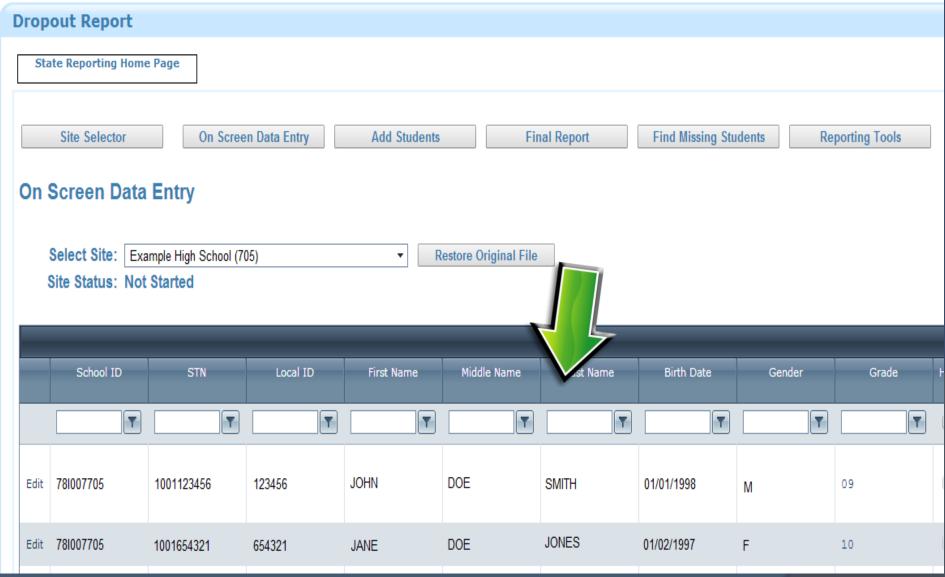














# State Reporting Home Page Site Selector On Screen Data Entry Add Students Final Report Find Missing Students Reporting Tools On Screen Data Entry Select Site: Example High School (705)

Site Status: Not Started

	School ID	STN	Local ID	First Name	Middle Name	Last Name	Birth Date	Gender	Grade H
		<b>T</b>	<b>Y</b>	T	<b>Y</b>	<b>T</b>	<b>T</b>	<b>T</b>	<b>T</b>
Edi	78I007705	1001123456	123456	JOHN	DOE	SMITH	01/01/1998	M	09 (
Edi	t 781007705	1001654321	654321	JANE	DOE	JONES	01/02/1997	F	10



ELL:		
IEP:		
Disability:	PD10 - Specifiic Learning C▼	
Free Reduced:	•	
Economic Disadvantage:	<b>⊘</b>	
Migrant:		
Drop Date:	1/7/2014	
Address:	1234 Example St	
City:	OKLAHOMA CITY	
Zip Code:	55555	
Entry Date:	8/5/2013	
Re-entry Code:	Select One ▼	
Update Cancel		





FILE		
ELL:		
IEP:	✓	
Disability:	PD10 - Specifiic Lear C▼	
Free Reduced:	•	
Economic Disadvantage:		
Migrant:		
Drop Date:	1/7/2014	
Address:	1234 Example St	
City:	OKLAHOMA CITY	4
Zip Code:	55555	
Entry Date:	8/5/2013	
Re-entry Code:	Select One ▼	
Update Cancel		





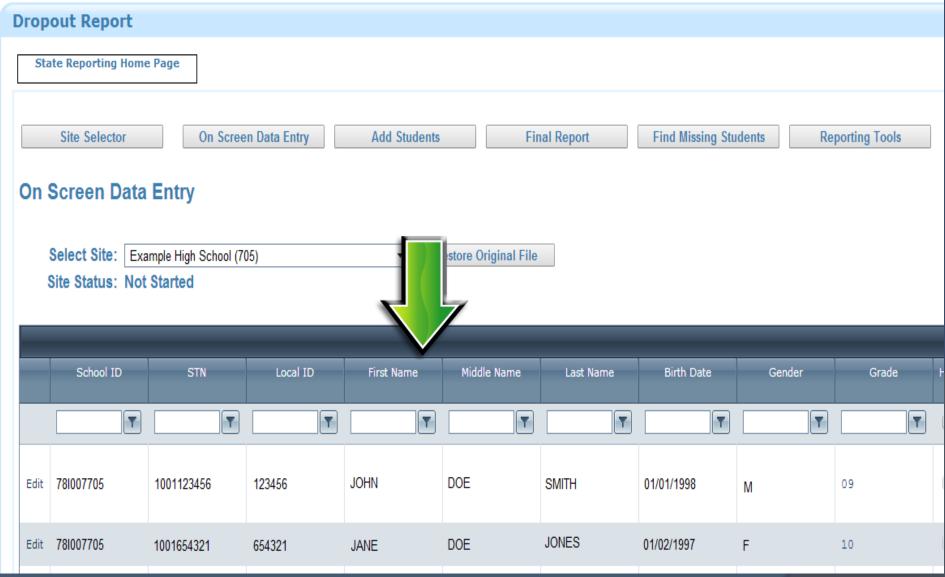
ELL:			
IEP:	✓		
Disability:	PD10 - Specifiic Learnii	ng D▼	
Free Reduced:	✓		
Economic Disadvantage:	✓		
Migrant:			
Drop Date:	1/7/2014		
Address:	1234 Example St		
City:	OKLAHOMA CITY		
Zip Code:	55555		
Entry Date:	8/5/2013	<b></b>	A
Re-entry Code:	Select One	•	1
Undate Cancel			

- Reentered at the same school site
- Reentered at other sites in district
- Records requested from other districts
- Provided evidence of passing GED test
- Entered home schooling
- Reported as a dropout in error

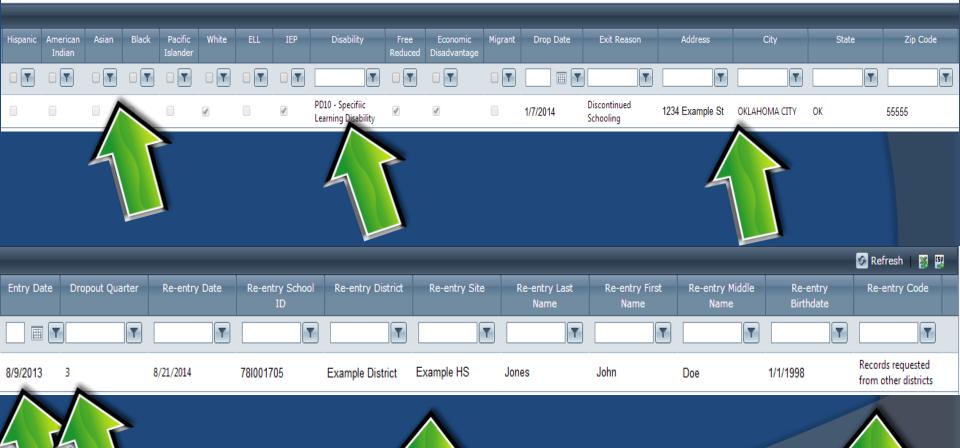
















- Quarters 1, 2, and 3 do not have a "Remove" button.
- Quarter 4 from the "Add Students" will have a "Remove" button.



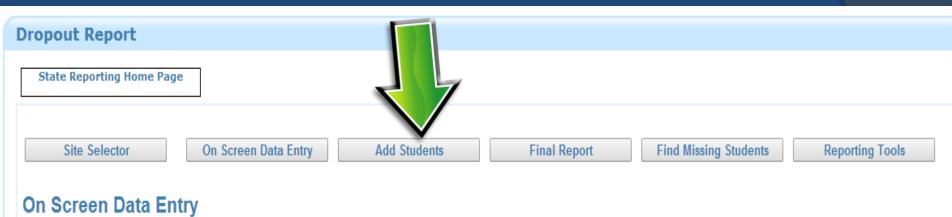


### **Quarter 4 Report**

- On Screen Data Page "STARTS" with only Q1, Q2, and Q3 students listed
- Use the "Add Students" page to add any Q4 dropouts to the report











The Add Students list is created by using all students from:

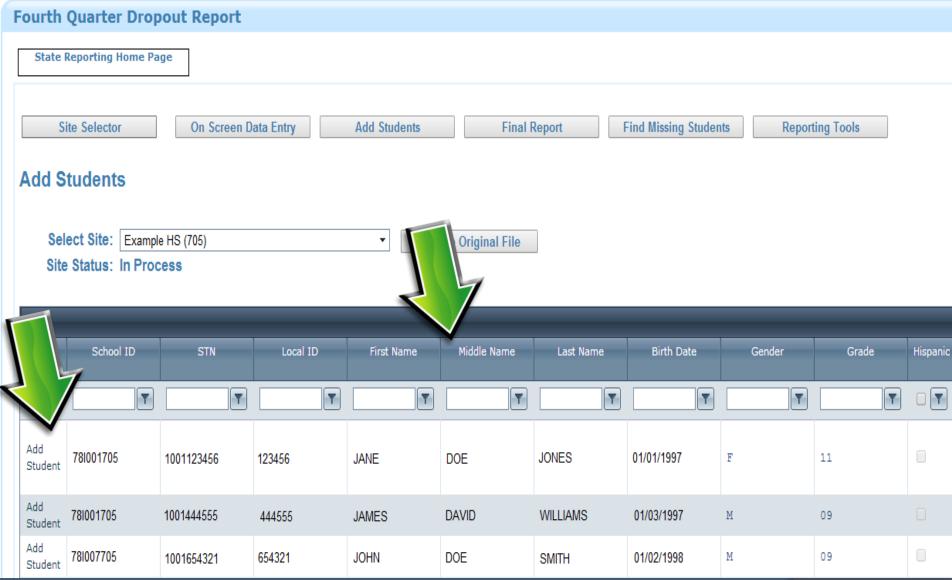
- The October 1 Consolidated Report from last year
- The SMART Report from last year
- All students who have an entry date less than October 1 for the current school year.

This should comprise every student educated last year and so far this current school year.

Quarter 4 students who dropped out over the summer or at the beginning of this school year are added to the report by selecting them from the "Add Students" page.









The record was added to your drop out report.

OK

There are issues with some of the data on this record. You must fix the issues before the record can be added to your drop out report.

OK



ELL: IEP: Disability: PD10 - Specifiic Learning D▼ Free Reduced: Economic Disadvantage: 📝 Migrant: Drop Date: Address: 1234 Example St OKLAHOMA CITY City: Zip Code: 55555 ⊞ Entry Date: 8/5/2013 Re-entry Code: Select One Update Cancel

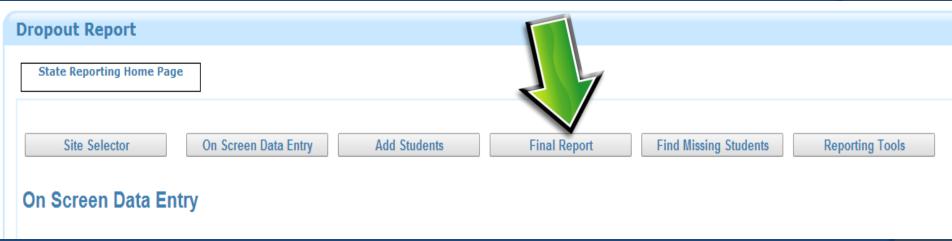




Remember you are adding the "student" to the dropout report. If the information regarding the drop date, the address, or the entry date are not right on the "Add Students" screen, you can edit this information once they have been placed on the "On Screen Data Entry" page.







The Final Report page is simply a copy of the On Screen Data Entry page, but without the ability to Edit or Remove records. Both the "Site Selector" and "Final Report" page contain the "Confirm" button. Once the site is Confirmed, the "On Screen Data Entry" and "Add Students" screens will no longer be accessible.

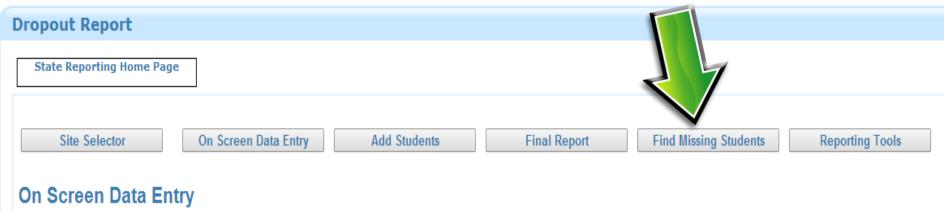




- Verify all students who dropped out are listed
- Verify that all Reentry Codes have been applied properly
- Only students without a reentry code will count as a dropout



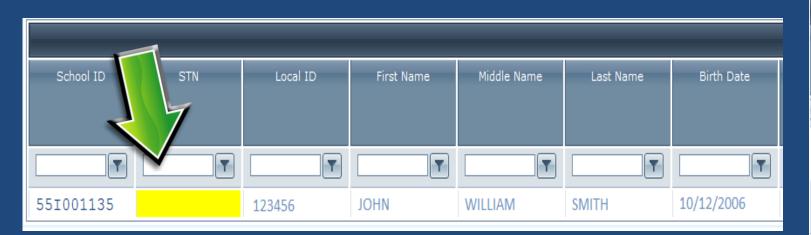




If you cannot locate a student on the "On Screen Data Entry" page or the "Add Students" page, check the "Find Missing Students" to see if any data needs to be corrected first.

This will only display those students who are enrolled during the current year. If a student does not appear on any of the screens and they did attend last year, they were not reported accurately on the SMART Report. You will need to call the Help Desk and they will work with the Office of Student Information to get the student added in.



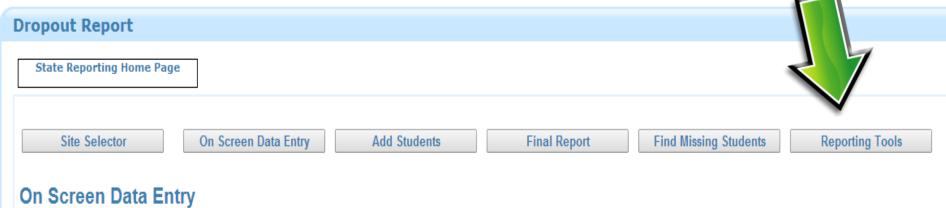










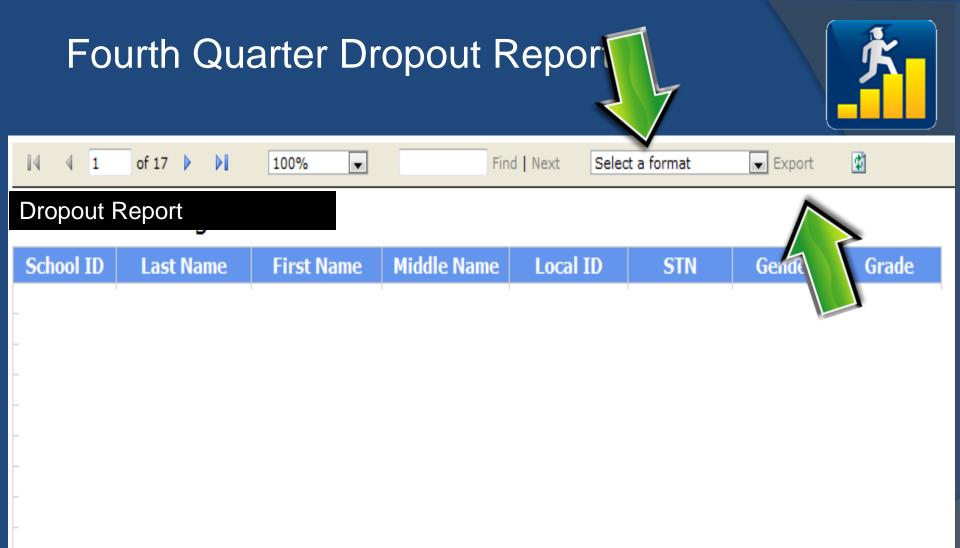






Fourth Quarte	er Dropout Report			
State Reporting	g Home Page			
Site Selecto		ts Final Report	Find Missing Students	Reporting Tools
Select Site:	DOUGLASS HS (707)	☐ District Report		
Site Status:	: In Process			
Select a Report:	Dropout Rate	View Report		
	Dropout Rate Dropout Report			
	Re-entry Code Counts Student Dropout Report			









- Dropout Rate October 1 Count divided by the total count of dropouts who did not reenter
- Dropout Report All of the information contained on the Final Report to allow for exporting
- Re-Entry Code Counts a Count of re-entries aggregated by the reentry code
- Student Dropout Report The 4<sup>th</sup> quarter only dropouts listed with a header printable in PDF form for record keeping purposes.





# Questions



### MS and HS Fall Certification Reports



- Fourth Quarter Dropout Report
- Comprehensive Exit Report
- Historical Adjusted Graduation Cohort Report





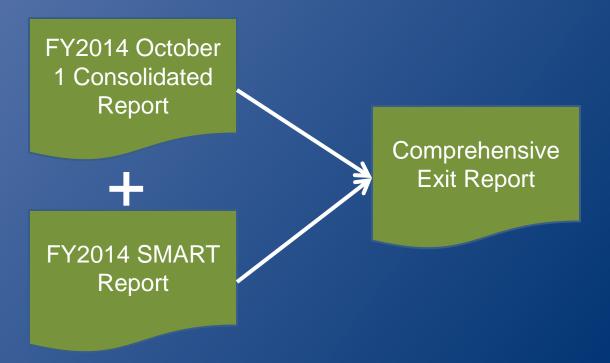
### Purpose

Federal Four Year Adjusted Cohort





### What is Collected







### What is Collected

Name, STN, Local Id, Birth Date





### What is Collected

- Name, STN, Local Id, Birth Date
- Previous Year's Grade





### What is Collected

- Name, STN, Local Id, Birth Date
- Previous Year's Grade
- Report Category



### Report Category



- Graduated
- Exited to another Diploma Issuing School
- Dropped Out
- Emigrated
- Died
- Exited to a Non-Diploma Issuing School
- Exited to Homeschooling
- Exited Received their GED
- Exited Reached the Maximum Age for Services
- Exited Suspension
- Exited Completed IEP, but did not receive a diploma
- Finished Out the Year Returned next fall (same school)
- Exited Over Compulsory Age
- Permanently Incapacitated



### Report Category



- Graduated
- Exited to another Diploma Issuing School
- Dropped Out
- Emigrated
- Died
- Exited to a Non-Diploma Issuing School
- Exited to Homeschooling
- Exited Received their GED
- Exited Reached the Maximum Age for Services
- Exited Suspension
- Exited Completed IEP, but did not receive a diploma
- Finished Out the Year Returned next fall (same school)
- Exited Over Compulsory Age
- Permanently Incapacitated





### What is Collected

- Name, STN, Local Id, Birth Date
- Previous Year's Grade
- Report Category
- Cohort Class Of





FY2013 – 8<sup>th</sup> Grade

+

FY2014 – 9<sup>th</sup> Grade

=

FY2017

FY2013 – 8<sup>th</sup> Grade

+

FY2014 – 8<sup>th</sup> Grade

=

Not Yet Determined

FY2012 8<sup>th</sup> Grade

+

FY2013 9<sup>th</sup> Grade

+

FY2014 9<sup>th</sup> Grade

=

FY2016





#### What is Collected

- Name, STN, Local Id, Birth Date
- Previous Year's Grade
- Report Category
- Cohort Class Of
- Graduation Date





#### What is Collected

- Name, STN, Local Id, Birth Date
- Previous Year's Grade
- Report Category
- Cohort Class Of
- Graduation Date
- Enrolled in OK
- Current School





#### What is Collected

- Name, STN, Local Id, Birth Date (Edit = No)
- Previous Year's Grade (Edit = No)
- Report Category (Edit = Yes)
- Cohort Class Of (Edit = Yes)
- Graduation Date (Edit = Yes)
- Enrolled in OK (Edit = No) Just a Tool
- Current School (Edit = No) Just a Tool



### OKLAHOMA State Department of Education









Oklahoma Statewide Student Information System Janet Barresi, State Superintendent

Janet Barresi, State Superintendent								
	Home	District	Reporting	Wave	Help Desk			
You are here: Home	You are here: Home				Direct Certification 4			
	DTool Report	ts	4					
	Early Warning Indicators							
Select the Reporting tab		5	FQSR/ASR		00112	on		
	Initial Enrollment F		ment Prior P	articipation4				
and select State			MyDATAhere	detailed : 4tr	rict mi			
Reporting Certification	Precode  State Reporting Certification							
Districts: Select a District:	Student Tran	nsfer Syster	n 4					
	Surfing Reports 4							
Vendors Select a Vendor!			▼					





Report Link	Status	Report Opens	Due Date	Contingent Report(s)	Report Note	Program Area / Phone#
Historical Adjusted Graduation Cohort	Certified	4/20/13 0:00	7/6/13 23:59	None	New Report / Read Me	Accountability and Assessments (405) 521-3301
A-F Advanced Coursework	Certified	5/29/13 0:00	7/17/13 23:59	None	New Report / Read Me	Accountability and Assessments(405) 521-3301
SMART Report (Supplemental Membership Annual Reporting Totals)	Certified	5/29/13 0:00	7/17/13 23:59	None	New Report / Read Me	Accountability and Assessments(405) 521-3301
Assessment Post-Code: Correction Window for Grades 3 - 8	Certified	6/10/13 0:00	7/17/13 23:59	None	New Report / Read Me	Accountability and Assessments(405) 521-3301
Assessment Post-Code: Correction Window for End-of-Instruction	Certified	6/10/13 0:00	7/17/13 23:59	None	New Report / Read Me	Accountability and Assessments(405) 521-3301
Comprehensive Exit Report	Not Started	7/2/13 0:00	7/15/12 23:59	None	Updated / View Updates	Program Area(405) 555-5555

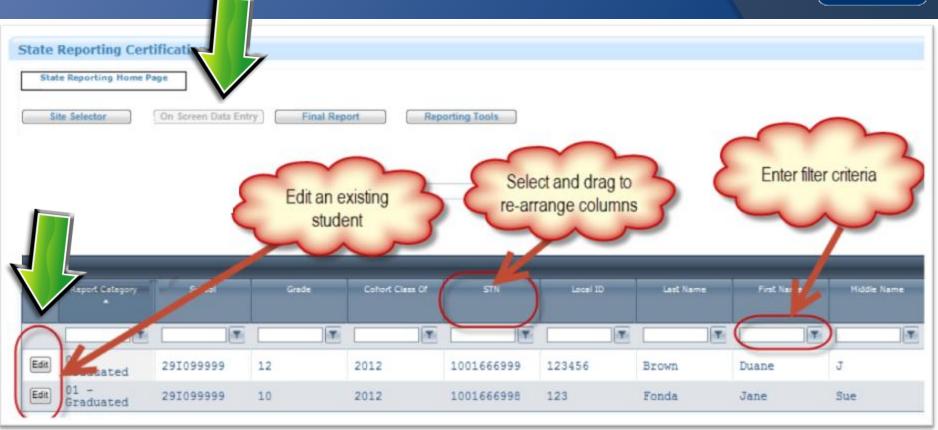














# Complications



- A Student is Missing Contact the SDE Help Desk
- A Student should Not be on the screen Contact the SDE Help Desk





# Questions



#### MS and HS Fall Certification Reports



- Fourth Quarter Dropout Report
- Comprehensive Exit Report
- Historical Adjusted Graduation Cohort Report





#### Purpose

- A review of a compilation of four years of data
- Required Federally
- This is the Graduation Rate for the A-F Report Card Bonus Points

#### Main Questions

- Determining a "Cohort Class Of" Year
- Understanding the "Exit" of the student





FY2013 – 8<sup>th</sup> Grade

+

FY2014 – 9<sup>th</sup> Grade

=

FY2017

FY2013 – 8<sup>th</sup> Grade

+

FY2014 – 8<sup>th</sup> Grade

=

Not Yet Determined

FY2012 8<sup>th</sup> Grade

+

FY2013 9<sup>th</sup> Grade

+

FY2014 9<sup>th</sup> Grade

=

FY2016



\*

- Graduated
- Exited to another Diploma Issuing School
- Dropped Out
- Emigrated
- Died
- Exited to a Non-Diploma Issuing School or Institution
- Exited to Homeschooling
- Exited Received their GED
- Exited Reached the Maximum Age for Services
- Exited Suspension
- Exited Completed IEP, but did not receive a diploma
- Finished Out the Year
- Exited Over Compulsory Age
- Permanently Incapacitated
- Never Enrolled





Student Enters 9 <sup>th</sup> Grade	Cohort Year 1 - 2011	School A
	Cohort Year 2 - 2012	School A – Dropout
	Cohort Year 3 - 2013	
	Cohort Year 4 - 2014	School B





Student Enters 9 <sup>th</sup> Grade	Cohort Year 1 - 2011	School A
	Cohort Year 2 - 2012	School A – Dropout
	Cohort Year 3 - 2013	
	Cohort Year 4 - 2014	School B
	Cohort Year 3 - 2015	School C





Student Enters 9 <sup>th</sup> Grade	Cohort Year 1 - 2011	School A
	Cohort Year 2 - 2012	School A – Dropout
	Cohort Year 3 - 2013	
	Cohort Year 4 - 2014	School B
	Cohort Year 3 - 2015	School C

It's all about the Cumulative Four Year Record





- 1. Are all of my FY2014 graduates listed on here as graduates?
- 2. Check the rest of the Cohort Class of 2014 records to make sure their cohort year is correct. Modify if not.
- 3. Check the Dropouts this list will contain dropouts from last year and multiple years leading up to 2014. Focus on Cohort Class of 2014. Is the last known status still dropout as of the end of the FY2014 (2013-2014) school year. You can modify these codes still if you know of a different status.
- 4. Check the remaining students (Again Focus on Cohort Class Of 2014).

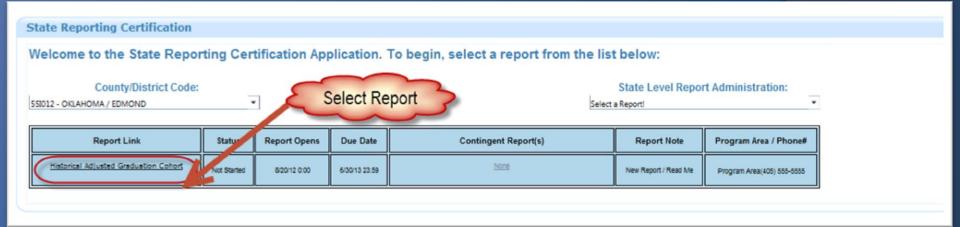






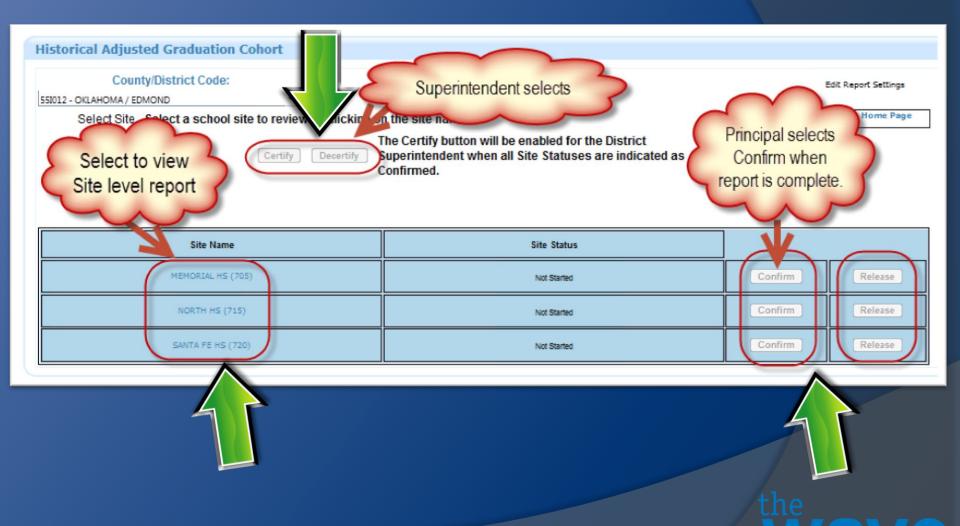




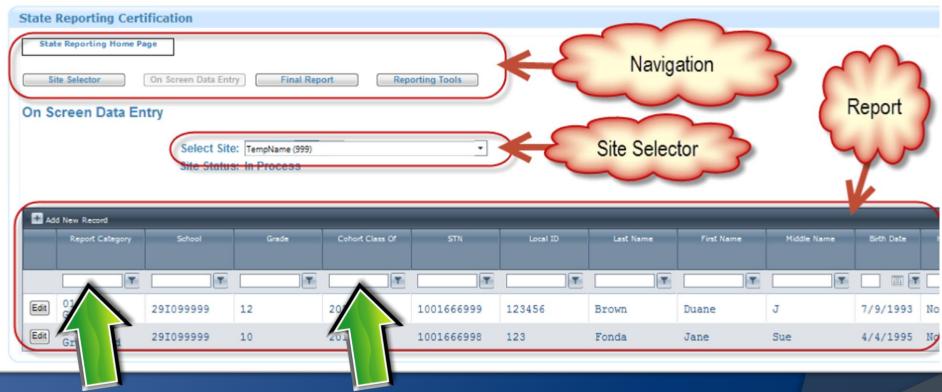












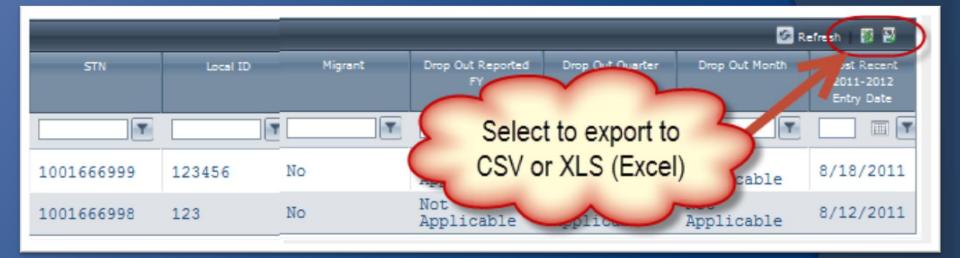




₫ Add	d New Record				NoFilter
	Report Category	School	Grade	1	Contains  DoesNotContain  StartsWith
	<b>T</b>		12		EndsWith EnvelTe
Edit	01 - Graduated	291099999	12	2012	EqualTo NotEqualTo
Edit	01 - Graduated	291099999	10	2012	GreaterThan LessThan
					GreaterThanOrEqualTo
					LessThanOrEqualTo
					Between
					NotBetween
					IsEmpty
				-	NotIsEmpty
					IsNull
					NotisNull

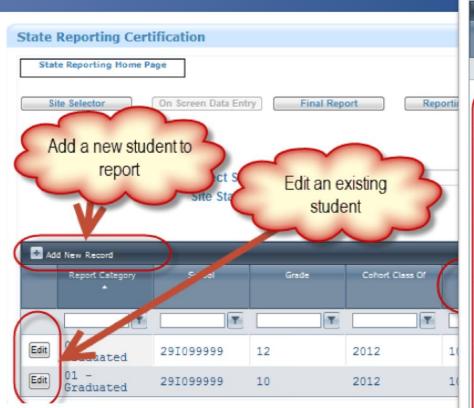


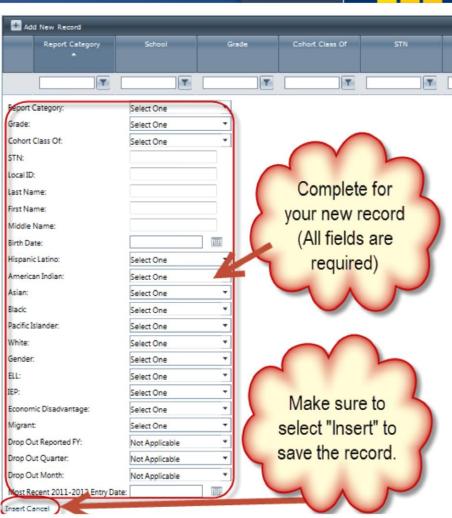






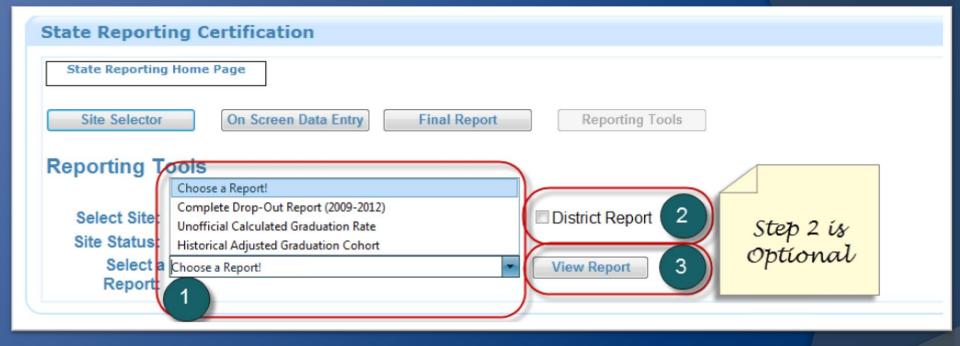












- Student History Report
- Drop Out Report FY2013
- Drop Out Report FY2014













# Questions





# Contact Information

#### Office of Student Information

John Kraman – john.kraman@sde.ok.gov Duane Brown – duane.brown@sde.ok.gov Susan Pinson – susan.pinson@sde.ok.gov Autumn Daves – autumn.daves@sde.ok.gov

SDE Help Desk 405.521.3301

