Arts Assessment Statewide Report

4

The second home and the

Oklahoma Standards in the Arts



- Visual Arts (Four Standards)
 - Language of Visual Art
 - Visual Art History and Culture
 - Visual Art Expression
 - Visual Art Appreciation

Oklahoma Standards in the Arts



General Music (Four Standards)

- Language of Music
- Music History and Culture
- Music Expression
- Music Appreciation

District Arts Assessment Reports

The annual report documents:

- The fine arts assessment strategies used by the district
- When the assessments were administered
- The number of students assessed
- The number of students that met the standards assessed
- The percentage of students that met the standards assessed

Oklahoma State Department of Education Priority Academic Student Skills (PASS) District Arts Assessment Report

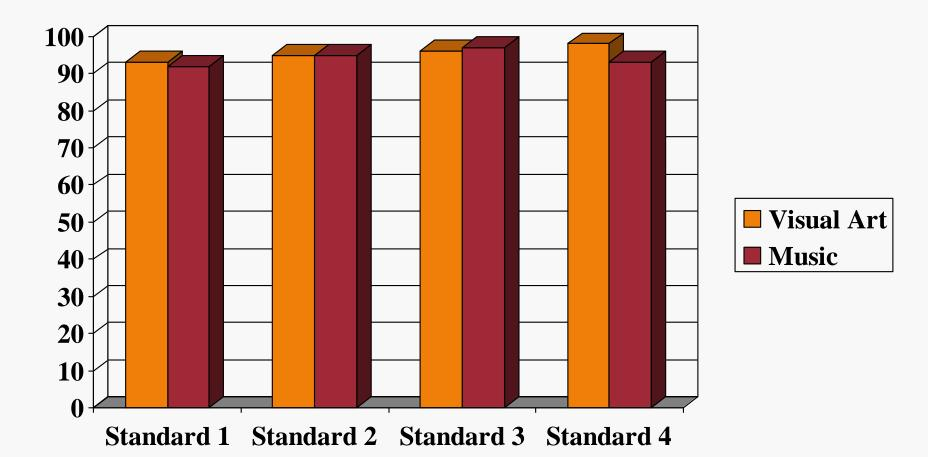
			onts	Assessed	nat Meet Standard Joents that Meet Standard Joents that Meet Standard + Type(S) of Assessments Administered
Grade 3	Date As	Number	of Students I	of Studer	Jdents the *Type(S) of Asses
Visual Art Standard 1: Language of Visual Art					
Visual Art Standard 2: Visual Art History and Culture					
Visual Art Standard 3: Visual Art Expression					
Visual Art Standard 4: Visual Art Appreciation					
Music Standard 1: Language of Music					
Music Standard 2: Music History and Culture					
Music Standard 3: Music Expression					
Music Standard 4: Music Appreciation					

District_____

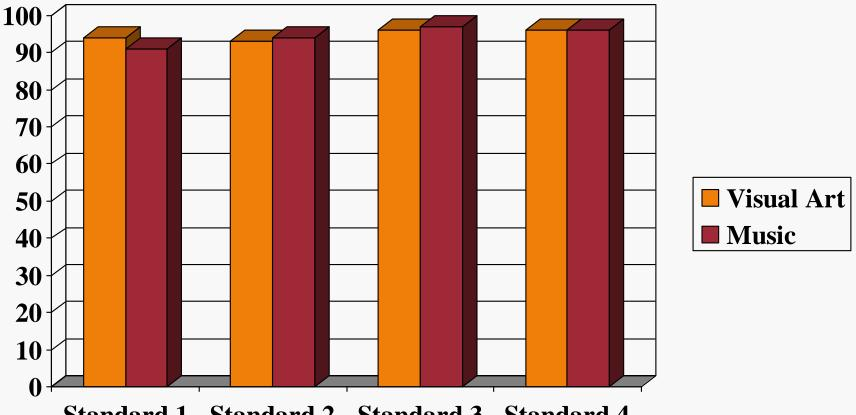
*Portfolio (PO), Performance (PE), Written Exam (WE), Class Grade (CG) or Other Printed Superintendent's Name_____

Superintendent's Signature_____

Grade 3	Number of Students Assessed	<i>Number of Students that Meet Standard</i>	% of Students that Meet Standard
Visual Art Standard 1: Language of Visual Art	31,436	29,359	93%
Visual Art Standard 2: Visual Art History and Culture	21,938	20,804	95%
Visual Art Standard 3: Visual Art Expression	34,032	32,733	96%
Visual Art Standard 4: Visual Art Appreciation	22,590	22,044	98%
Music Standard 1: Language of Music	31,307	28,711	92%
Music Standard 2: Music History and Culture	21,134	20,137	95%
Music Standard 3: Music Expression	33,050	31,911	97%
Music Standard 4: Music Appreciation	27,864	25,903	93%

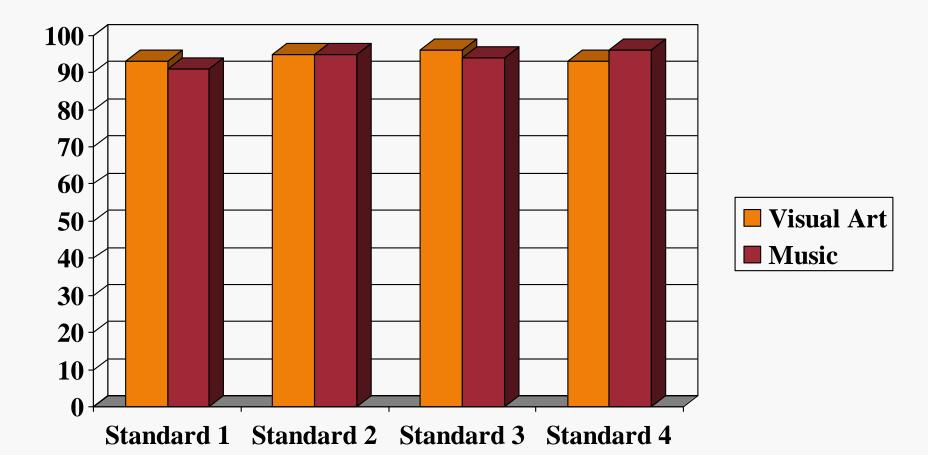


Grade 4	Number of Students Assessed	<i>Number of Students that Meet Standard</i>	% of Students that Meet Standard
Visual Art Standard 1: Language of Visual Art	30,954	29,070	94%
Visual Art Standard 2: Visual Art History and Culture	22,779	21,234	93%
Visual Art Standard 3: Visual Art Expression	31,888	30,757	96%
Visual Art Standard 4: Visual Art Appreciation	24,979	24,093	96%
Music Standard 1: Language of Music	30,269	27,538	91%
Music Standard 2: Music History and Culture	22,586	21,201	94%
Music Standard 3: Music Expression	31,379	30,302	97%
Music Standard 4: Music Appreciation	26,594	25,485	96%

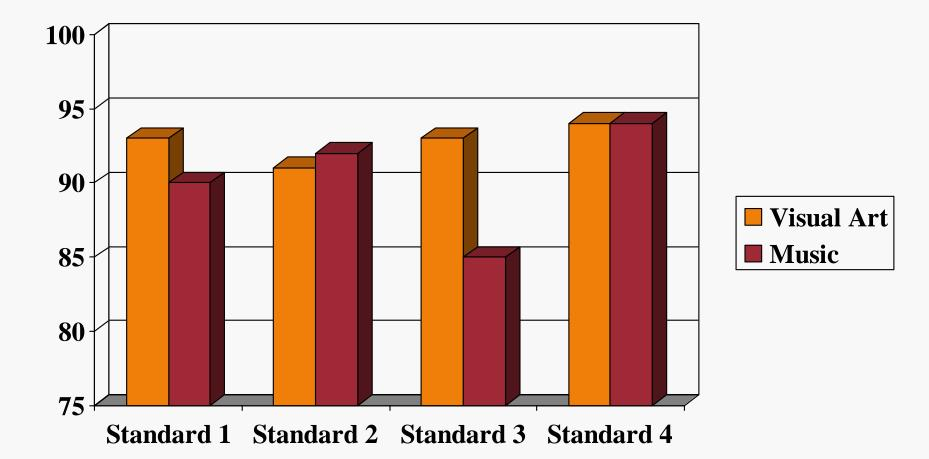


Standard 1 Standard 2 Standard 3 Standard 4

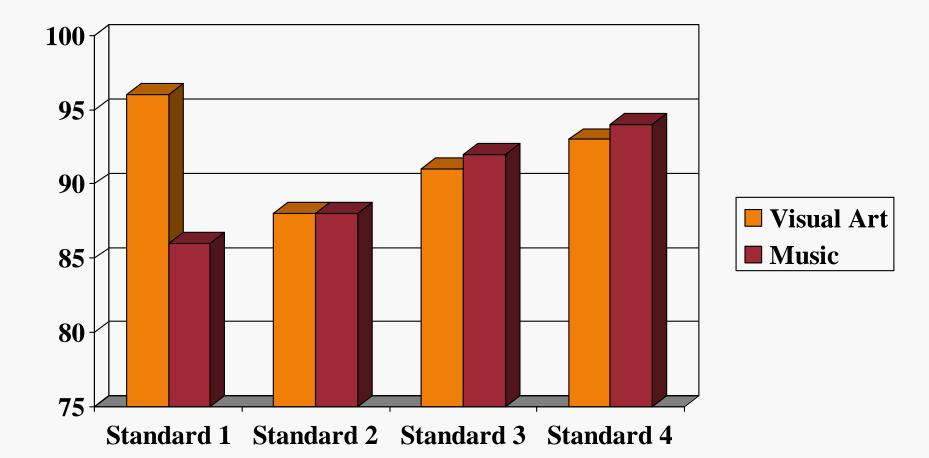
Grade 5	Number of Students Assessed	<i>Number of Students that Meet Standard</i>	% of Students that Meet Standard
Visual Art Standard 1: Language of Visual Art	31,087	29,062	93%
Visual Art Standard 2: Visual Art History and Culture	22,740	21,536	95%
Visual Art Standard 3: Visual Art Expression	33,377	31,896	96%
Visual Art Standard 4: Visual Art Appreciation	23,878	22,204	93%
Music Standard 1: Language of Music	20,704	19,626	91%
Music Standard 2: Music History and Culture	20,704	19,626	95%
Music Standard 3: Music Expression	31,990	30,209	94%
Music Standard 4: Music Appreciation	26,611	25,475	96%



Grade 6	Number of Students Assessed	<i>Number of Students that Meet Standard</i>	% of Students that Meet Standard
Visual Art Standard 1: Language of Visual Art	28,593	26,485	93%
Visual Art Standard 2: Visual Art History and Culture	21,678	19,816	91%
Visual Art Standard 3: Visual Art Expression	27,312	25,480	93%
Visual Art Standard 4: Visual Art Appreciation	23,083	21,761	94%
Music Standard 1: Language of Music	26,475	23,865	90%
Music Standard 2: Music History and Culture	21,805	19,954	92%
Music Standard 3: Music Expression	26,475	22,604	85%
Music Standard 4: Music Appreciation	25,798	24,220	94%



Grade 7	Number of Students Assessed	<i>Number of Students that Meet Standard</i>	% of Students that Meet Standard
Visual Art Standard 1: Language of Visual Art	26,708	25,748	96%
Visual Art Standard 2: Visual Art History and Culture	21,040	18,535	88%
Visual Art Standard 3: Visual Art Expression	24,495	22,203	91%
Visual Art Standard 4: Visual Art Appreciation	21,718	20,216	93%
Music Standard 1: Language of Music	24,181	21,422	89%
Music Standard 2: Music History and Culture	19,597	17,267	88%
Music Standard 3: Music Expression	20,877	19,308	92%
Music Standard 4: Music Appreciation	24,763	23,256	94%



Grade 8	Number of Students Assessed	<i>Number of Students that Meet Standard</i>	% of Students that Meet Standard
Visual Art Standard 1: Language of Visual Art	24,795	22,259	90%
Visual Art Standard 2: Visual Art History and Culture	20,133	17,539	87%
Visual Art Standard 3: Visual Art Expression	24,087	22,061	92%
Visual Art Standard 4: Visual Art Appreciation	21,427	19,844	93%
Music Standard 1: Language of Music	23,120	19,992	86%
Music Standard 2: Music History and Culture	18,506	16,012	87%
Music Standard 3: Music Expression	21,125	19,147	91%
Music Standard 4: Music Appreciation	24,002	22,391	93%

