Oklahoma Public Schools:

Fast Facts 2016-2017



School Structure

NUMBER OF DISTRICTS

CHARTER SCHOOL SITES

1.787 **NUMBER OF SCHOOLS** **ELEMENTARY SCHOOLS**

MIDDLE SCHOOLS

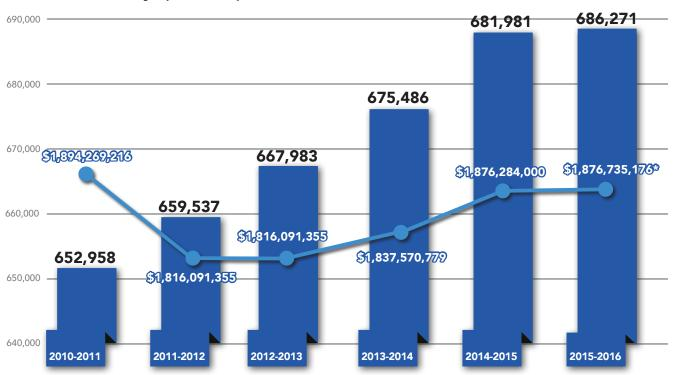
JUNIOR HIGH SCHOOLS

HIGH SCHOOLS

Total Financial Support of Public Schools (Formula) and Average Daily Membership (ADM)

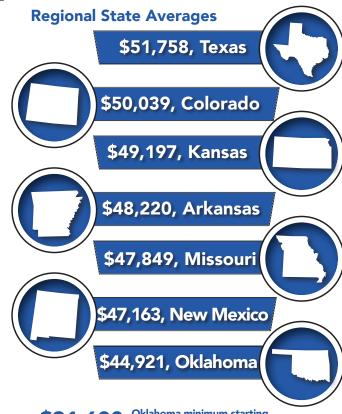
FY 2015 Sources of Funding (OCAS)





Teacher Compensation





\$31,600

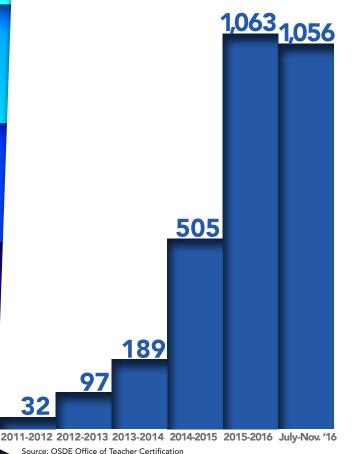
Oklahoma minimum starting salary for new teacher

\$34,000

Oklahoma minimum starting salary for new teacher with doctorate

(Oklahoma minimum salaries have not increased since 2008)

Emergency Teacher Certifications



5 Largest Districts by enrollment

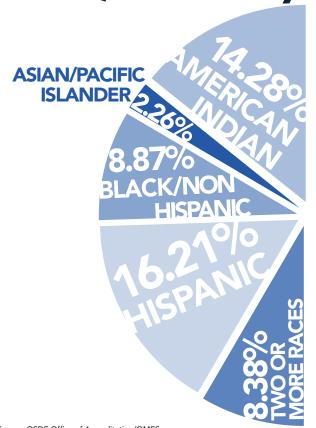


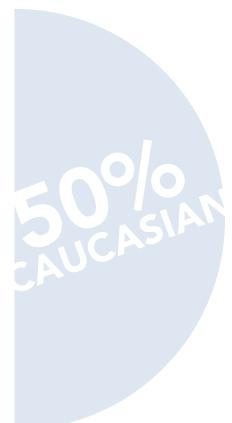




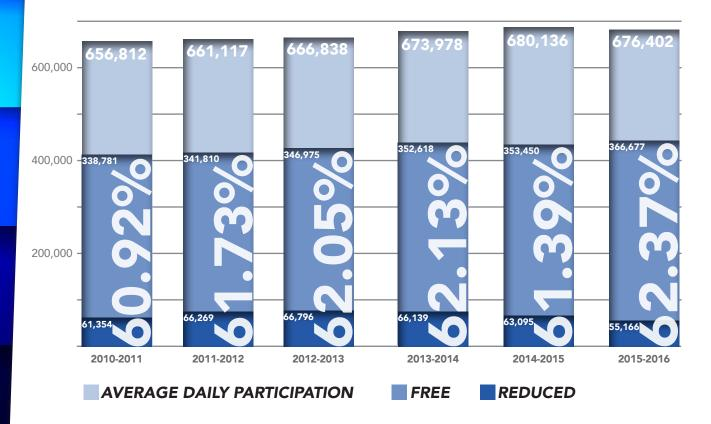
PUTNAM CITY 19,365

Statewide Enrollment by Race/Ethnicity 2015-2016



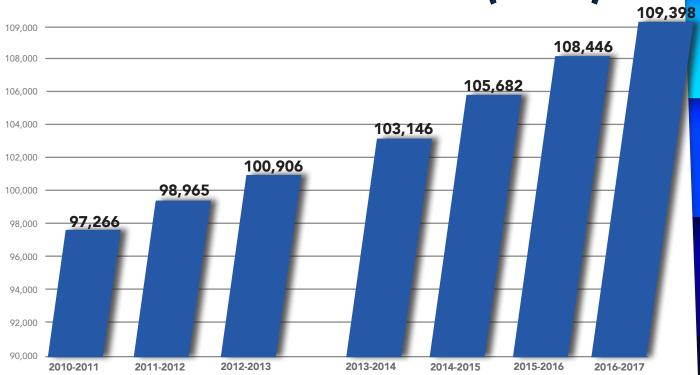


Students Eligible for Free and Reduced Lunch

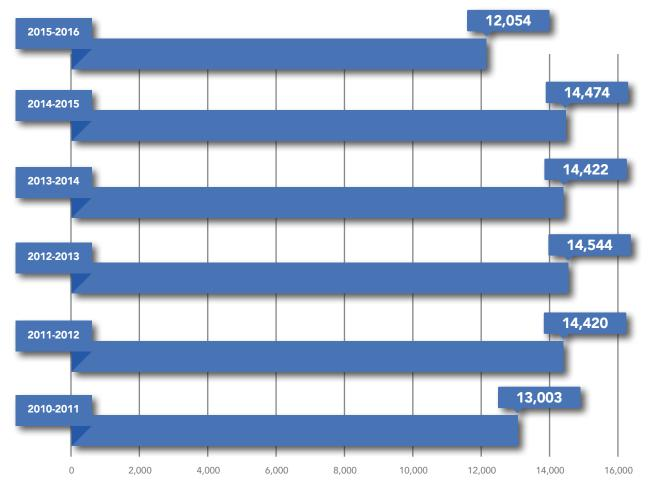


Source: OSDE Office of Child Nutrition

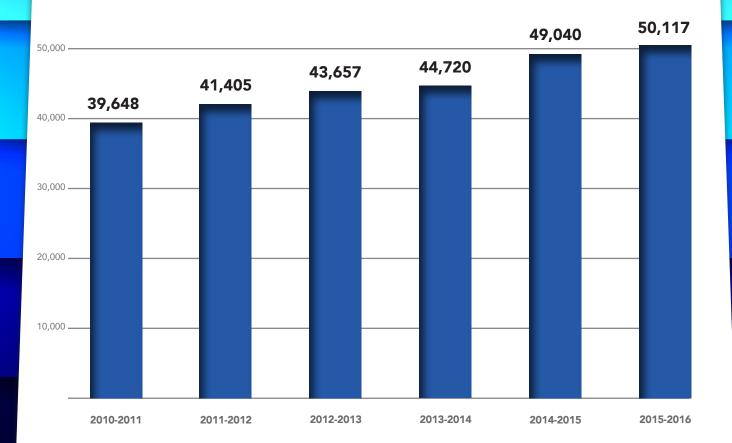
Students with Individualized Education Plans (IEPs)



Students in Alternative Education

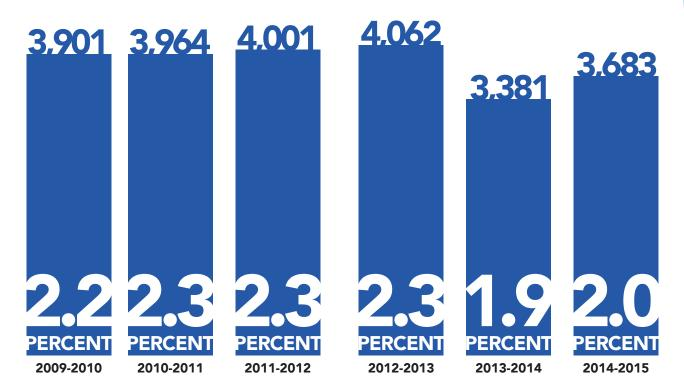


PreK-12 English Learners (EL)



Source: OSDE Office of Instruction/USDE

Student Dropout Rates



Source: OSDE Student Dropout Report

Academic Measurements

2015 NAEP Results

Fourth-Grade Math

84% Scored Basic or Higher. Of those...



Eighth-Grade Math

67% Scored Basic or Higher. Of those...



Fourth-Grade Reading

71% Scored Basic or Higher. Of those...



Eighth-Grade Reading

76% Scored Basic or Higher. Of those...



Fourth-Grade Science

79% Scored Basic or Higher.
Of those...



Eighth-Grade Science

66% Scored Basic or Higher. Of those...



2015 scale scores up **5** points, one of only **13** states/jurisdictions to show significant growth

Number of AP exams taken in 2016:

28,471

3.8 percent growth over 2015

Total number of AP test-takers in 2016:

16,495

3.5 percent growth over 2015

Statewide Graduation Rates



2012



2013





Pre-K Program Participation



Percentage of Oklahoma four-year-olds enrolled in public Pre-K programs



Percentage of Oklahoma districts with a public Pre-K program



Districts that offer a Pre-K program through a collaboration with private providers, Head Start, churches, tribes, universities, nursing homes and technology centers

Source: OSDE Office of Accountability

Source: OSDE Office of Instruction

By the Numbers

In 2016:

the Oklahoma Composite ACT score was **20.4** with **82%** of Oklahoma graduating seniors from the Class of 2016 tested



the National Average Composite ACT score was 20.8

Source: ACT

26

In 2014-2015, the OSDE Teacher **Certification Section:**

printed **27,479** certificates



- processed **22,909** fingerprints
- served **8,258** walk-in applicants



In 2014-2015, Regional Accreditation Officers:

 traveled 204,908 miles visiting schools



Between July and December 2015, the Office of School Support:

 traveled **34,520** miles visiting schools



• visited 493 public schools

Between July 2015 and January 2016, the Office of Curriculum & Instruction:

- gave 197 presentations
- conducted 48 professional development trainings



Source: OSDF

In Fiscal Year 2016, Oklahoma public schoolchildren were served:

• **45,887,686** free lunches



• **27,332,283** free breakfasts

73,219,969 total free meals

• **5,644,502** reduced-price lunches

2,687,119 reduced-price breakfasts



- 8,331,621 total reduced-price meals
- 81,551,590 free and reduced-price meals

28



Since the 2010-2011 school year:

 26.4 percent of student growth has been students who qualify as English Learners (EL).



For the 2016-2017 school year:

• There are more than **83,000**



FTEs (full-time equivalents) in Oklahoma public schools, including

41,003 teachers. Nearly **13,000** of the certified



FTEs have 20 or more years' experience. More than 7,000 have 25 or more years' experience.

Source: OSDE

Contact Us

Accountability

(405) 522-5169

Accreditation

(405) 521-3333

Alternative Education

(405) 522-0276

Assessment

(405) 521-3341

Child Nutrition

(405) 521-3327

Communications

(405) 521-6647

Instruction

(405) 521-4287

Special Education

(405) 521-3351

State Aid

(405) 521-3460

Teacher Certification

(405) 521-3337

Oliver Hodge Building 2500 North Lincoln Boulevard Oklahoma City, OK 73105

> Phone: (405) 521-3301 Fax: (405) 521-6938 http://sde.ok.gov/



This publication is printed and issued by the Oklahoma State Department of Education as authorized by Superintendent Joy Hofmeister. Two hundred copies have been prepared and distributed. Copies have been deposited with the Publications Clearinghouse of the Oklahoma Department of Libraries. This publication is located online at sde.ok.gov and has been submitted in compliance with Section 3-114 of Title 65 of the Oklahoma Statutes.



JOY HOFMEISTER—
STATE SUPERINTENDENT of PUBLIC INSTRUCTION