OKLAHOMA School testing program test blueprint and item specifications Grade 6 Mathematics



TABLE OF CONTENTS

Oklahoma School Testing Program1
Grade 6 Mathematics Test
Purpose
Assessments According to the Oklahoma ESSA Plan
Test Structure, Format, and Scoring 2
Test Alignment with Oklahoma Academic Standards (OAS)
Test Blueprint
Depth-of-Knowledge Assessed by Test Items 4
Universal Design for Learning (UDL) Considerations
Test Administration Details
Online Administration
Paper Administration
Estimated Testing Time 5
Item Specifications
Introduction
Multiple-Choice Item Specifications
Technology-Enhanced Item Specifications
Stimulus Materials
General Considerations—Oklahoma School Testing Program
Considerations Specific to the Grade 6 Mathematics Test
Overview of Item Specifications
Standards & Sample Items
OAS Strand—Number & Operations (N): Standard 6.N.1 10
OAS Strand—Number & Operations (N): Standard 6.N.2
OAS Strand—Number & Operations (N): Standard 6.N.3
OAS Strand—Number & Operations (N): Standard 6.N.4
OAS Strand—Algebraic Reasoning & Algebra (A): Standard 6.A.1
OAS Strand—Algebraic Reasoning & Algebra (A): Standard 6.A.2
OAS Strand—Algebraic Reasoning & Algebra (A): Standard 6.A.3
OAS Strand—Geometry & Measurement (GM): Standard 6.GM.1
OAS Strand—Geometry & Measurement (GM): Standard 6.GM.2
OAS Strand—Geometry & Measurement (GM): Standard 6.GM.3
OAS Strand—Geometry & Measurement (GM): Standard 6.GM.4
OAS Strand—Data & Probability (D): Standard 6.D.1 64
OAS Strand—Data & Probability (D): Standard 6.D.2 67

cognia

Developed and published under contract with the Oklahoma State Department of Education by Cognia, 9115 Westside Parkway, Alpharetta, GA 30009. Copyright © 2023 by the Oklahoma State Department of Education. All rights reserved. Only State of Oklahoma educators and citizens may copy, download, and/or print this document, located online at <u>oklahoma.onlinehelp.cognia.org</u>. Any other use or reproduction of this document, in whole or in part, requires written permission of the Oklahoma State Department of Education and the publisher. All brand and product names found in this publication are the trademarks of their respective owners.

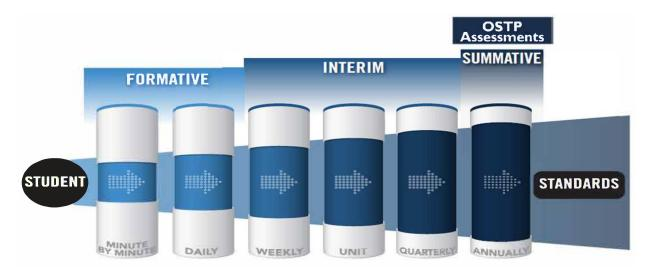
Grade 6 Mathematics Test

Purpose

A robust assessment system is predicated upon the knowledge that no one assessment is able to provide answers to all questions affecting instructional decisions. An assessment system utilizes different types of assessment to gather multiple pieces of evidence to provide timely, relevant, actionable, and reliable information about what students know and can do relative to a set of standards.

Assessments According to the Oklahoma ESSA Plan

According to page 48 of the Oklahoma ESSA Consolidated State Plan, Oklahoma recognizes that a **robust assessment system** is tied closely to students' learning and teachers' instructional practices by valuing and promoting **local**, **classroom-based formative assessments** that help make **student learning visible**. At the same time, that system should provide a **strong summative assessment** program that fits as a component within a multifaceted state, district, and school accountability system.



The OSDE supports an assessment system by working with Oklahoma educators and stakeholders to:

- Ensure that state and federally required annual summative assessments delivered through the Oklahoma School Testing Program (OSTP) are effective and meaningful to families, districts, educators, and members of the community;
- Develop instructional resources to support local formative and interim assessments through the curriculum frameworks projects and assessment guidance toolkit; and
- Build and deliver professional learning through face-to-face and web-based resources to support local assessment needs and interpretation of state assessment data.

Annual assessments delivered through the OSTP are aligned to the Oklahoma Academic Standards and can therefore provide point-in-time data for programmatic and curricular decisions by supporting criterion-referenced interpretations at appropriate levels and grain size (e.g., grade, student group, teacher, building/district administrator, state). Standards-based formative and interim assessments conducted at the local level can provide additional information and evidence of learning at a smaller grain size to inform instructional decisions made at the student and classroom level.

While state summative assessments are only one measure of what students know and can demonstrate, having Oklahoma students take OSTP assessments:

- ✓ Helps students, their families, and the public know how students have grown over time and how they are performing relative to the standards, their peers in Oklahoma, and the nation;
- ✓ Enables teachers to see how their students are performing against grade-level expectations communicated through the Performance Level Descriptors (PLDs) to support evaluation and enhancement of curriculum and programs for the next school year;
- ✓ Provides a standardized and reliable measure for school/district leaders, the state, policymakers, and the public to determine how well a system is meeting the goals of helping every child grow along a continuum to prepare them for careers, college, and life; and
- ✓ Provides comparable information and data to inform continuous improvement of a system and appropriately support federal and state accountability decisions.

Test Structure, Format, and Scoring

The Grade 6 Mathematics test will consist of 50 operational items and 10 field-test items, written at a reading level about two grade levels below a Grade 6 audience. The total 60 items will be divided into two test sections.

Each item is scored as correct or incorrect. Only the 50 operational items contribute to a student's scaled score on the test. Correct and incorrect field test-items do not contribute to a student's score.

The student's test performance is converted to a scaled score using item response theory (IRT).

Test Alignment with Oklahoma Academic Standards (OAS)

Criteria for Aligning the Test with the Oklahoma Academic Standards Content Strands and Standards

1. Categorical Concurrence

The test is constructed so that there are at least six items measuring each OAS strand. The number of items, six, is based on estimating the number of items that could produce a reasonably reliable estimate of a student's mastery of the content measured.

2. Range-of-Knowledge Correspondence

The test is constructed so that every standard for each OAS strand has at least one corresponding assessment item.

3. Source of Challenge

Each test item is constructed in such a way that the major cognitive demand comes directly from the targeted OAS strand or standard being assessed, not from specialized knowledge or cultural background that the test-taker may bring to the testing situation.

OKLAHOMA SCHOOL TESTING PROGRAM TEST BLUEPRINT MATHEMATICS GRADE 6

This blueprint describes the content and structure of an assessment and defines the ideal range of test items by standard of the **Oklahoma Academic Standards (OAS)**.

IDEAL PERCENTAGE OF ITEMS	STRANDS AND STANDARDS
38-42%	 NUMBER AND OPERATIONS 6.N.1 Number Sense of Integers and Rational Numbers 6.N.2 Addition and Subtraction of Integers 6.N.3 Ratios 6.N.4 Multiplication and Division of Rational Numbers
20-24%	 ALGEBRAIC REASONING AND ALGEBRA 6.A.1 Algebraic Representations 6.A.2 Algebraic Expressions 6.A.3 Equations and Inequalities
22–26%	 GEOMETRY AND MEASUREMENT 6.GM.1 Congruency and Symmetry of Transformations 6.GM.2 Area of Squares, Parallelograms, and Triangles 6.GM. 3 Angle Relationships on Intersecting Lines and Triangle Angles 6.GM.4 Units of Measure and Unit Conversions
12–16%	 DATA AND PROBABILITY • 6.D.1 Data Interpretation and Analysis • 6.D.2 Probability
100%	TOTAL: 50 ITEMS

Standards will be assessed using a combination of multiple choice items; some are linked with a common stimulus and some are technology-enhanced items.

Reporting category names are taken from the Strands and Standards named in the OAS-Mathematics.

(Please note this blueprint does not include items that may be field-tested)



OKLAHOMA STATE DEPARTMENT OF EDUCATION

Depth-of-Knowledge Assessed by Test Items

The Grade 6 test will approximately reflect the following "depth-of-knowledge (DOK)" distribution of items:

Depth-of-Knowledge	Percent of Items
Level 1–Recall	15-25%
Level 2–Skills/Concept	65-75%
Level 3–Strategic Thinking	10-20%

DOK Ranges are based on the DOK of the OAS. The standards increase grade-level expectations and rigor, and set expectations for students to be college- and career-ready.

- Level 1 (Recall and Reproduction) requires the student to recall facts, terms, definitions, or simple procedures, perform simple algorithms or apply formulas. One-step, well-defined, or straight algorithmic procedures should be included at this level.
- Level 2 (Skills and Concepts) requires the student to make some decisions as to how to approach the problem or activity. Level 2 activities include making observations and collecting data; classifying, comparing, and organizing data; and organizing and displaying data in tables, charts, and graphs.
- Level 3 (Strategic Thinking) requires reasoning, planning, using evidence, and a higher level of thinking. Level 3 activities include making conjectures, drawing conclusions from observations, citing evidence and developing a logical argument for concepts, explaining phenomena in terms of concepts, and using concepts to solve nonroutine problems.

Note: These descriptions are adapted from Review Background Information and Instructions, Standards and Assessment Alignment Analysis, CCSSO TILSA Alignment Study, May 21–24, 2001, Version 2.0. For an extended description of each depth-of-knowledge level, see the web site at <u>sde.ok.gov/sites/default/files/documents/files/Math%20WebbAlign_DOK_Summary_Table.pdf</u>.

Universal Design for Learning (UDL) Considerations

Universal Design for Learning (UDL), as applied to assessments, is a framework that provides flexibility in the way information is presented and in the ways students demonstrate knowledge and skills. This reduces barriers while maintaining high expectations for all students, including students with disabilities and students who are limited English proficient. In the Oklahoma Grade 6 tests, items and instructions have been designed to provide maximum readability, comprehensibility, and legibility for all students. This includes such design aspects as reducing the language load in content areas other than Language Arts, increasing the font size, displaying fewer items per page, and boxing the items to assist visual focus.

Test Administration Details

Online Administration

Test questions will be presented one at a time.

Answers may be selected by using the mouse to click on the radio button to the left of the answer choice.

Navigation buttons appear at the bottom of the page for each question. For longer items, a scroll bar will appear on the right-hand side of the window to allow scrolling through the answer choices.

Tools (including a <u>calculator</u> on the Grade 6 Mathematics assessment) appear at the bottom of the screen/page to aid in answering questions.

Students will be able to use scratch paper for all online assessments. This paper must be collected and destroyed by the test administrator immediately following the test. The test administrator must not look at what the student has written on the scratch paper.

Paper Administration

Paper/pencil testing is used only as a testing accommodation. In the paper/pencil test booklet, any technology-enhanced items that appear in the online test form will be replaced by equivalent multiple-choice items that target the same constructs.

Students will be able to use scratch paper or blank grid paper for the paper Grade 6 Math test. This paper must be collected and destroyed by the test administrator immediately following the test. The test administrator must not look at what the student has written on the scratch paper.

Estimated Testing Time

This section appears in all of the test specification documents and is provided to give the reader a general sense of the overall testing program at this particular grade level.

Each Grade 6 test is meant to be administered in two sessions within one day with a break given between sessions or on consecutive instructional days. Estimated time for scheduling purposes is given in the table below.

Grade 6 Mathematics Estimated Online	lesting Time
Distributing login information	Approximately 5 minutes
Test instructions/tutorial and reviewing sample items	Approximately 15 minutes
Total:	Approximately 20 minutes
Administering Section 1 of the G6 Mathematics Online Test	Approximately 40 minutes
Administering Section 2 of the G6 Mathematics Online Test	Approximately 40 minutes

Introduction

The test will consist of a combination of multiple-choice and technology-enhanced items.

Most stems are positively worded—avoiding the use of the word "not." If a negative is required, it is emphasized (e.g., if a bag has the same number of red, blue, and black marbles, what is the probability that a marble randomly selected from the bag is **not** red?).

Multiple-Choice Item Specifications

- All items must clearly indicate what is expected in a response and direct students to focus on their responses.
- Each multiple-choice item has a stem (question, statement, and/or graphic component) and four answer options—the correct answer and three distractors. Distractors will be developed based on the types of errors students are most likely to make.
- Multiple-choice item stems ask a question or pose a clear problem so that students will know what to do before looking at the answer choices. Students should not need to read all answer choices before knowing what is expected. A stem will seldom include an incomplete sentence.

Technology-Enhanced Item Specifications

- Technology-Enhanced Items (TEIs) should be used to more authentically address some aspects of the OAS performance expectations and/or provide more opportunity for students to construct rather than select their response.
- For each TEI, the interaction type used is that which is the most appropriate and enhancing to the construct to be measured.
- Each TEI is structured to contain the question (content) first followed by directions for how to complete the interaction in that item. Consistent style and language are used in these directions (e.g., "Drag the pictures," "Click the object," etc.).

In summary, Grade 6 test items assess whether students understand algebraic concepts and procedures, whether they can communicate their understandings effectively in mathematical terms, and whether they can approach problems and develop viable solutions.

Stimulus Materials

Stimulus materials are the tables, charts, graphs, passages, and illustrations students must use in order to respond to items. The following characteristics are necessary for stimulus materials:

- 1. A stimulus that gives information must precede a question or a set of questions.
- 2. When students are given information to evaluate, they should know the question and the purpose of the information.
- 3. Passages, graphics, tables, etc., provide sufficient information for assessment of multiple objectives.
- 4. Stimulus materials for a set of items may be a combination of multiple stimuli.
- 5. Information in stimulus materials is based on situations students would encounter in or beyond school.
- 6. For conceptual items, stimulus materials are necessary but not conceptually sufficient for student response.

7. There is a balance of graphic and textual stimulus materials within a test form. Approximately 50 percent of the items will have appropriate pictorial or graphical representations. Graphs, tables, or figures are clearly associated with their intended items. The stimulus and question will appear on the screen at the same time.

General Considerations-Oklahoma School Testing Program

- 1. Items deal with issues and details that are of consequence in the stimulus and central to students' understanding and interpretation of the stimulus.
- 2. Test items are varied and address all OAS standards listed in the Test Blueprint.
- 3. To the greatest extent possible, no item or response choice clues the answer to any other item.
- 4. All items reviewed and approved by the Oklahoma Item Review Committee are assigned an OAS strand, standard, and/or objective. The Test Blueprints and score reports reflect the degree to which each OAS strand and standard is represented on the test.
- 5. Test items are tied closely and particularly to the stimuli from which they derive, so that the impact of outside (prior) knowledge, while never wholly avoidable, is minimized.
- 6. Each multiple-choice item contains a question and four answer options, only one of which is correct. Correct answers will be approximately equally distributed among answer options.
- 7. Distractors adopt the language and sense of the material in the stimuli so that students must think their way to the correct answer rather than simply identify incorrect responses by virtue of a distractor's obviously inappropriate nature.
- 8. Distractors should always be plausible (but, of course, incorrect) in the context of the stimulus. Students should not be able to rule out a wrong answer or identify a correct response solely because it looks different from the other answer choices.
- 9. Order of presentation of item types is dictated by logic (chronological, spatial, etc.).
- 10. Items are worded precisely and clearly. The better focused an item, the more reliable and fair it is certain to be, and the more likely all students will understand it in the same way.
- 11. The range of items measuring an OAS standard consisting of more than one skill will provide a balanced representation of those skills.
- 12. Items should be focused on what all students should know and be able to do as they complete their Grade 6 coursework.
- 13. The responses "Both of the above," "All of the above," "None of the above," and "Neither of the above" will not be used.
- 14. The material presented is balanced, culturally diverse, well written, and of interest to Grade 6 test level students. The stimuli and items are fairly presented in order to gain a true picture of students' skills.
- 15. Across all forms, a balance of gender and active/passive roles by gender is maintained.
- 16. Forms attempt to represent the ethnic diversity of Oklahoma students.
- 17. Approved calculators and the provided formula sheet may be used on the Grade 6 Mathematics test. No other resource materials may be used by students during the test. The calculator policy and formula sheet can be found at <u>sde.ok.gov/documents/ostp-accommodation-manuals-companion-documents.</u>

- 18. Accommodations, designated features embedded in the online testing platform, and paperbased test formats are available for students with an indicated need per their IEP or 504 Plan.
- 19. The stimuli avoid subject matter that might prompt emotional distress on the part of the students.
- 20. Permission to use stimuli from copyrighted material is obtained as necessary by testing vendor.

Considerations Specific to the Grade 6 Mathematics Test

It is necessary to create test items that are reliable, fair, and targeted to the Oklahoma Academic Standards listed on the following pages. There are some general considerations and procedures for effective item development.

These considerations include, but are not limited to, the following:

- 1. Each test form contains items assessing all content standards.
- 2. Test items that assess each standard are not limited to one particular type of response format.
- 3. Test questions attempt to focus on content that is authentic and that Grade 6 level students can relate to and understand.
- 4. Test items are worded precisely and clearly. The better focused an item, the more reliable and fair it is likely to be, and the more likely all students will understand what is required of them.
- 5. All items are reviewed to eliminate language that shows bias or that would otherwise likely disadvantage a particular group of students. That is, items do not display unfair representations of gender, race, ethnicity, disability, culture, or religion; nor do items contain elements that are offensive to any such groups.
- 6. Items are written so that calculations are kept to a minimum, and numbers are selected to minimize the time spent on computations.
- 7. All test items and answer choices have appropriate labels and units.
- 8. Most graphs are placed on a gray grid, with the *x* and *y*-axes labeled and marked.

All items developed using these specifications are reviewed annually by Oklahoma educators and approved by the Oklahoma State Department of Education. The distribution of newly developed items is based on difficulty, cognitive ability, percentage of art/graphics, and grade-level appropriateness as determined by an annual Item Development Plan approved by the Oklahoma State Department of Education.

Overview of Item Specifications

For each OAS strand, item specifications are organized under the following headings:

- OAS Strand
- OAS Standard
- OAS Objectives
- Item Specifications
 - a. Emphasis
 - b. Stimulus Attributes
 - c. Format
 - d. Content Limits
 - e. Primary Process Standard(s)
 - f. Distractor Domain
 - g. Sample Test Items

The headings "OAS Strand" and "OAS Standard" state the OAS strand followed by the OAS standard being measured in the mathematics section of the Oklahoma Academic Standards document.

For each standard, the information under the heading "Item Specifications" highlights important points about a test item's emphasis, format, content limits, and distractor domain. Sample test items are provided with each strand to illustrate these specifications. Although it is sometimes possible to score single items for more than one concept, all items in these tests are written to address a single objective as the primary concept.

<u>Note:</u> With the exception of content limits, the Item Specifications offer suggestions of what might be included and do not provide an exhaustive list of what can be included. For this reason, Item Specifications are only meant to be a supplemental resource for classroom instruction.

In addition, the sample test items are not intended to be definitive in nature or construction—the stimuli and the test items that follow them may differ from test form to test form, as may their presentations. Sample test items are not intended to predict a student's performance on the actual test, but rather to allow students to familiarize themselves with the item types and formats that they may see on the test.

OAS STRAND-NUMBER & OPERATIONS (N): STANDARD 6.N.1

OAS STANDARD	6.N.1	Read, write, and represent rational numbers expressed as integers, fractions, decimals, percents, and ratios; use these representations in real-world and mathematical situations.
0AS 0BJECTIVES	6.N.1.1 6.N.1.2	Use manipulatives and models (e.g., number lines) to determine positive and negative numbers and their contexts, identify opposites, and explain the meaning of 0 (zero) in a variety of situations. Compare and order positive rational numbers, represented in various forms, or integers using the symbols <, >, and =.
AS (6.N.1.3	Explain that a percent represents parts "out of 100" and ratios "to 100."
0	6.N.1.4	Determine equivalencies among fractions, mixed numbers, decimals, and percents.
ITEM SPECIFICATIONS	oth De: De: ma De: ma De: De: in 1 De: De: Stimulus At Tes nut	monstrate the ability to represent integers with counters and on a number line and her models. monstrate the ability to represent rational numbers on a number line. monstrate a working knowledge of the concepts of opposites, direction, and gnitude. monstrate the ability to use integers and rational numbers in real-world and thematical situations. monstrate the ability to explain the meaning of zero in real-world situations. monstrate a working knowledge of positive and negative integers to solve problems mathematical and real world contexts. monstrate the ability to convert, compare, and order rational numbers or integers. monstrate the ability to convert between a fraction, mixed numbers, a decimal, and a cent to solve a problem. monstrate an understanding of percent and what it represents. tributes: st items may include illustrations of the following: graphs, charts, coordinate graphs, mber lines, balances, rulers, thermometers, calculator displays, tables, data sets; line, c, and circle graphs; other diagrams, 10 x 10 grids, 1000's blocks, and fraction strips.

OAS STRAND-NUMBER & OPERATIONS (N): STANDARD 6.N.1

Format:

- Represent integers with counters and on a number line
- Represent rational numbers on a number line
- Communicate the concepts of opposites, direction, and magnitude
- Identify and compare representations of positive and negative integers in real-life contexts, explaining the meaning of 0 in each situation
- Convert between and among numerical representations of decimals, fractions, and percents
- Compare and order two or more decimals, fractions, or percents
- Explain how a percent represents parts "out of 100" and ratios "to 100"
- Write positive integers as products of factors
- Items may include fractions with different denominators

Content Limits:

- Limit integers to 4 digits
- Limit integers and rational numbers to decimals, fractions, percents, and ratios
- Limit fractions to halves, thirds, fourths, fifths, sixths, eighths, tenths, and twelfths
- Limit decimals to 1000ths place
- Limit percents to up to and including 100 percent
- Limit real-world and mathematical contexts to age appropriate situations

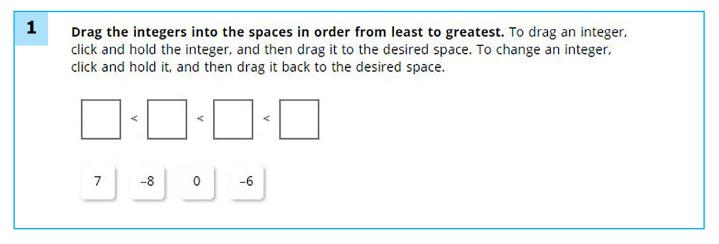
Primary Process Standards:

- Develop Strategies for Problem Solving
- Develop the Ability to Communicate Mathematically
- Develop Mathematical Reasoning
- Develop a Deep and Flexible Conceptual Understanding
- Develop the Ability to Make Conjectures, Model, and Generalize

Distractor Domain:

- Common errors
- Incorrect comparisons
- Misidentification of integers
- Incorrect procedures
- Computational errors
- Misunderstanding of mathematical symbols

TEM SPECIFICATIONS



Standard: 6.N.1.2 Compare and order positive rational numbers, represented in various forms, or integers using the symbols <, >, and =.

Depth-of-Knowledge: 1

This item is a DOK 1 because it requires the student to complete a simple procedure, ordering numbers from smallest to largest.

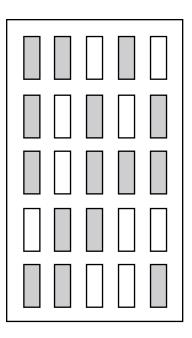
Sample Distractor Rationales: Correct

-8 < -6 < 0 < 7Incorrect 0 < -6 < 7 < -8The student ignored the negative signs.

-6 < -8 < 0 < 7

The student knew that the negative numbers were smaller, but didn't know how to order -6 and -8.

2 The office building shown has shaded windows for the rooms in which the lights are turned off.



What portion of the rooms have their lights turned off?

A $\frac{2}{3}$ **B** $\frac{3}{4}$ **C** 15% **D** 60%

Standard: 6.N.1.4 Determine equivalencies among fractions, mixed numbers, decimals, and percents.

Depth-of-Knowledge: 2

This item is a DOK 2 because it requires the student to find the number of rooms with lights turned off and then express this as a fraction.

- A. The student saw that on the top or bottom floor there are 2 unshaded windows and 3 shaded windows.
- B. Balance distractor
- C. The student found the number of shaded windows, 15, and thought this meant 15%.
- D. Correct. The student demonstrated an ability to determine equivalency among a fraction and a percent to solve a problem.

OAS	STRAND-	-NUMBER & OPERATIONS (N): STANDARD 6.N.2
OAS STANDARD	6.N.2	Read, write, and model whole-number and integer operations to solve problems.
	6.N.2.1	Estimate solutions for integer addition and subtraction of problems in order to assess the reasonableness of results.
	6.N.2.2	Illustrate addition and subtraction of integers using a variety of representations.
lives	6.N.2.3	Add and subtract integers in a variety of situations; use efficient and generalizable procedures including but not limited to standard algorithms.
0AS 0BJECTIVES	6.N.2.4	Identify and represent patterns with whole-number exponents and perfect squares. Evaluate powers with whole-number bases and exponents.
DAS 0	6.N.2.5	Factor whole numbers and express prime and composite numbers as a product of prime factors with exponents.
0	6.N.2.6	Determine the greatest common factors and least common multiples. Use common factors and multiples to calculate with fractions, find equivalent fractions, and express the sum of two-digit numbers with a common factor using the distributive property.
ITEM SPECIFICATIONS	add De in : De illu Idde Ev De Stimulus Ad Tes dep and Format: Ass sult Sel int Us Fac Fir Us fra	monstrate an ability to assess the reasonableness of results of estimated solutions to dition and subtraction of integers problems. monstrate a working knowledge of positive and negative integers to solve problems mathematical and real-world contexts. monstrate the ability to represent addition and subtraction of integers through istration. monstrate the ability to represent addition and subtraction of integers through istration. antify and represent patterns with exponents and perfect squares. aluate powers with whole-number bases and exponents. monstrate the ability to add and subtract integers. ttributes: st items may include illustrations of coordinate graphs, number lines, balances, poosits and withdrawals, rulers, thermometers, tables, graphs, charts, maps, data sets, d other diagrams. seess the reasonableness of results by estimating solutions to addition and obtraction of integers problems lect, apply, and justify the use of the basic operations on positive and negative egers to solve problems in mathematical, geometric, and real-world contexts e illustrations to represent addition and subtraction of integers to solve problems in mathematical, geometric, and real-world contexts e illustrations to represent addition and subtraction of integers to solve problems in mathematical, geometric, and real-world contexts e illustrations to represent addition and subtraction of integers to solve problems in mathematical, geometric, and real-world contexts e illustrations to represent addition and subtraction of integers to solve problems in mathematical, geometric, and real-world contexts e illustrations to represent addition and subtraction of integers to solve problems in mathematical, geometric, and real-world contexts e illustrations to represent addition and subtraction of integers to solve problems in mathematical subtraction of intege

Grade 6 Mathematics Test and Item Specifications Copyright © 2023 by the Oklahoma State Department of Education

-

OAS STRAND-NUMBER & OPERATIONS (N): STANDARD 6.N.2

Content Limits:

- Limit operations to addition and subtraction
- Limit base numbers to whole numbers and exponents to 1–10
- Limit least common multiple to three numbers at a time

Primary Process Standards:

- Develop Strategies for Problem Solving
- Develop Mathematical Reasoning
- Develop a Deep and Flexible Conceptual Understanding
- Develop the Ability to Make Conjectures, Model, and Generalize

Distractor Domain:

- Common errors
- Incorrect procedures
- Computational errors
- Incorrect use of rules or properties
- Incorrect representation of problem

3	giv	ven an additional \$10	a party. They spent \$28 on food. They were . This expression shows how much money, in available for the party.
			60 + (- 28) + 10
	Но	ow much money does	Eli's family have available for the party?
	Α	\$22	
	В	\$42	
	С	\$58	
	D	\$98	
Stand	lard: A	6.N.2.3 Add and subtract integer	rs in a variety of situations: use efficient and generalizable procedures

Standard: 6.N.2.3 Add and subtract integers in a variety of situations; use efficient and generalizable procedures including but not limited to standard algorithms.

Depth-of-Knowledge: 1

This item is a DOK 1 because it requires the student to complete a simple procedure, adding and subtracting integers.

- A. The student subtracted 10 instead of added 10.
- B. Correct. The student demonstrated an ability to add and subtract integers.
- C. Balance distrctor
- D. The student ignored the negative sign on 28.

4 The temperature at a location was –12° Fahrenheit (°F). The table shows the changes in temperature over the next 4 hours.

Changes	in	Temperature
---------	----	-------------

Hour	Change in Temperature (°F)
1	4
2	-3
3	-5
4	3

What is the temperature at the end of the 4th hour?

- **A** −13°F
- **B** −11°F
- **C** 11°F
- **D** 13°F

Standard: 6.N.2.3 Add and subtract integers in a variety of situations; use efficient and generalizable procedures including but not limited to standard algorithms.

Depth-of-Knowledge: 2

This item is a DOK 2 because it requires the student to extract information from the table and then add and subtract integers.

- A. Correct. The student demonstrated an ability to add and subtract integers.
- B. Balance distractor
- C. The student missed the negative on -12.
- D. The student computed -12 + 4 3 5 + 3 = -13, but then forgot the negative sign for the answer.

OAS STRAND-NUMBER & OPERATIONS ((N): STANDARD 6.N.3
----------------------------------	---------------------

OPDOTO6.N.3.Explain and use the concept of ratio and its relationship to other rational numbers and to the multiplication and division of whole numbers. Use ratios to solve problems.SPIDIO6.N.3.1Identify and use ratios to compare and relate quantities in multiple ways. Recognize that multiplicative comparison and additive comparison are different.6.N.3.2Determine the unit rate for ratios. 6.N.3.3Apply the relationship between ratios, equivalent fractions, unit rates, and percents to solve problems in various contexts.7.Emplasis: • Demonstrate the ability to identify and use ratios to compare quantities. • Demonstrate an understanding of the difference between multiplicative comparison and additive comparison. • Demonstrate the ability to use ratio and proportional relationships to estimate and solve mathematical and real-world problems. • Demonstrate the ability to solve percent application problems in mathematical and real-world contexts. • Demonstrate the ability to solve ratio and unit rate problems using multiplicative reasoning.7.Select and use ratios to compare quantities • Descherts (plus, static plus, static praps, charts, maps, seale drawings, frequency charts; line, bar, and picture graphs; Venn diagrams; stem- and othere diagrams.7.Select and use ratios to compare quantities • Select and use ratios to compare quantities • Select and apply ratios and proportions to solve problems in mathematical, geometric, select and apply ratios and proportions to solve problems in mathematical, geometric, and relation problems in mathematical, geometric, select and apply ratios and proportions to solve problems in mathematical, geometric, select and apply ratios and proportions to solve problems in mathematical, geometric, select and app			
 Functional Second Se	OAS STANDARD	6.N.3	and to the multiplication and division of whole numbers. Use ratios to solve
 Demonstrate the ability to identify and use ratios to compare quantities. Demonstrate an understanding of the difference between multiplicative comparison and additive comparison. Demonstrate the ability to find the unit rate for ratios. Demonstrate the ability to use ratio and proportional relationships to estimate and solve mathematical and real-world problems. Demonstrate the ability to solve percent application problems in mathematical and real-world contexts. Demonstrate the ability to solve ratio and unit rate problems using multiplicative reasoning. Stimulus Attributes: Test items may include: illustrations of coordinate graphs, number lines, balances, two-and three-dimensional geometric figures; illustrations of rulers, thermometers, beakers, and other measuring instruments; calculator displays, tables, graphs, charts, maps, scale drawings, frequency charts; line, bar, and picture graphs; Venn diagrams; stem-and-leaf plots, box-and-whisker plots, scatter plots; histograms, circle graphs, data sets, spinners, and other diagrams. Format: Select and use ratios to compare quantities Identify the difference between multiplicative comparison and additive comparison Select and apply ratios and proportions to solve problems in mathematical, geometric, and real-world contexts 	0AS OBJECTIVES	6.N.3.2	that multiplicative comparison and additive comparison are different.Determine the unit rate for ratios.Apply the relationship between ratios, equivalent fractions, unit rates, and percents
	ITEM SPECIFICATIONS	 Der and Der and Der solv Der rea. Der rea. Der rea. Stimulus At Tes and and scal and spin Format: Sele Sele Sele and Sele and 	nonstrate an understanding of the difference between multiplicative comparison additive comparison. nonstrate the ability to find the unit rate for ratios. nonstrate the ability to use ratio and proportional relationships to estimate and re mathematical and real-world problems. nonstrate the ability to solve percent application problems in mathematical and l-world contexts. nonstrate the ability to solve ratio and unit rate problems using multiplicative soning. tributes: t items may include: illustrations of coordinate graphs, number lines, balances, two- three-dimensional geometric figures; illustrations of rulers, thermometers, beakers, l other measuring instruments; calculator displays, tables, graphs, charts, maps, le drawings, frequency charts; line, bar, and picture graphs; Venn diagrams; stem- l-leaf plots, box-and-whisker plots, scatter plots; histograms, circle graphs, data sets, uners, and other diagrams.

OAS STRAND-NUMBER & OPERATIONS (N): STANDARD 6.N.3

Content Limits:

- Limit number of variables in a proportion to one
- Limit real-world contexts to age-appropriate situations
- Limit decimal points to the thousandths

Primary Process Standards:

- Develop Strategies for Problem Solving
- Develop a Deep and Flexible Conceptual Understanding

Distractor Domain:

- Common errors
- Incorrect procedures
- Computational errors
- Incorrect use of rules or properties
- Use of incorrect equivalencies

ITEM SPECIFICATIONS

A student has a box of crayons. The table shows the color and number of crayons in the box.

Color	Number
Blue	5
Red	9
G <mark>re</mark> en	7
Yellow	1

Select the color or ratio that best completes each statement. To select a word or color, click the menu and then click the desired color or ratio. To choose a different color or ratio, click the menu and click the new color or ratio.

Based on the information in the table, the ratio of -Select an Answer- - crayons to -Select an Answer- crayons in the box is -Select an Answer- -.

Based on the information in the table, the ratio of

blue	 crayons to -Select an Answer
blue	s -Select an Answer- 🗸
red	
green	
yellow	

Based on the information in the table, the ratio of

-Select an Answer- crayons to	-Select an Answer- +
crayons in the box is -Select an .	blue
	red
	green
	yellow

Based on the information in the table, the ratio of -Select an Answer-
crayons to -Select an Answer-
crayons in the box is -Select an Answer-
. 1 to 9 5 to 8 7 to 6 14 to 1

Standard: 6.N.3.1 Identify and use ratios to compare and relate quantities in multiple ways. Recognize that multiplicative comparison and additive comparison are different.

Depth-of-Knowledge: 2

This item is a DOK 2 because it requires the student to compare many different colors of crayons using ratio.

Sample Distractor Rationales: Correct

Based on the information in the table, the ratio of

 yellow

 crayons to red
 crayons in the box is 1 to 9
 .

Incorrect

Based on the information in the table, the ratio of blue crayons to red crayons in the box is: 5 to 8.

The student found the correct number for blue, but chose an incorrect number for red.

Based on the information in the table, the ratio of green crayons to yellow crayons is: 1 to 9.

The student did not understand that the order of the crayons in the ratio is important.

Based on the information in the table, the ratio of green crayons to yellow crayons is: 7 to 6.

The student's ratio showed green crayons to green minus yellow crayons.

6 In a survey of 292 students, about 9.9% have attended more than one play.
Which is closest to the number of students in the survey who have attended more than one play?
A 3 students
B 10 students
C 20 students
D 30 students

Standard: 6.N.3.3 Apply the relationship between ratios, equivalent fractions, unit rates, and percents to solve problems in various contexts.

Depth-of-Knowledge: 2

This item is a DOK 2 because it requires the student to determine how to solve the problem and then find the closest, not the exact, answer.

- A. The student confused 10% and 1% $% \left(10^{10} \right)$
- B. The student thought 10% was the same as 10 students.
- C. The student rounded 292 to 200.
- D. Correct. The student demonstrated an ability to apply the relationship between ratios and percents to solve a problems with a real-world context.

7	During soccer practice, the goalie blocked 72% of the shots attempted by the opponents. If the goalie blocked a total of 18 shots, how many total shots were attempted?		
	Α	5	
	В	13	
	С	20	
	D	25	

Standard: 6.N.3.3 Apply the relationship between ratios, equivalent fractions, unit rates, and percents to solve problems in various contexts.

Depth-of-Knowledge: 2

This item is a DOK 2 because it requires the student to decide how to approach the problem, finding the total number of shots attempted when given the percentage and number of shots blocked.

- A. The student found 28% of 18, then rounded to the nearest whole number.
- B. The student found 72% of 18, then rounded to the nearest whole number.
- C. Balance distractor
- D. Correct. The student demonstrated an ability to apply the relationships between ratios, equivalent fractions, and percents to solve a real-world problem.

OAS STRAND-N	UMBER &	OPERATIONS	(N): STANDARD 6.N.4
--------------	---------	-------------------	---------------------

OAS STANDARD	6.N.4	Multiply and divide decimals, fractions, and mixed numbers; solve real-world and mathematical problems with rational numbers.
0AS OBJECTIVES	6.N.4.1 6.N.4.2	Estimate solutions to problems with whole numbers, decimals, fractions, and mixed numbers and use the estimates to assess the reasonableness of results in the context of the problem. Illustrate multiplication and division of fractions and decimals to show connections to fractions, whole number multiplication, and inverse relationships.
S OBJE	6.N.4.3	Multiply and divide fractions and decimals using efficient and generalizable procedures.
04	6.N.4.4	Use mathematical modeling to solve and interpret problems including money, measurement, geometry, and data requiring arithmetic with decimals, fractions and mixed numbers.
ITEM SPECIFICATIONS		

OAS STRAND-NUMBER & OPERATIONS (N): STANDARD 6.N.4

Format:

- Use estimation strategies to solve mathematical and real-world problems involving whole numbers, decimal numbers, fractions, and percents
- Use estimation strategies to determine the soundness of solutions to mathematical and real-world problems involving whole numbers, decimal numbers, fractions, and percents
- Items may include fractions with different denominators
- Use graphs, grids, and other representations of fractions and decimals to illustrate problems involving products and quotients
- Multiply decimals with one- or two-digit multipliers
- Divide whole numbers by two-digit divisors with and without remainders expressed as whole numbers or fractions
- Divide decimals by two-digit divisors without remainder
- Use estimation strategies to solve mathematical and real-world problems involving money, measurement, geometry, and data requiring multiplication and division with decimals, fractions, and mixed numbers
- Interpret the solution to mathematical and real-world problems involving money, measurement, geometry, and data requiring multiplication and division with decimals, fractions, and mixed numbers

Content Limits:

- Limit numbers to whole numbers, decimal numbers, fractions, and mixed numbers
- Limit decimals to the 1000ths place
- Limit fractions to halves, thirds, fourths, fifths, sixths, eighths, tenths, and twelfths
- Limit operations to multiplication and/or division
- Limit mathematical and real-world contexts to age-appropriate situations
- Limit dividends to four digits
- Limit multiplicands to three digits
- Limit multi-step problems to three operations

Primary Process Standards:

- Develop Strategies for Problem Solving
- Develop the Ability to Communicate Mathematically
- Develop Mathematical Reasoning
- Develop a Deep and Flexible Conceptual Understanding
- Develop the Ability to Make Conjectures, Model, and Generalize

Distractor Domain:

- Common errors
- Incorrect procedures
- Computational errors
- Use of incorrect equivalencies
- Rounding errors
- Error in expression of remainder as fraction

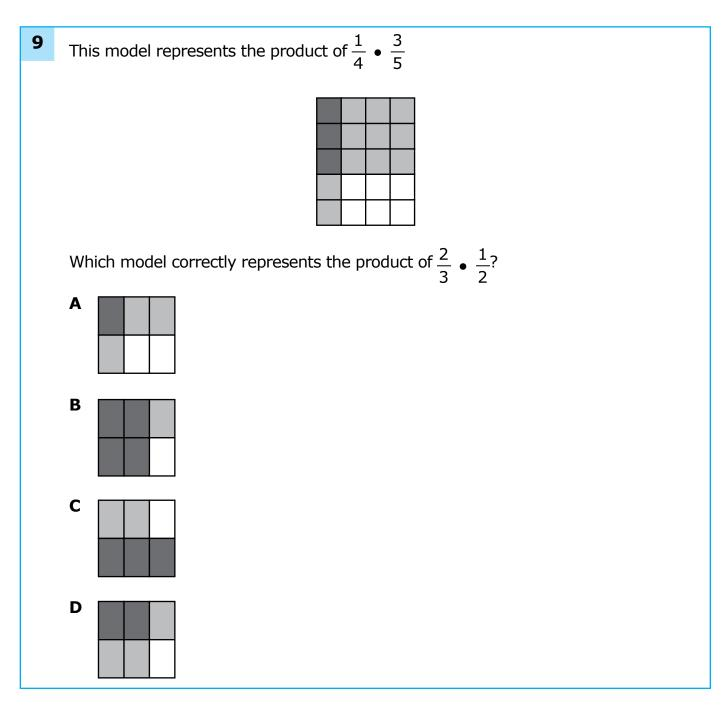
8	A chef ordered \$138 worth of groceries. The chef had a coupon for \$14 off the order.		
	Which estimate is closest to the fraction of the cost saved using this coupon?		
	A $\frac{1}{100}$		
	B $\frac{10}{100}$		
	C $\frac{14}{100}$		
	D $\frac{20}{100}$		

Standard: 6.N.4.1 Estimate solutions to problems with whole numbers, decimals, fractions, and mixed numbers and use the estimates to assess the reasonableness of results in the context of the problem.

Depth-of-Knowledge: 2

This item is a DOK 2 because it requires the student to interpret the scenario and then find the percent of money saved.

- A. The student made a place value error.
- B. Correct. The student demonstrated an ability to estimate the solution to a problem using a fraction.
- C. The student used the discount as the numerator.
- D. Balance distractor



Standard: 6.N.4.2 Illustrate multiplication and division of fractions and decimals to show connections to fractions, whole number multiplication, and inverse relationships.

Depth-of-Knowledge: 2

This item is a DOK 2 because it requires the student to translate a multiplication expression into a model.

- A. Balance distractor
- B. Student saw $\frac{1}{2}$ of the whole shaded on the top and $\frac{2}{3}$ of the bottom shaded. C. Student focused on denominators and saw 3 shaded on the bottom and 2 shaded on the top.
- D. Correct. The student demonstrated an ability to illustrate multiplication of fractions using a model.

A 4¹/₂-pound bag of jellybeans is shared equally by 6 friends. What amount of jellybeans does each friend get? A ¹/₂ pound B ³/₄ pound C 1¹/₆ pounds D 1¹/₃ pounds

Standard: 6.N.4.3 Multiply and divide fractions and decimals using efficient and generalizable procedures.

Depth-of-Knowledge: 2

This item is a DOK 2 because the student must use a strategy to divide a mixed number by a whole number, resulting in a fractional answer.

Distractor Rationale:

A. The student chose a denominator of 2 because the original mixed number had a denominator of 2.

- B. Correct. The student demonstrated an ability to divide a mixed number by a whole number.
- C. The student chose a denominator of 6 because the jellybeans will be shared equally by 6 friends.
- D. Balance distractor

11 Mr. Lopez bought several types of meat for a party. The amount, in pounds, of each type he bought is shown in the table.

Meats		
Туре	Amount (pounds)	
ham	2.53	
pastrami	0.44	
turkey	3.61	
roast beef	1.49	
salami	1.92	

Which is <u>closest</u> to the total amount of meat Mr. Lopez bought?

- **A** 7 pounds
- **B** 8 pounds
- C 10 pounds
- **D** 12 pounds

Standard: 6.N.4.4 Use mathematical modeling to solve and interpret problems including money, measurement, geometry, and data requiring arithmetic with decimals, fractions and mixed numbers.

Depth-of-Knowledge: 2

This item is a DOK 2 because the student must extract the information from the table and then find the closest, not the exact, answer.

- A. The student ignored the decimals and added the numbers in the ones places only.
- B. The student ignored the decimals and added the numbers in the ones places only and then added 1 more to account for the decimals.
- C. Correct. The student demonstrated an ability to estimate the solution to an addition of integers problem.
- D. The student rounded each amount up to the next whole number and then added.

OAS STRAND-ALGEBRAIC REASONING & ALGEBRA (A): STANDARD 6.A.1

0AS STANDARD	6.A.1	Recognize and represent relationships between varying quantities; translate from one representation to another; use patterns, tables, graphs, and rules to model and solve mathematical problems.
0AS OBJECTIVES	6.A.1.1 6.A.1.2 6.A.1.3	Plot integer- and rational-valued (limited to halves and fourths) ordered-pairs as coordinates in all four quadrants and recognize the reflective relationships among coordinates that differ only by their signs. Represent relationships between two varying positive quantities involving no more than two operations with rules, graphs, and tables; translate between any two of these representations. Use and evaluate variables in expressions, equations, and inequalities that arise from various contexts, including determining when or if, for a given value of the variable, an equation or inequality involving a variable is true or false.
ITEM SPECIFICATIONS	 Der diff Der sou Der Der and Der equ Der equ Der inec Stimulus Att Tes num proi maj alge Format: Plot Ider Ider Ider 	nonstrate a working knowledge of the location of points on a coordinate grid. nonstrate the ability to plot ordered-pairs as coordinates on a coordinate grid. nonstrate an understanding of the reflective relationships among coordinates that er only by their signs. nonstrate the ability to identify and analyze number patterns from a variety of rces; identify and develop algebraic rules for number patterns. nonstrate the ability to use variables to represent algebraic relationships. nonstrate the ability to use variables to represent quantities in expressions, atoms, and inequalities including non-strict inequalities. nonstrate the ability to use the order of operations to find the value of an algebraic ression. nonstrate the ability to write and evaluate simple equations, expressions, and qualities for mathematical and real-world contexts. tributes: t items may include illustrations of the following: sequences, coordinate graphs, aber lines, balances, calculator displays, two-dimensional geometric figures, tractors, geoboards, other geometric manipulatives, tables, graphs, charts, diagrams, os, data sets, other diagrams, counting manipulatives, equivalency statements, and ebraic expressions.

OAS STRAND-ALGEBRAIC REASONING & ALGEBRA (A): STANDARD 6.A.1

Format continued:

- Use variables to generalize a number pattern algebraically
- Use variables to develop rules which describe a pattern of numbers algebraically
- Write algebraic expressions for mathematical and real-world contexts
- Model and translate among algebraic and pictorial representations of simple linear equations
- Write and evaluate linear equations involving mathematical and real-world contexts
- Evaluate one-step linear inequalities
- Identify one-step inequalities that model mathematical and real-world situations
- Use variables as unknowns
- Substitute numerical values for variables in algebraic expressions
- Use the rules for order of operations with rational numbers to find the value of algebraic expressions
- Items may include parentheses
- Model and translate among algebraic and pictorial representations of simple linear equations

Content Limits:

- Use all four quadrants
- Limit required operations to addition, subtraction, multiplication, and division
- Limit description of rules to one variable
- Limit to one variable in expressions, equations, and inequalities
- Limit coefficients to whole numbers or common fractions. Limit fractional coefficients to halves, thirds, fourths, fifths, sixths, eighths, tenths, and twelfths.
- Limit inequalities to one step
- Limit multiplication and division to positive rational numbers
- Limit operations to addition, subtraction, multiplication, and division
- Limit values of the variable to up to two-digit whole numbers
- Limit equations to two steps

Primary Process Standards:

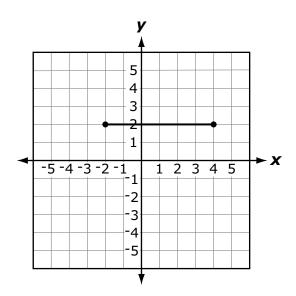
- Develop Strategies for Problem Solving
- Develop the Ability to Communicate Mathematically
- Develop Mathematical Reasoning
- Develop a Deep and Flexible Conceptual Understanding
- Develop the Ability to Make Conjectures, Model, and Generalize

Distractor Domain:

- Common errors
- Incorrect procedures
- Computational errors
- Incorrect use of rules or properties
- Incorrect interpretation of data display
- Order of operations errors
- Inappropriate operations with variables

ITEM SPECIFICATIONS

12 One side of a rectangle is shown on this graph.



Which coordinates could be the missing vertices of the rectangle?

A (-5, -2) and (-5, 4)

B (2, -2) and (2, 4)

D
$$(-2, -5)$$
 and $(4, -5)$

Standard: 6.A.1.1 Plot integer- and rational-valued (limited to halves and fourths) ordered-pairs as coordinates in all four quadrants and recognize the reflective relationships among coordinates that differ only by their signs.

Depth-of-Knowledge: 2

This item is a DOK 2 because it requires the student to think about where the other vertices of a rectangle could be and then choose the coordinates of the possible vertices.

- A. The student reversed the *x* and *y*-coordinates.
- B. The student gave the coordinates of the given side of the rectangle and reversed the x- and y-coordinates.
- C. The student focused on the *x*-coordinates only.
- D. Correct. The student demonstrated an ability to plot integer ordered pairs in all four quadrants.

13 The table shows the total number of pictures Cal took by the end of each week.

Week (w)	Total Number of Pictures
1	4
2	8
3	12
4	16

Cal's Pictures

Based on this pattern, which expression can be used to find the total number of pictures Cal took by the end of *w* weeks?

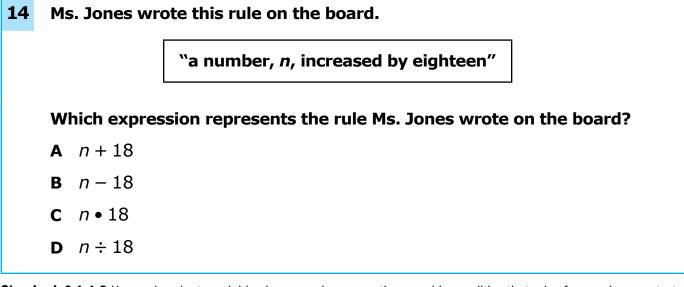
- **A** 2 *w*
- **B** 4 *w*
- **c** w + 12
- **D** $4 \cdot w + 4$

Standard: 6.A.1.2 Represent relationships between two varying positive quantities involving no more than two operations with rules, graphs, and tables; translate between any two of these representations.

Depth-of-Knowledge: 2

This item is a DOK 2 because it requires the student to first figure out the pattern presented in a table and then explain the relationship between terms in the pattern using an algebraic expression.

- A. The student saw that the total number of pictures doubled from week 1 to week 2.
- B. Correct. The student demonstrated an ability to represent a real-world situation using an expression involving a variable.
- C. The student added the values from week 1 and week 2 to get 12.
- D. The student thought you had to add the 4 from week 1.



Standard: 6.A.1.3 Use and evaluate variables in expressions, equations, and inequalities that arise from various contexts, including determining when or if, for a given value of the variable, an equation or inequality involving a variable is true or false.

Depth-of-Knowledge: 1

This item is a DOK 1 because it requires the student to complete a simple procedure, turning a expression given in words into an algebraic expression.

Distractor Rationale:

A. Correct. The student demonstrated an ability to write an expression with a variable from a rule given in words.

- B. The student used the wrong operation.
- C. The student used the wrong operation.
- D. The student used the wrong operation.

OAS STRAND-ALGEBRAIC REASONING & ALGEBRA (A): STANDARD 6.A.2

OAS STANDARD	6.A.2	Use properties of arithmetic to generate equivalent numerical expressions and evaluate expressions involving positive rational numbers.
0AS 0BJECTIVES	6.A.2.1	Generate equivalent expressions and evaluate expressions involving positive rational numbers by applying the commutative, associative, and distributive properties and order of operations to model and solve mathematical problems.
ITEM SPECIFICATIONS	 Emphasis: Demonstrate the ability to generate equivalent expressions for mathematical and reworld contexts. Demonstrate the ability to evaluate expressions for mathematical and real-world contexts. Demonstrate the ability to use the commutative, associative, and distributive properto find the value of a numerical expression. Demonstrate the ability to use the order of operations to find the value of a numerical expression. Stimulus Attributes: Test items may include coordinate graphs, number lines, calculator displays, tables, graphs, charts, data sets, equivalency statements, and algebraic expressions. Format: Write and solve equivalent expressions involving mathematical and real-world context uses the rules for order of operations with rational numbers to find the value of expressions Use the rules for order of operations with rational numbers to find the value of a numerical expression Use the commutative, associative, and distributive properties to find the value of a numerical expression Use the commutative, associative, and parentheses Content Limits: Limit coefficients of variables to positive integers and fractions Limit fractional coefficients to halves, thirds, fourths, fifths, sixths, eighths, tenths, a twelfths Limit exponents to natural numbers Limit decimals to the hundredths place Limit real-world and mathematical contexts to age appropriate situations 	

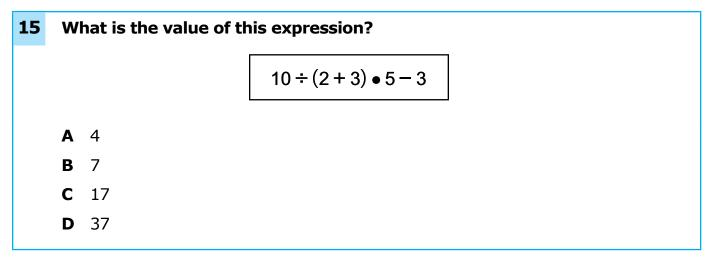
OAS STRAND-ALGEBRAIC REASONING & ALGEBRA (A): STANDARD 6.A.2

Primary Process Standards:

- Develop Strategies for Problem Solving
- Develop the Ability to Communicate Mathematically
- Develop Mathematical Reasoning
- Develop a Deep and Flexible Conceptual Understanding
- Develop the Ability to Make Conjectures, Model, and Generalize

Distractor Domain:

- Common errors
- Incorrect procedures
- Computational errors
- Incorrect use of rules or properties
- Order of operations errors

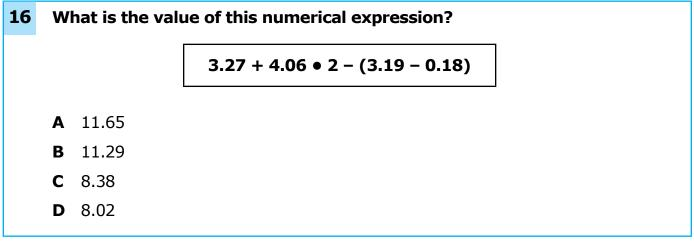


Standard: 6.A.2.1 Generate equivalent expressions and evaluate expressions involving positive rational numbers by applying the commutative, associative, and distributive properties and order of operations to model and solve mathematical problems.

Depth-of-Knowledge: 2

This item is a DOK 2 because it requires the student to evaluate a multi-step expression using the order of the operations.

- A. Balance distractor
- B. Correct. The student demonstrated an ability to evaluate an expression using positive rational numbers by applying the order of operations.
- C. The student computed $(10 \div 2) + (3 \times 5) 3$.
- D. The student computed from left to right, ignoring the order of operations.



Standard: 6.A.2.1 Generate equivalent expressions and evaluate expressions involving positive rational numbers by applying the commutative, associative, and distributive properties and order of operations to model and solve mathematical problems.

Depth-of-Knowledge: 2

This item is a DOK 2 because it requires the student to evaluate a multi-step expression using the order of the operations.

- A. The student computed what was in the parenthesis first and then computed from left to right ignoring, the order of operations.
- B. The student computed from left to right, ignoring the order of operations and the parenthesis.
- C. Correct. The student demonstrated an ability to evaluate an expression using the order of operations.
- D. The student performed the multiplication first and then computed from left to right, ignoring the order of operations.

Match the expression in the left column to each equivalent expression in the right column. To connect expressions, click an expression in the left column and then an expression in the right column, and a line will automatically be drawn between them. To remove a connection, hold the pointer over the line until it turns red, and then click it. Each expression in the left column matches to only one expression in the right column.


5(6 + 8)	40 +
48 + 30	8 + 3
(5 + 6) • 8	6(5
5 + 48	40 +
6 • 5 + 8	5 + 0

Standard: 6.A.2.1 Generate equivalent expressions and evaluate expressions involving positive rational numbers by applying the commutative, associative, and distributive properties and order of operations to model and solve mathematical problems.

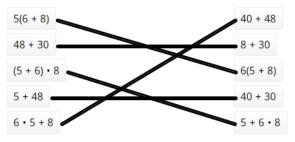
Depth-of-Knowledge: 2

This item is a DOK 2 because it requires the student to find equivalent representations of expressions using different properties.

Sample Distractor Rationales:







The student did not know how to apply the distributive property.

OAS STRAND-ALGEBRAIC REASONING & ALGEBRA (A): STANDARD 6.A.3

BODUCTOON6.A.3 Use equations and inequalities to model and solve mathematical problems and use the idea of maintaining equality to solve equations. Interpret solutions in the original context. SOUTOON6.A.3.1 Model mathematical situations using expressions, equations, and inequalities involving variables and rational numbers. 6.A.3.2 Use number sense and properties of operations and equality to model and solve mathematical problems involving equations in the form $x + p = q$ and $p = q$, where p and q are nonnegative rational numbers. Graph the solution on a number line, interpret the solution in the original context, and assess the reasonableness of the solution. SIDUODSEmphasis: • Use variables to express real-world or mathematical problems is ovolving. • Demonstrate the ability to interpret the solution of an equation in the original context of the problem. • Demonstrate the ability to interpret the solution of an equation. Stimulus Attributes: • Test items may include illustrations of the following: coordinate graphs, number lines, calculator displays, tables, graphs, charts, and data sets. Formati • Write algebraic equations for mathematical and real-world contexts • Write algebraic equations for mathematical and real-world contexts • Write algebraic equations for mathematical and real-world contexts • Write algebraic entressions for variables in algebraic expressions, equations, and inequalities • Use variables as unknowns • Substitute numerical values for variables in algebraic expressions, equations, and inequalities • Use the properties of operations with rational numbers to find the value of algebraic expressions, equations, and inequalities • Use the reporties of operations with rational numbers to find the value of algebraic expressions, equations, and inequalities • Use the rep	STOUDION STOUDION Stimulus Construct Stimulus Construct Stimulus Stimulus <tr< th=""><th></th><th></th><th></th></tr<>			
 Finphasis: Use variables to express real-world or mathematical situations algebraically. Demonstrate the ability to write and solve expressions, equations, and inequalities for mathematical and real-world contexts. Demonstrate the ability to interpret the solution of an equation in the original context of the problem. Demonstrate the ability to assess the reasonableness of a solution of an equation. Stimulus Attributes: Test items may include illustrations of the following: coordinate graphs, number lines, calculator displays, tables, graphs, charts, and data sets. Format: Write algebraic expressions for mathematical and real-world contexts Write algebraic inequalities for mathematical and real-world contexts Write algebraic inequalities for mathematical and real-world contexts Write algebraic inequalities for variables in algebraic expressions, equations, and inequalities Use the properties of operations with rational numbers to find the value of algebraic expressions, equations, and inequalities Items may include parentheses Model and translate among algebraic and pictorial representations of simple linear equations include parentheses Model and translate among algebraic and pictorial representations of simple linear equations, equations, and inequalities 	 Furphasis: Use variables to express real-world or mathematical situations algebraically. Demonstrate the ability to write and solve expressions, equations, and inequalities for mathematical and real-world contexts. Demonstrate the ability to interpret the solution of an equation in the original context of the problem. Demonstrate the ability to assess the reasonableness of a solution of an equation. Stimulus Attributes: Test items may include illustrations of the following: coordinate graphs, number lines, calculator displays, tables, graphs, charts, and data sets. Format: Write algebraic expressions for mathematical and real-world contexts Write algebraic inequalities for mathematical and real-world contexts Write algebraic inequalities for mathematical and real-world contexts Write algebraic inequalities for mathematical and real-world contexts Write algebraic of prations for mathematical and real-world contexts Write algebraic inequalities for mathematical and real-world contexts Write algebraic inequalities for mathematical and real-world contexts Write algebraic inequalities for mathematical and real-world contexts Wodel and translate among algebraic and pictorial representations of simple linear equations Use variables as unknowns Substitute numerical values for variables in algebraic expressions, equations, and inequalities Use the properties of operations with rational numbers to find the value of algebraic expressions, equations, and inequalities Items may include parentheses Model and translate among algebraic and pictorial representations of simple linear equations, including graphing the solution on a number line Use the original context to interpret the solution Assess the reasonableness of the solution Write and solve equations in the form of x +	OAS STANDARD	6.A.3	use the idea of maintaining equality to solve equations. Interpret solutions in the
 Use variables to express real-world or mathematical situations algebraically. Demonstrate the ability to write and solve expressions, equations, and inequalities for mathematical and real-world contexts. Demonstrate the ability to interpret the solution of an equation in the original context of the problem. Demonstrate the ability to assess the reasonableness of a solution of an equation. Stimulus Attributes: Test items may include illustrations of the following: coordinate graphs, number lines, calculator displays, tables, graphs, charts, and data sets. Format: Write algebraic expressions for mathematical and real-world contexts Write algebraic inequalities for mathematical and real-world contexts Write algebraic inequalities for mathematical and real-world contexts Model and translate among algebraic and pictorial representations of simple linear equations. Use variables as unknowns Substitute numerical values for variables in algebraic expressions, equations, and inequalities Items may include parentheses Model and translate among algebraic and pictorial representations of simple linear equations, including graphing the solution on a number line Use the original context to interpret the solution Assess the reasonableness of the solution Assess the reasonableness of the solution Write and solve equations in the form of x + p = q and px = q, where x, p, and q are 	 Use variables to express real-world or mathematical situations algebraically. Demonstrate the ability to write and solve expressions, equations, and inequalities for mathematical and real-world contexts. Demonstrate the ability to interpret the solution of an equation in the original context of the problem. Demonstrate the ability to assess the reasonableness of a solution of an equation. Stimulus Attributes: Test items may include illustrations of the following: coordinate graphs, number lines, calculator displays, tables, graphs, charts, and data sets. Format: Write algebraic expressions for mathematical and real-world contexts Write algebraic inequalities for mathematical and real-world contexts Write algebraic inequalities for mathematical and real-world contexts Write algebraic anong algebraic and pictorial representations of simple linear equations. Use variables as unknowns Substitute numerical values for variables in algebraic expressions, equations, and inequalities Use the properties of operations with rational numbers to find the value of algebraic expressions, equations, and inequalities Items may include parentheses Model and translate among algebraic and pictorial representations of simple linear equations, including graphing the solution on a number line Use the original context to interpret the solution Assess the reasonableness of the solution Write and solve equations in the form of <i>x</i> + <i>p</i> = <i>q</i> and <i>px</i> = <i>q</i>, where <i>x</i>, <i>p</i>, and <i>q</i> are 	0AS OBJECTIVES		involving variables and rational numbers. Use number sense and properties of operations and equality to model and solve mathematical problems involving equations in the form $x + p = q$ and $px = q$, where p and q are nonnegative rational numbers. Graph the solution on a number line, interpret the solution in the original context, and assess the reasonableness of the
		_	 Use variables to express real-world or mathematical situations algebraically. Demonstrate the ability to write and solve expressions, equations, and inequalities for mathematical and real-world contexts. Demonstrate the ability to interpret the solution of an equation in the original context of the problem. Demonstrate the ability to assess the reasonableness of a solution of an equation. Stimulus Attributes: Test items may include illustrations of the following: coordinate graphs, number line calculator displays, tables, graphs, charts, and data sets. Format: Write algebraic expressions for mathematical and real-world contexts Write algebraic inequalities for mathematical and real-world contexts Write algebraic inequalities for mathematical and real-world contexts Model and translate among algebraic and pictorial representations of simple linear equations Use variables as unknowns Substitute numerical values for variables in algebraic expressions, equations, and inequalities Items may include parentheses Model and translate among algebraic and pictorial representations of simple linear equations, including graphing the solution on a number line Use the properties of operations with rational numbers to find the value of algebraic expressions, equations, and inequalities Items may include parentheses Model and translate among algebraic and pictorial representations of simple linear equations, including graphing the solution on a number line Use the original context to interpret the solution Assess the reasonableness of the solution Write and solve equations in the form of x + p = q and px = q, where x, p, and q are 	

OAS STRAND-ALGEBRAIC REASONING & ALGEBRA (A): STANDARD 6.A.3

Content Limits:

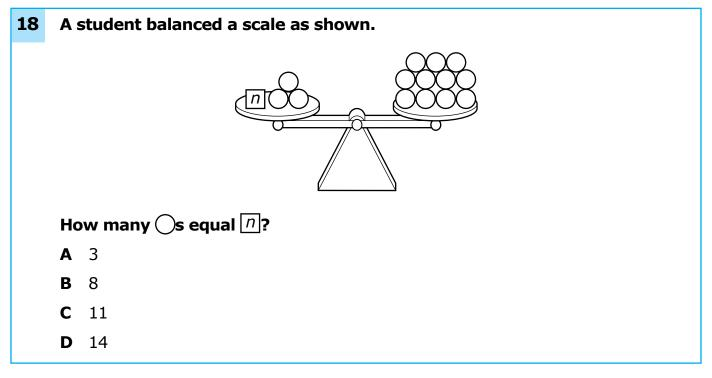
- Limit to one variable in expressions, equations, and inequalities
- Limit operations to addition, subtraction, multiplication, and division
- Limit values of the variable to up to two-digit whole numbers
- Limit equations and inequalities to one step
- Limit coefficients of variables to positive whole numbers and fractions
- Limit fractional coefficients to halves, thirds, fourths, fifths, sixths, eighths, tenths, and twelfths
- Limit real-world and mathematical contexts to age appropriate situations

Primary Process Standards:

- Develop Strategies for Problem Solving
- Develop the Ability to Communicate Mathematically
- Develop Mathematical Reasoning
- Develop a Deep and Flexible Conceptual Understanding
- Develop the Ability to Make Conjectures, Model, and Generalize

Distractor Domain:

- Common errors
- Incorrect procedures
- Computational errors
- Incorrect use of rules or properties
- Order of operations errors



Standard: 6.A.3.1 Model mathematical situations using expressions, equations, and inequalities involving variables and rational numbers.

Depth-of-Knowledge: 2

This item is a DOK 2 because it requires the student to use a balance scale to determine the value of one object in relation to another object.

- A. The student focused on the 3 circles on the left side of the balance scale.
- B. Correct. The student demonstrated an ability to represent a mathematical situation using an equation.
- C. The student added the 8 circles on the right to the 3 on the left.
- D. The student added the 8 circles on the right to the 3 on the left and then added 3 more for the value of *n*.

19 A student survey showed there were more dog owners than cat owners. There were 21 cat owners in the survey. If *d* represents the number of dog owners, which inequality shows the relationship between the number of dog and cat owners in this survey?

- **A** d > 21 **B** $d \ge 21$ **C** d < 21
- **D** $d \le 21$

Standard: 6.A.3.1 Model mathematical situations using expressions, equations, and inequalities involving variables and rational numbers.

Depth-of-Knowledge: 2

This item is a DOK 2 because it requires the student to translate a verbal description of a real-life situation into an inequality.

- A. Correct. The student demonstrated an ability to represent a real-world situation using an expression involving a variable.
- B. The student thought that the number of dog owners could be the same as the number of cat owners or did not understand what the greater than or equal to symbol means.
- C. The student confused the less than and greater than symbols.
- D. The student confused the less than and greater than symbols and thought that the number of dog owners could be the same as the number of cat owners or did not understand what the less than or equal to symbol means.

20	Carly has \$10. She used this equation to determine how many tickets, <i>n</i> , she can buy.		
		$2 \bullet n = 10$	
	Но	ow many tickets can Carly buy?	
	Α	5 tickets	
	В	8 tickets	
	С	12 tickets	
	D	20 tickets	

Standard: 6.A.3.2 Use number sense and properties of operations and equality to model and solve mathematical problems involving equations in the form x + p = q and px = q, where p and q are nonnegative rational numbers. Graph the solution on a number line, interpret the solution in the original context, and assess the reasonableness of the solution.

Depth-of-Knowledge: 1

This item is a DOK 1 because it requires the student to complete a simple procedure, solving for a variable in an equation.

Distractor Rationale:

A. Correct. The student demonstrated an ability to solve a real-world problem involving an equation with one variable.

- B. The student computed 10 2.
- C. The student computed 10 + 2.
- D. The student computed 10×2 .

OAS STRAND-GEOMETRY & MEASUREMENT (GM): STANDARD 6.GM.1

OAS STANDARD	6.GM.1	Use translations, reflections, and rotations to establish congruence and understand symmetry (not on a coordinate plane).
OAS S		
IVES.	6.GM.1.1	Predict, describe, and apply translations (slides), reflections (flips), and rotations (turns) to a two-dimensional figure.
BJECT	6.GM.1.2	Recognize that translations, reflections, and rotations preserve congruence and use them to show that two figures are congruent.
OAS OBJECTIVES	6.GM.1.3	Identify and describe the line(s) of symmetry in two-dimensional shapes.
ITEM SPECIFICATIONS	 Emphasis: Demonstrate the ability to identify geometric transformations. Demonstrate the ability to apply a given geometric transformation. Demonstrate a working understanding of how geometric transformations preserve congruency. Demonstrate the ability to solve problems about congruent two-dimensional figures. Demonstrate the ability to identify and describe line(s) of symmetry. Stimulus Attributes: Test items may include illustrations of the following: coordinate graphs, two-dimensional geometric figures, protractors, measuring instruments, geoboards, other geometric manipulatives, tables, graphs, charts, maps, scale drawings, data sets, and other diagrams. 	
ITEM SPI	 Format: Distinguish among transformations of figures Use geometric transformations to show that two figures are congruent Identify line(s) of symmetry in two-dimensional shapes Describe the line(s) of symmetry in two-dimensional shapes Content Limits: Limit geometric figures to two dimensions Limit transformations to translations, reflections, and rotations 	
	 Limit to one transformation Figures cannot be on a coordinate plane 	

OAS STRAND-GEOMETRY & MEASUREMENT (GM): STANDARD 6.GM.1

Primary Process Standards:

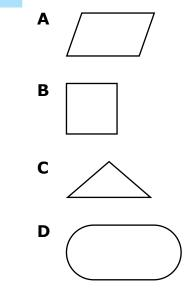
- Develop Strategies for Problem Solving
- Develop a Deep and Flexible Conceptual Understanding
- Develop the Ability to Make Conjectures, Model, and Generalize

Distractor Domain:

- Common errors
- Incorrect procedures
- Confusion among geometric transformations
- Computational errors
- Incorrect use of rules or properties
- Confusion between congruency and similarity

ITEM SPECIFICATIONS

21 Which shape has no lines of symmetry?



Standard: 6.GM.1.3 Identify and describe the line(s) of symmetry in two-dimensional shapes.

Depth-of-Knowledge: 2

This item is a DOK 2 because it requires the student to assess all shapes and find the one with no lines of symmetry.

- A. Correct. The student demonstrated an ability to identify lines of symmetry in two-dimensional shapes.
- B. Balance distractor
- C. The student saw that there is no horizontal line of symmetry.
- D. The student thought that only polygons can have lines of symmetry.

OAS STRAND-GEOMETRY & MEASUREMENT (GM): STANDARD 6.GM.2

OPDOTOSolution00000000000000000000000000000000000	STOUDING STUDIES FOR It riangles to solve problems. It riangles to solve problems. It riangles to solve problems. STUDIES FOR State It riangles to solve problems. It riangles to decompose a problem to the standard algorithms and finding unknown measures. It riangles to decompose a polygon into triangles, squares, and rectangles. It riangles to decompose a polygon into triangles, squares, and rectangles. It riangles to decompose a polygon into triangles, squares, and rectangles. It rest items may include illustrations of the following: diagrams of rectangles or squares, dot grids, geobaards, other geometric manipulatives, coordinate graphs, two-dimensional geometric figures, rulers, calculator diaplays, tables, graphs, charts, combined forms, maps, scale drawings, formulas, and other diagrams. Format: • Test items may include illustrations of the following: diagrams of rectangles or squares, barglelograms, triangles, or polygons that can be decomposed into tri			
 variety of methods including but not limited to the standard algorithms and finding unknown measures. 6.GM.2.2 Develop and use formulas to determine the area of triangles and find unknown measures. 6.GM.2.3 Find the area of right triangles, other triangles, special quadrilaterals, and polygons that can be decomposed into triangles and other shapes. Emphasis: Develop formulas to calculate the area of squares, parallelograms, and triangles. Demonstrate the ability to use formulas to calculate the area of squares, parallelograms, and triangles. Demonstrate the ability to use formulas for the areas of squares, parallelograms, and triangles. Demonstrate the ability to use the formulas for the areas of squares, parallelograms, and triangles to decompose a polygon into triangles, squares, parallelograms, and triangles to decompose a polygon and calculate the area of the polygon. Stimulus Attributes: Test items may include illustrations of the following: diagrams of rectangles or squares, dot grids, geobards, other geometric manipulatives, coordinate graphs, two-dimensional geometric figures, rulers, calculator displays, tables, graphs, charts, combined forms, maps, scale drawings, formulas, and other diagrams. Format: Use the formula to find the area of squares, parallelograms, triangle, or polygon that can be decomposed into triangles and other shapes:	 variety of methods including but not limited to the standard algorithms and finding unknown measures. 6.GM.2.2 Develop and use formulas to determine the area of triangles and find unknown measures. 6.GM.2.3 Find the area of right triangles, other triangles, special quadrilaterals, and polygons that can be decomposed into triangles and other shapes. Emphasis: Develop formulas to calculate the area of squares, parallelograms, and triangles. Demonstrate the ability to use formulas to calculate the area of squares, parallelograms, and triangles. Demonstrate the ability to use formulas to calculate the area of squares, parallelograms, and triangles. Demonstrate the ability to use the formulas for the areas of squares, and rectangles. Demonstrate the ability to use the formulas for the areas of squares, parallelograms, and triangles to decompose a polygon and calculate the area of the polygon. Stimulus Attributes: Test items may include illustrations of the following: diagrams of rectangles or squares, dot grids, geobards, other geometric manipulatives, coordinate graphs, two-dimensional geometric figures, rulers, calculator displays, tables, graphs, charts, combined forms, maps, scale drawings, formulas, and other diagrams. Format: Use the formula to find the area of square, parallelogram, triangle, or polygon that can be decomposed into triangles and other shapes: Apply the formulas used to find the area of squares, parallelograms, triangles, or polygons that can be decomposed into triangles, and rectangles:	OAS STANDARD	6.GM.2	
 Provelop formulas to calculate the area of squares, parallelograms, and triangles. Demonstrate the ability to use formulas to calculate the area of squares, parallelograms, and triangles. Demonstrate the ability to decompose a polygon into triangles, squares, and rectangles. Demonstrate the ability to use the formulas for the areas of squares, parallelograms, and triangles to decompose a polygon and calculate the area of the polygon. Stimulus Attributes: Test items may include illustrations of the following: diagrams of rectangles or squares, dot grids, geoboards, other geometric manipulatives, coordinate graphs, two-dimensional geometric figures, rulers, calculator displays, tables, graphs, charts, combined forms, maps, scale drawings, formulas, and other diagrams. Format: Use the formula to find the area of a square, parallelogram, triangle, or polygon that can be decomposed into triangles and other shapes Apply the formulas used to find the area of squares, parallelograms, triangles, or polygons that can be decomposed into triangles and other shapes in a variety of contexts Decompose polygons into triangles, squares, and rectangles Apply combinations of formulas to determine the area of polygons Formulas may or may not be given Content Limits: Limit figures to squares, parallelograms, triangles, and polygons that can be decomposed into triangles, and rectangles 	 Provelop formulas to calculate the area of squares, parallelograms, and triangles. Demonstrate the ability to use formulas to calculate the area of squares, parallelograms, and triangles. Demonstrate the ability to decompose a polygon into triangles, squares, and rectangles. Demonstrate the ability to use the formulas for the areas of squares, parallelograms, and triangles to decompose a polygon and calculate the area of the polygon. Stimulus Attributes: Test items may include illustrations of the following: diagrams of rectangles or squares, dot grids, geoboards, other geometric manipulatives, coordinate graphs, two-dimensional geometric figures, rulers, calculator displays, tables, graphs, charts, combined forms, maps, scale drawings, formulas, and other diagrams. Format: Use the formula to find the area of a square, parallelogram, triangle, or polygon that can be decomposed into triangles and other shapes Apply the formulas used to find the area of squares, parallelograms, triangles, or polygons that can be decomposed into triangles and other shapes in a variety of contexts Decompose polygons into triangles, squares, and rectangles Apply combinations of formulas to determine the area of polygons Formulas may or may not be given Content Limits: Limit figures to squares, parallelograms, triangles, and polygons that can be decomposed into triangles, and rectangles 	0AS OBJECTIVES	6.GM.2.2	 variety of methods including but not limited to the standard algorithms and finding unknown measures. Develop and use formulas to determine the area of triangles and find unknown measures. Find the area of right triangles, other triangles, special quadrilaterals, and polygons
			 Emphasis: Develop formulas to calculate the area of squares, parallelograms, and triangles. Demonstrate the ability to use formulas to calculate the area of squares, parallelograms, and triangles. Demonstrate the ability to decompose a polygon into triangles, squares, and rectangles Demonstrate the ability to use the formulas for the areas of squares, parallelograms, and triangles to decompose a polygon and calculate the area of the polygon. Stimulus Attributes: Test items may include illustrations of the following: diagrams of rectangles or squares, dot grids, geoboards, other geometric manipulatives, coordinate graphs, two-dimensional geometric figures, rulers, calculator displays, tables, graphs, charts, combined forms, maps, scale drawings, formulas, and other diagrams. Format: Use the formula to find the area of a square, parallelogram, triangle, or polygon that can be decomposed into triangles and other shapes Apply the formulas used to find the area of squares, parallelograms, triangles, or polygons that can be decomposed into triangles and other shapes Decompose polygons into triangles, squares, and rectangles Apply combinations of formulas to determine the area of polygons Formulas may or may not be given Content Limits: Limit figures to squares, parallelograms, triangles, and polygons that can be decomposed into triangles, and rectangles 	

OAS STRAND-GEOMETRY & MEASUREMENT (GM): STANDARD 6.GM.2

Primary Process Standards:

- Develop Strategies for Problem Solving
- Develop the Ability to Communicate Mathematically
- Develop Mathematical Reasoning
- Develop a Deep and Flexible Conceptual Understanding
- Develop the Ability to Make Conjectures, Model, and Generalize

Distractor Domain:

- Computational errors
- Common errors
- Use of incorrect formula
- Confusion between area and perimeter
- Incorrect use of rules, properties, or formulas
- Incorrect procedures

ITEM SPECIFICATIONS

22 Mrs. Thompson has some square tiles. If each side measures 5 inches, what is the area of 1 square tile?

- **A** 25 square inches
- **B** 20 square inches
- C 10 square inches
- **D** 5 square inches

Standard: 6.GM.2.1 Develop and use formulas for the area of squares and parallelograms using a variety of methods including but not limited to the standard algorithms and finding unknown measures.

Depth-of-Knowledge: 2

This item is a DOK 2 because it requires the student to know that squares have all sides that measure the same length and then find the area of a square with a given side length.

- A. Correct. The student demonstrated an ability to use a formula to find the area of a square.
- B. The student found the perimeter.
- C. The student computed 5 + 5.
- D. The student computed 5 \times 1.

23 Two architects designed an object in the shape of an equilateral triangle. The height of the object is 13.5 meters, and the side length is 15.6 meters. What is the area, in square meters, of the triangular object?
A 315.9
B 210.6
C 105.3
D 46.8

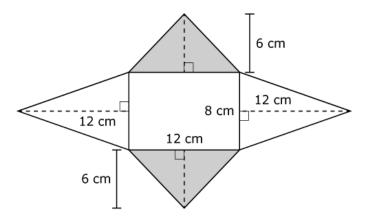
Standard: 6.GM.2.2 Develop and use formulas to determine the area of triangles and find unknown measures.

Depth-of-Knowledge: 2

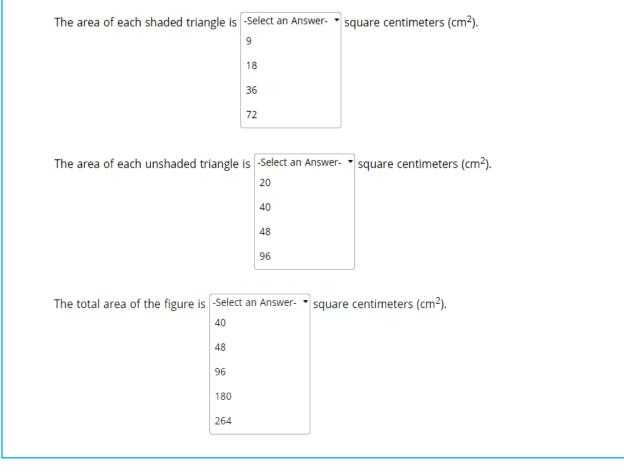
This item is a DOK 2 because it requires the student to understand that the length of an equilateral triangle is the measure of the base and use this to find the area of a triangle.

- A. The student computed $1\frac{1}{2} \times base \times height$.
- B. The student computed base × height.
- C. Correct. The student demonstrated an ability to find the area of a triangle.
- D. The student computed $3 \times base$.

Antoine created the figure shown using four isosceles triangles and one rectangle.



Select the number for each measure to complete the sentences. To select a number, click the menu and then click the desired number. To choose a different number, click the menu and click the new number.



Standard: 6.GM.2.3 Find the area of right triangles, other triangles, special quadrilaterals, and polygons that can be decomposed into triangles and other shapes.

Depth-of-Knowledge: 2

This item is a DOK 2 because it requires the student to find the area of a composite figure.

Grade 6 Mathematics Test and Item Specifications Copyright © 2023 by the Oklahoma State Department of Education

24

Sample Distractor Rationales:

Correct

The area of each shaded triangle is 36 square centimeters (cm²). The area of each unshaded triangle is 48 square centimeters (cm²). The total area of the figure is 264 square centimeters (cm²).

Incorrect

The area of each shaded triangle is 72 square centimeters (cm²). The student used $A = B \times h$ for the area of a triangle.

The area of each unshaded triangle is 96 square centimeters (cm²). The student used $A = B \times h$ for the area of a triangle.

The total area of the figure is 264 square centimeters (cm²). The student used $A = B \times h$ for the area of a triangle and then only found the area of the rectangle and two triangles.

The area of each shaded triangle is 18 square centimeters (cm²).

The student found the area of half of the triangle because the triangle is divided by a dashed line.

The area of each unshaded triangle is 24 square centimeters (cm²).

The student found the area of half of the triangle because the triangle is divided by a dashed line.

The total area of the figure is 80 square centimeters (cm²).

The student found the area of half of the triangles because the triangles are divided by dashed lines.

OAS STRAND-GEOMETRY & MEASUREMENT (GM): STANDARD 6.GM.3

 that can be decomposed into triangles and other shapes. that can be decomposed into triangles and other shapes. 6.GM.3.1 Solve problems using the relationships between the angles (vertical, complement and supplementary) formed by intersecting lines. 6.GM.3.2 Develop and use the fact that the sum of the interior angles of a triangle is 180° to determine missing angle measures in a triangle. Emphasis: Demonstrate a working knowledge of angle types and their measures formed by intersecting lines. Demonstrate the ability to solve problems involving angle types and their measures formed by intersecting lines. Demonstrate a working knowledge of the fact that the sum of the interior angles of triangle is 180°. Demonstrate a working knowledge of the fact that the sum of the interior angles of triangle is 180°. Demonstrate a working knowledge of the fact that the sum of the interior angles of triangle is 180°. Demonstrate a working knowledge of the fact that the sum of the interior angles of triangle is 180°. Demonstrate a working knowledge of the fact that the sum of the interior angles of triangle is 180°. Demonstrate a working knowledge of the fact that the sum of the interior angles of triangle is 180°. Test items may include illustrations of the following: coordinate graphs, two-dimensional geometric figures, protractors, geoboards, other geometric manipulative tables, graphs, charts, maps, data sets, and other diagrams. Format: Identify and compare angles and angle relationships based on their positions in geometric figures, including the assessment of vertical, complementary and supplementary angles. Find the measures of angles based on their positions and relationship			
 Examplasis: Demonstrate a working knowledge of angle types and their measures formed by intersecting lines. Demonstrate the ability to solve problems involving angle types and their measures formed by intersecting lines. Demonstrate a working knowledge of the fact that the sum of the interior angles of triangle is 180°. Demonstrate the ability to determine the missing angle measure in a triangle. Stimulus Attributes: Test items may include illustrations of the following: coordinate graphs, two-dimensional geometric figures, protractors, geoboards, other geometric manipulative tables, graphs, charts, maps, data sets, and other diagrams. Format: Identify and compare angles and angle relationships based on their positions in geometric figures, including the assessment of vertical, complementary and supplementary angles Find the measures of angles based on their positions and relationships in geometric figures. Determine missing angle measures in a triangle Identify angle measures 	OAS STANDARD	6.GM.3	Find the area of right triangles, other triangles, special quadrilaterals, and polygons that can be decomposed into triangles and other shapes.
 Demonstrate a working knowledge of angle types and their measures formed by intersecting lines. Demonstrate the ability to solve problems involving angle types and their measures formed by intersecting lines. Demonstrate a working knowledge of the fact that the sum of the interior angles of triangle is 180°. Demonstrate the ability to determine the missing angle measure in a triangle. Stimulus Attributes: Test items may include illustrations of the following: coordinate graphs, two-dimensional geometric figures, protractors, geoboards, other geometric manipulative tables, graphs, charts, maps, data sets, and other diagrams. Format: Identify and compare angles and angle relationships based on their positions in geometric figures, including the assessment of vertical, complementary and supplementary angles Find the measures of angles based on their positions and relationships in geometric figures. Determine missing angle measures in a triangle Identify angle measures 	0AS OBJECTIVES		Develop and use the fact that the sum of the interior angles of a triangle is 180° to
• Limit angle measurements given in diagrams to whole numbers up to 180°	ITEM SPECIFICATIONS	 Emphasis: Demonstrate a working knowledge of angle types and their measures formed by intersecting lines. Demonstrate the ability to solve problems involving angle types and their measures formed by intersecting lines. Demonstrate a working knowledge of the fact that the sum of the interior angles of a triangle is 180°. Demonstrate the ability to determine the missing angle measure in a triangle. Stimulus Attributes: Test items may include illustrations of the following: coordinate graphs, two-dimensional geometric figures, protractors, geoboards, other geometric manipulatives, tables, graphs, charts, maps, data sets, and other diagrams. Format: Identify and compare angles and angle relationships based on their positions in geometric figures, including the assessment of vertical, complementary and supplementary angles Find the measures of angles based on their positions and relationships in geometric figures. Determine missing angle measures in a triangle Identify angle measures 	

OAS STRAND-GEOMETRY & MEASUREMENT (GM): STANDARD 6.GM.3

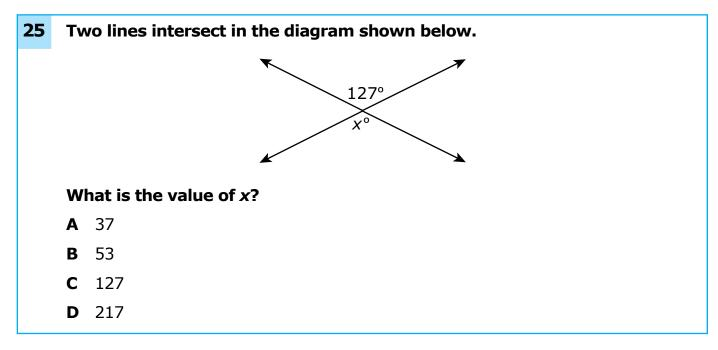
Primary Process Standards:

- Develop Strategies for Problem Solving
- Develop Mathematical Reasoning
- Develop the Ability to Make Conjectures, Model, and Generalize

Distractor Domain:

ITEM SPECIFICATIONS

- Common errors
- Incorrect procedures
- Computational errors
- Incorrect use of rules or properties
- Angle relationship and parallel line misconceptions
- Misconceptions of vertical, complementary, and supplementary angle assumptions



Standard: 6.GM.3.1 Solve problems using the relationships between the angles (vertical, complementary, and supplementary) formed by intersecting lines.

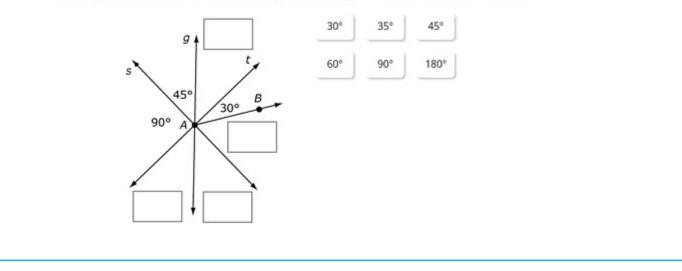
Depth-of-Knowledge: 1

This item is a DOK 1 because it requires the student to recall the definition of vertical angles.

- A. The student computed 180-127 = 53 and then 90-53 = 37.
- B. The student thought the two angles were supplementary.
- C. Correct. The student demonstrated an ability to use the relationships between angles formed by intersecting lines to identify an angle measure.
- D. The student thought the difference of the two angles must be 90.

Lines s, g, t, and ray AB intersect at point A.

Drag and drop angle measures to show the measures of all the angles. To place an angle measure in the figure, click and hold the angle measure, and then drag it to the desired space. To change an angle measure, click and hold it, and then drag it back to the desired space. You may use each angle once, more than once, or not at all.



Standard: 6.GM.3.1 Solve problems using the relationships between the angles (vertical, complementary, and supplementary) formed by intersecting lines.

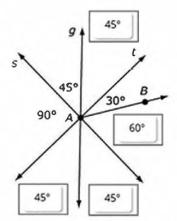
Depth-of-Knowledge: 2

This item is a DOK 2 because it requires the student to use knowledge about the relationships between the angles formed by intersecting lines and use this to identify the angle measures.

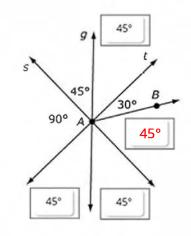
Sample Distractor Rationales:

Correct

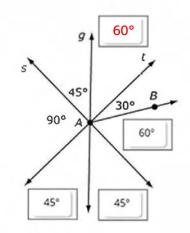
26



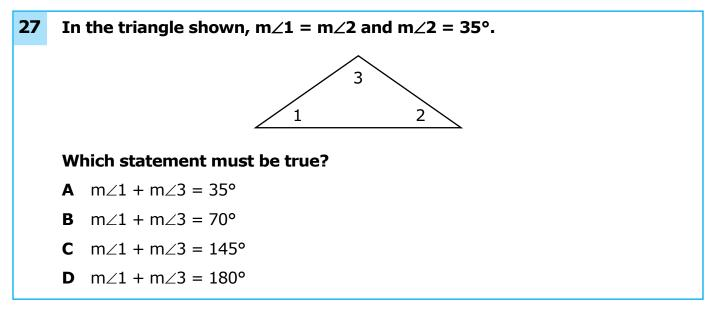
Incorrect



The student thought all missing angle measurements appeared congruent.



The student thought the incorrect angle was complementary to the 30-degree angle.



Standard: 6.GM.3.2 Develop and use the fact that the sum of the interior angles of a triangle is 180° to determine missing angle measures in a triangle.

Depth-of-Knowledge: 2

This item is a DOK 2 because it requires the student to use the knowledge that the sum of the interior angles of a triangle is 180° and use this to solve for unknown angle measures in a triangle.

- A. The student chose because 35 degrees is part of the givens.
- B. The student confused angle 2 and angle 3.
- C. Correct. The student demonstrated an ability to use the fact that the sum of the interior angles of a triangle is 180° to determine the missing angle measures in a triangle.
- D. The student thought that the sum of two angles of a triangle equals 180°.

OAS STRAND-GEOMETRY & MEASUREMENT (GM): STANDARD 6.GM.4

OAS STANDARD	6.GM.4	Choose appropriate units of measurement and use ratios to convert within measurement systems to model and solve real-world and mathematical problems.
0AS OBJECTIVES	6.GM.4.1 6.GM.4.2	Estimate weights and capacities using benchmarks in customary and metric measurement systems with appropriate units. Solve problems that require the conversion of lengths within the same measurement systems using appropriate units.
ITEM SPECIFICATIONS	 Emphasis: Apply knowledge of customary and metric units to estimate measurements. Apply concept of benchmarking to estimate weight and capacity of common objects. Apply knowledge of measurement concepts to determine appropriate units for species situations. Demonstrate the ability to convert and compute lengths in the same measurement system to solve real-world length problems. Stimulus Attributes: Test items may include tables, graphs, charts, pictures, maps, data sets, diagrams, two- and three-dimensional figures, other geometric manipulatives, rulers, protracted 	

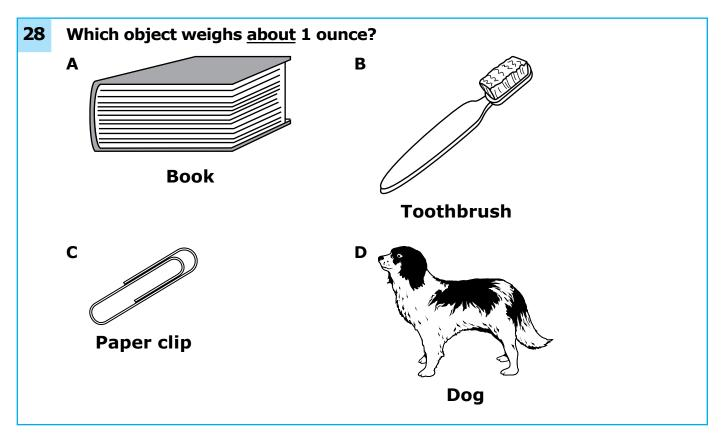
OAS STRAND-GEOMETRY & MEASUREMENT (GM): STANDARD 6.GM.4

Primary Process Standards:

- Develop Strategies for Problem Solving
- Develop the Ability to Communicate Mathematically
- Develop Mathematical Reasoning
- Develop a Deep and Flexible Conceptual Understanding
- Develop the Ability to Make Conjectures, Model, and Generalize

Distractor Domain:

- Insufficient development of concepts of inch, foot, yard, ounces, and pounds
- Misunderstanding the concept of benchmarking
- Insufficient development of concepts of millimeter, centimeter, meter, grams, and kilograms
- Identify inappropriate unit of measure
- Select inappropriate measurement instrument
- Inappropriate procedure or incorrect value in conversion
- Computational errors
- Common errors
- Incorrect procedures
- Incorrect use of rules or properties
- Use of incorrect equivalencies
- Errors in converting units



Standard: 6.GM.4.1 Estimate weights and capacities using benchmarks in customary and metric measurement systems with appropriate units.

Depth-of-Knowledge: 2

This item is a DOK 2 because it requires the student to estimate weights.

- A. The student did not understand how much 1 ounce is.
- B. Correct. The student demonstrated an ability to estimate weight in ounces.
- C. The student chose an object that weighs the least.
- D. The student did not understand how much 1 ounce is.

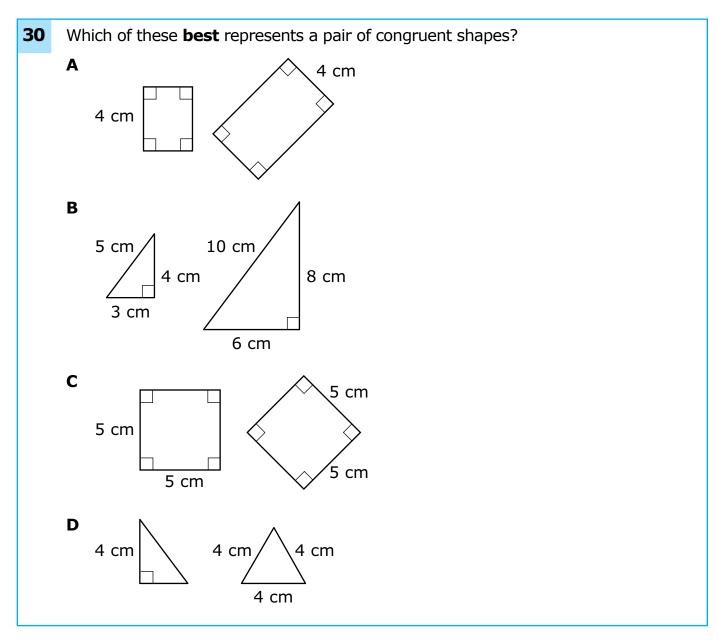
29		A centimeter is equal to 10 millimeters. If a cell phone is 5 centimeters wide, what is the width of the cell phone in millimeters?	
	Α	2	
	В	10	
	С	20	
	D	50	

Standard: 6.GM.4.2 Solve problems that require the conversion of lengths within the same measurement systems using appropriate units.

Depth-of-Knowledge: 2

This item is a DOK 2 because it requires the student to convert between centimeters and millimeters.

- A. The student computed 10 \div 5.
- B. The student thought millimeters and centimeters are the same size or chose the conversion factor.
- C. The student computed 10×2 .
- D. Correct. The student demonstrated an ability to solve a real-world problem that requires the conversion from centimeters to millimeters.



Standard: 6.GM.4.2 Solve problems that require the conversion of lengths within the same measurement systems using appropriate units.

Depth-of-Knowledge: 1

This item is a DOK 1 because it requires the student to recognize congruent shapes.

- A. The student thought as long as one side had the same measure this meant the shapes were congruent.
- B. The student confused congruent and similar figures.
- C. Correct. The student demonstrated an ability to identify congruent shapes after transformations.
- D. The student thought as long as one side had the same measure this meant the shapes were congruent.

OAS STRAND-DATA & PROBABILITY (D): STANDARD 6.D.1

OAS STANDARD	6.D.1 Interpret and analyze data.	
VES	6.D.1.1	Interpret the mean, median, and mode for a set of data.
0AS OBJECTIVES	6.D.1.2	Explain and justify which measure of center (mean, median, or mode) would provide the most descriptive information for a given set of data.
	Emphasis:	
		monstrate an understanding how the mean, median, and mode can be used to cribe a set of data.
		stify which measure of center is most descriptive for a set of data.
NS	Stimulus At	
CATIO	free	It items may include lists, tables, graphs, charts, data sets, bar graphs, pictographs, quency charts, line plots, scatter plots, stem-and-leaf plots, box and whisker plots, any of the following terms: mean, median, and mode.
CIFI	Format:	
ITEM SPECIFICATIONS	• Iter • Ana	npare how representations of data support inferences and predictions ms may include comparisons between mean, median, and mode alyze the appropriate use of the mean in comparison with other measures of central dency
=	Content Lin	nits:
	• Lin	nit to descriptor of mean, mode, and median nit data sets to 20 pieces of data
		nit data sets to numerical data nit real-world and mathematical contexts to age appropriate situations
	Primary Pro	icess Standards:
	• Dev	velop Strategies for Problem Solving
NS		velop the Ability to Communicate Mathematically velop Mathematical Reasoning
TIO	• Dev	velop a Deep and Flexible Conceptual Understanding
ITEM SPECIFICATIONS	• Dev Distractor I	velop the Ability to Make Conjectures, Model, and Generalize
CIF		sreported data
SPE		scalculation
ž		supportable conclusions orrect choice of measure
Ē		orrect procedures
	• Mis	e of incorrect measure sunderstanding of concepts
	• Coi	nmon errors

31	The list shows the number of dollars Pablo saved each week.	
		4, 7, 6, 2, 10, 4
		hat is the difference between the mean and the median of these nounts?
	Α	\$0.50
	В	\$1.00
	С	\$1.50
	D	\$3.00

Standard: 6.D.1.1 Interpret the mean, median, and mode for a set of data.

Depth-of-Knowledge: 2

This item is a DOK 2 because it requires the student to determine the mean and median of a data set and then find the difference between the two measures of center.

- A. Correct. The student demonstrated an ability to calculate the mean and median for a set of real-world data.
- B. The student found the difference between the median and the mode.
- C. The student found the difference between the mean and the mode.
- D. The student found the difference between the range and the median.

Flower	Height (inches)
A	2
В	2
С	2
D	3
E	3
F	4
G	6
Н	6
I	18

Flower Heights

Which statement explains the measure of central tendency that will provide the **most** descriptive information about the flower heights?

- **A** The mean is the best measure of central tendency for this data set because it represents the average height.
- **B** The median is the best measure of central tendency for this data set because there is one value that is much greater than the other values.
- **C** The mode is the best measure of central tendency for this data set because it is the most frequently occurring height.
- **D** The mean, median, and mode are all equally descriptive for this data set.

Standard: 6.D.1.2 Explain and justify which measure of center (mean, median, or mode) would provide the most descriptive information for a given set of data.

Depth-of-Knowledge: 3

This item is a DOK 3 because it requires the student to use reasoning to determine the best measure of central tendency for a set of data.

- A. The student thought the mean is always the most descriptive measure of central tendency.
- B. Correct. The student demonstrated an ability to identify and justify the best measure of central tendency for a data set.
- C. The student chose because there were three 2s.
- D. The student thought all measures are equally descriptive.

OAS STRAND	—DATA & PF	ROBABILITY	(D): STANDARD	6.D.2
------------	------------	------------	---------------	-------

OAS STANDARD	6.D.2	Use probability to model and solve mathematical problems; represent probabilities using fractions and decimals.
0AS OBJECTIVES	6.D.2.1 6.D.2.2 6.D.2.3	Represent possible outcomes using a probability continuum from impossible to certain. Determine the sample space for a given experiment and determine which members of the sample space are related to certain events. Sample space may be determined by the use of tree diagrams, tables, or pictorial representations. Demonstrate simple experiments in which the probabilities are known and compare the resulting relative frequencies with the known probabilities, recognizing that there may be differences between the two results.
ITEM SPECIFICATIONS		

OAS STRAND-DATA & PROBABILITY (D): STANDARD 6.D.2

Primary Process Standards:

- Develop Strategies for Problem Solving
- Develop the Ability to Communicate Mathematically
- Develop Mathematical Reasoning
- Develop a Deep and Flexible Conceptual Understanding
- Develop the Ability to Make Conjectures, Model, and Generalize

Distractor Domain:

- Misunderstanding of likelihood of event
- Computational errors
- Common errors
- Incorrect procedures
- Incorrect use of rules or properties
- Use of incorrect equivalencies

A bag contains 12 yellow tiles and 12 blue tiles. A student will choose one tile from the bag without looking. Which word(s) describe the probability of choosing a blue tile from the bag?

- A likely
- B certain
- **C** impossible
- **D** equally likely

Standard: 6.D.2.1 Represent possible outcomes using a probability continuum from impossible to certain.

Depth-of-Knowledge: 2

This item is a DOK 2 because it requires the student to understand the probability experiment described and then represent the probability of a particular outcome using words from impossible to certain.

- A. The student confused likely and equally likely.
- B. The student did not know what certain meant.
- C. The student did not know what impossible meant.
- D. Correct. The student demonstrated an ability to represent the outcome of an event using a probability continuum from impossible to certain.

34 These colored candies are in a bag.

Candy in Bag		
Color	Number	
blue	5	
green	8	
red	6	
yellow	1	

Sarah chooses one candy from the bag without looking. Which statement is true?

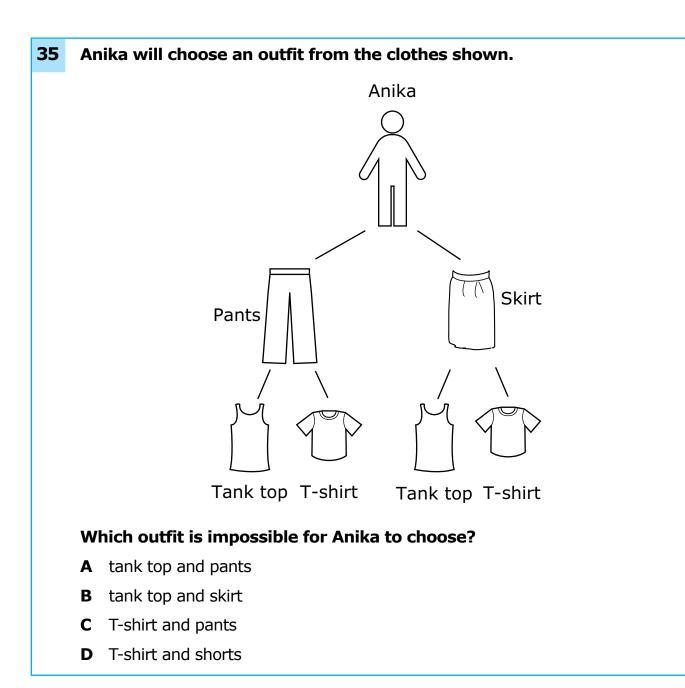
- **A** It is certain that Sarah will pick a green candy.
- **B** It is impossible for Sarah to pick a purple candy.
- **C** Sarah is equally likely to pick a blue candy or a red candy.
- **D** Sarah is less likely to pick a red candy than a yellow candy.

Standard: 6.D.2.1 Represent possible outcomes using a probability continuum from impossible to certain.

Depth-of-Knowledge: 2

This item is a DOK 2 because it requires the student to understand the probability experiment described and then determine which statement is true about the possible outcomes.

- A. The student confused certain and impossible.
- B. Correct. The student demonstrated an ability to represent the possible outcomes using a probability continuum from impossible to certain.
- C. The student saw that blue and red are very close and thought that was close enough to equal.
- D. The student reversed the relationship.

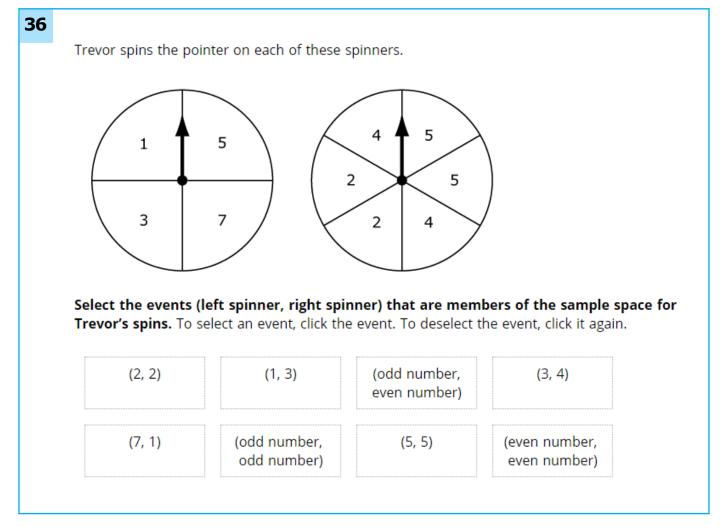


Standard: 6.D.2.1 Represent possible outcomes using a probability continuum from impossible to certain.

Depth-of-Knowledge: 3

This item is a DOK 3 because it requires the student to understand the information presented in a tree diagram and then use reasoning to determine which outcome is impossible.

- A. The student did not see that this was a possible outcome or misunderstood "impossible."
- B. The student did not see that this was a possible outcome or misunderstood "impossible."
- C. The student did not see that this was a possible outcome or misunderstood "impossible."
- D. Correct. The student demonstrated an ability to represent an outcome from a probability situation as impossible.



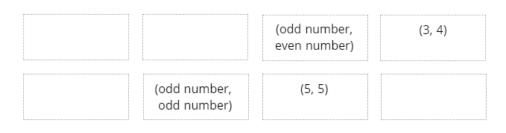
Standard: 6.D.2.2 Determine the sample space for a given experiment and determine which members of the sample space are related to certain events. Sample space may be determined by the use of tree diagrams, tables or pictorial representations.

Depth-of-Knowledge: 2

This item is a DOK 2 because it requires the student to understand the probability experiment described and then differentiate between possible and impossible outcomes.

Sample Distractor Rationales:

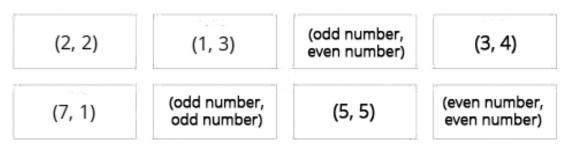
Correct



Incorrect

(2, 2)	(1, 3)		
(7, 1)	(odd number, odd number)	(5, 5)	(even number, even number)

The student chose all events that are possible with two spins on the same spinner.



The student chose all events that are possible with two individual spins of either spinner.

Cluster Items

The following sample items are part of a cluster. The cluster is presented first and then the two items that follow require use of the cluster. The two items are from different standards.

Use this information to answer the following questions.

Three expressions are shown.		
Expression 1	-6 + 4	
Expression 2	1.5(9 - 7)	
Expression 3	4.6 ÷ 2	

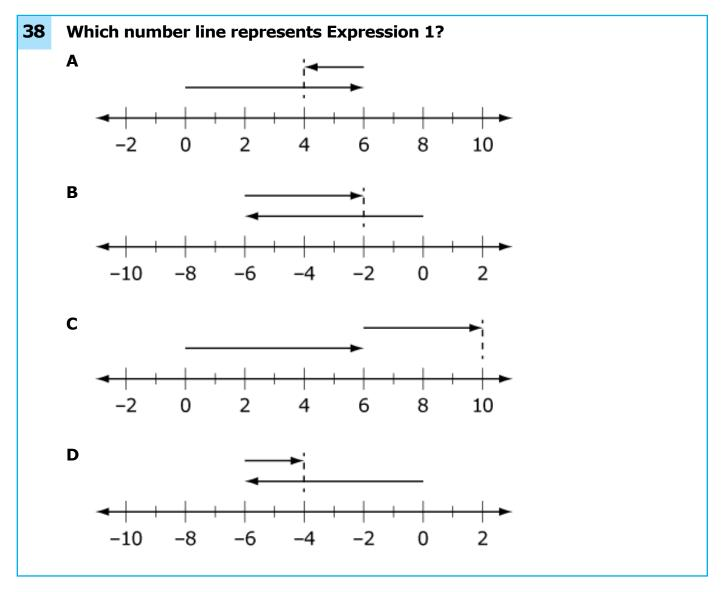
37	What is the sum of Expression 2 and Expression 3?	
	Α	3.8
	В	5.3
	С	7.3
	D	17.3

Standard: 6.A.2.1 Generate equivalent expressions and evaluate expressions involving positive rational numbers by applying the commutative, associative, and distributive properties and order of operations to model and solve mathematical problems.

Depth-of-Knowledge: 2

This item is a DOK 2 because it requires the student to use the order of operations and mathematical properties to find the sum of multi-step expressions.

- A. The student computed 1.5 + 2.3, ignoring the (9 7).
- B. Correct. The student demonstrated an ability to evaluate an expression applying the order of operations.
- C. The student made a calculation error.
- D. The student made a calculation error.



Standard: 6.N.2.2 Illustrate addition and subtraction of integers using a variety of representations.

Depth-of-Knowledge: 2

This item is a DOK 2 because it requires the student to understand the addition of integers and then illustrate this addition using a number line model.

- A. The student confused -6 + 4 and 6 2.
- B. Correct. The student demonstrated an ability to illustrate an addition expression on the number line.
- C. The student confused -6 + 4 and 6 + 4.
- D. The student confused -6 + 4 and -6 + 2.

