<u>classroom.shellyfryer.com</u> <u>/workshops/scratchjr</u>





By Shelly Fryer <u>@sfryer</u> <u>www.shellyfryer.com</u>



29 November 2017

In September 2016 and September 2017, I taught Saturday Scratch Jr. Workshops for Kids through The Div @thedivorg





@sfryer

Passionate about helping kids love learning. Wife of @wfryer #OklaEd 3rd grade teacher @casadyschoolokc @pbslrnmedia Innovator @Seesaw Ambassador @iPadMediaCamp

Oklahoma City, Oklahoma

Shellyfryer.com/about

Joined April 2008

classroom.shellyfryer.com/workshops/scratchjr

3rd Grade Teacher

In September to November 2017, I taught an 8 week after-school class for 2nd - 4th graders on coding with PBS Scratch Jr.



Outline for Today: SCRATCHSP

1. Why do this? 2. Listen to the Students (explaining what they built with code and learned) 3. How: Suggestions for skill **building and projects**

Access these slides and all referenced resources!

classroom.shellyfryer.com/workshops/scratchjr







What are Scratch Jr. and PBS Scratch Jr.?

ScratchJr Coding for young children

Coding is the new literacy! With ScratchJr, young children (ages 5–7) can program their own interactive stories and games. In the process, they learn to solve problems, design projects, and express themselves creatively on the computer.











What are Scratch Jr. and PBS Scratch Jr.?







PBS KIDS ScratchJr - Learning Resources

With PBS KIDS ScratchJr, kids can create their own interactive stories and games featuring their favorite PBS KIDS characters. The storytelling possibilities are endless with this creative coding app for children ages 5-8. Below you can find resources and activities designed for educators to support the use of the app in both formal and informal learning settings.





pbskids.org/learn/scratchjr/

Why I love teaching students coding with Scratch Jr...

- » Student engagement
- » Self-directed creation (not "mad lib coding")
- » More complexity
- » Introduces vocabulary
- » Explain what you've created



Why I love teaching students coding with Scratch Jr...

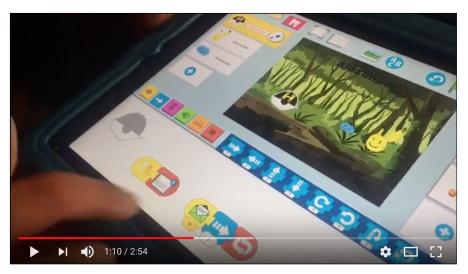
- Starting with zero coding experience: Laying the foundation with basic building blocks
- » Students are the CREATORS!





🕨 YouTube

Search



Alexander's Pokemon game <u>WWW.youtube.com/watch?v=78e-KG_IDRA</u>

No views

● 0 ● 0 → SHARE =+ ...











Did you notice?

🔼 YouTube

Search



Alexander's Pokemon game

No views ↓ 0 ♣ SHARE =+ ...



SUBSCRIBED 1

- Skill and ease navigating within the app (resetting code, using vocabulary)
- Originality and Creativity
- Connections to his own interests, passions, and experiences
- Ability to explain his code and how he copies code







Mitchel Resnick @mres

Professor of Learning Research at MIT Media Lab, author of Lifelong Kindergarten, and head of the Scratch Team (scratch.mit.edu)

O Cambridge, MA

P media.mit.edu/~mres

Fight Gering' h/t Mitch Resnik @mres

safeYouTube.net/w/Wypc

YouTube

Search



16

1

0

Planning Stages of Allison's Adventure

www.youtube.com/watch?v=ECkrAfnMP7c

A SHARE =+ ····

No views

Shelly Fryer Published on Nov 27, 2017

SUBSCRIBE 1





Did you notice? •

YouTube

Search



Planning Stages of Allison's Adventure

No views

1 ¶ 0 → SHARE =+ ..



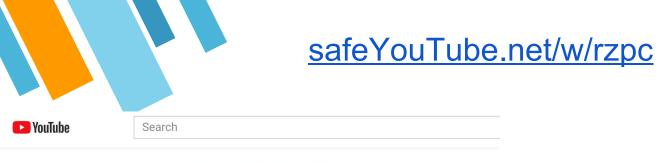
SUBSCRIBE

Builds "coding a conversation" skills

- Sending and receiving messages
- Great language arts activity: Learning about beginning, middle & end of a story



"Integrating coding across the curriculum"





Allison's Adventure

No views



<u>U</u> ● 0 ● 0 → SHARE =+ ...



SUBSCRIBE 1







Did you notice? • Movement, multiple

🕨 YouTube

Search



Allison's Adventure



Movement, multiple backgrounds, conversation

- Story has beginning, middle and an end
- How she went beyond the basic lesson
 "Hard fun"



Asking students to "read their code" and explain their thinking is essential!





How: Skill Building & Projects

Scratch: Imagine, Program, Share



Scratch Camp

 April 2016
 July 2012
 June 2012
 March 2013
 May 2016
 May 2017
 Scratch Resources
 September 2016

September 2017
Sitemap

Div Jr

Learn more about The Div!

Our Scratch Camp is

Scratch Camp >

September 2017

These are resources for the <u>September 16, 2017 PBS Scratch Jr Code Camp</u> in Edmond, Oklahoma, sponsored by <u>The Div Jr (@thedivorg</u>) and led by <u>Shelly Fryer (@sfryer</u>).

Table of Contents:

Contents

- 1 Introduction to PBS Scratch Jr.
- 2 Activity 1: Simple Animation
- 3 Activity 2: Moving Game
- 4 Activity 3: Story Project
- 5 Activity 4: Maze Game
- 6 More Scratch Jr. Resources

Search this site

MORE APPS 🥸 i

Check out "How To" on the startup screen









The **"Blocks Guide**" explains different types of blocks

TRIGGERING BLOCKS

Start on Green Flag



Starts the script when the Green Flag is tapped.

Start on Touch



Starts the script when the character is touched by another character.

Send Message



About PBS KIDS

ScratchJr

Sends a message of the specified color.

Interface Guide

Start on Tap



Starts the script when you tap on the character.

Start on Message



Starts the script whenever a message of the specified color is sent.





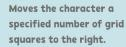


MOTION BLOCKS



Move Right





Move Up



Moves the character a specified number of grid squares up.

Turn Right



Rotates the character clockwise a specified amount.

Нор



Moves the character up a

Move Left



Moves the character a specified number of grid squares to the left.

Move Down



Moves the character a specified number of grid squares down.

Turn Left



Rotates the character counterclockwise a specified amount. Turn 12 for a full rotation.

Go Home





Blocks Guide



Motion

Blocks

Turn 12 for a full rotation.



Interface Guide

Paint Editor Guide



Looks

Blocks



LOOKS BLOCKS

Say



Shows a specified message in a speech bubble above the character.

Decreases the character's size.

Shrink



Hide



Fades out the character until it is invisible.

Grow



Increases the character's size.

Reset Size



Returns the character to its default size.

Show



Fades in the character until it is fully visible.



About PBS KIDS ScratchJr



Interface Guide



Blocks Guide







1 %

Fades out the character until it is invisible.

Show

X

Fades in the character until it is fully visible.

Sound Blocks

Plays a "Pop" Sound Plays a sound recorded by the user.	Рор			Play Recorded Sound	
		Plays a "Pop" Sour	nd		



CONTROL BLOCKS

SCRATCHOD

Wait



Pauses the script for a specified amount of time (in tenths of seconds).

Set Speed



Changes the rate at which certain blocks are run.

Stop



Stops all the characters' scripts.

Repeat



Runs the blocks inside a specified number of times.





Interface Guide



Blocks Guide







End Blocks

END BLOCKS

End



Indicates the end of the script (but does not affect the script in any way).

Go to Page



Changes to the specified page of the project.









Repeat Forever

REPEAL



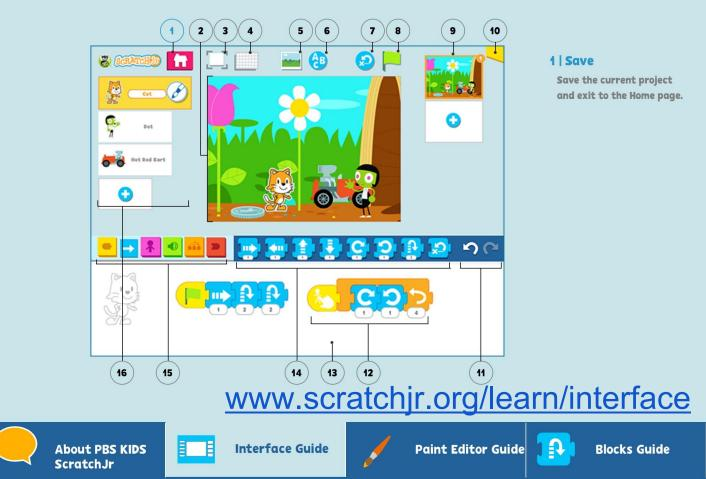
Runs the script over and over.







Build vocabulary: characters, stage, green flag, pages, blocks, etc.









Quick Intro to PBS KIDS ScratchJr



Tap the "light bulb" for **Story Starters**

Story Starters



Under the Sea



Polar Bear Quest



Showtime!



Cheetah Race



Tag!





Becky's Dilemma



Creature Rescue



Nature Adventure



Recommended Skill Progression and Project Sequence









Introduction to PBS Scratch Jr.



An introduction video for the "regular" Scratch Jr app is also available.

sites.google.com/site/divjrscratch/home/september-2017







Activity 1: Simple Animation

Race Game Animation



Learn to create an animated math flashcard in Scratch Jr.

sites.google.com/site/divjrscratch/home/september-2017






Activity 2: Moving Game

Download <u>a finished example of this "Moving Game" to your tablet</u> and open it in the PBS Scratch Jr. app. Then show it to students FIRST before showing the videos.



sites.google.com/site/divjrscratch/home/september-2017



Activity 3: Story Project



Additional Video Tutorials are:

- 1. Coding: Creating a Conversation (Scratch Jr)
- 2. Building a Dialog in Scratch Jr

Conversation Project: Make Your Characters Talk! (PDF)

sites.google.com/site/divirscratch/home/september-2017

Provide time for students to explore and create in the Scratch Jr. "Paint Editor"

9 2 3 5 6 Cat とう Δ 0 0 13 12 10 11

www.scratchjr.org/learn/paint



Activity 4: Maze Game





<u>safeYouTube.net/w/s0pc</u>







PBS ScratchJr Passion Project (4th grade) www.youtube.com/watch?v=uXAA9AZtcK0

154 views

💼 1 👎 0 → SHARE =+ ...

Mrsfryer Published on Jun 25, 2016

Search

SUBSCRIBED 37

Did you notice?



PBS ScratchJr Passion Project (4th grade)

YouTube

154 views ↓ 1 ♥ 0 → SHARE Mrsfryer Published on Jun 25, 2016 SUBSCRIBED How he read his code like reading a paragraph How proud he was of the complexity of his code • This project took time! His coding skills translate to other apps

Lots of Additional Resources!



Activities

Each of these activities gives you a quick way to learn how to do new things with ScratchJr. They are listed here in order of simplest to hardest, but feel free to play around in any order you'd like!



Introduction

Watch this video for a brief introduction to ScratchJr's interface... <u>See more</u>

1 Drive Across the City



2 Run a Race



www.scratchjr.org/teach/activities

Lots of Additional Resources!

ACTIVITIES

Tree Problem Help rescue PEG + CAT from a tree

Creature Powers Animate animal traits with the WILD KRATTS

Something Odd Solve odd problems with coding and creativity

Space Exploration Create an adventure with READY JET GO!

How Plants Grow Grow a digital garden with NATURE CAT

Becky's Choice Explore cause and effect with WORDGIRL

Story Mash-up

Create a mash-up with PBS KIDS characters

pbskids.org/learn/scratchjr/





You can do this! Your students will help & will LOVE coding with



<u>classroom.shellyfryer.com</u> <u>/workshops/scratchjr</u>





By Shelly Fryer <u>@sfryer</u> <u>www.shellyfryer.com</u>



29 November 2017